



Fiscal Year 2022/2023 Budget

This page intentionally left blank.



# Acknowledgements

# **Board of Directors**







Monica Wilson Chair (Antioch Councilmember)

Juan Banales Councilmember)

Federal Glover Vice Chair (Pittsburg Secretary (Contra Costa County Supervisor)

# District Executive Management

Vince De Lange	General Manager
Brian Thomas A	cting Business Services Director/District Engineer
Thanh Vo	Acting Engineering Services Director
Dean Eckerson	Resource Recovery Services Director
Cecelia Nichols-Fritzler	Office Manager/Secretary to the Board

# This page intentionally left blank.





### GOVERNMENT FINANCE OFFICERS ASSOCIATION

# Distinguished Budget Presentation Award

PRESENTED TO

Delta Diablo California

For the Fiscal Year Beginning

July 01, 2021

Executive Director

Christophu P. Morrill

# This page intentionally left blank.



# DELTA DIABLO BUDGET JULY 1, 2022 – JUNE 30, 2023

# **Table of Contents**

Acknowledgements	3
District Executive Management	3
GFOA Distinguished Budget Presentation Award	5
Message from the General Manager	9
Annual Budget Resolution	15
SECTION 1: INTRODUCTION AND OVERVIEW	17
Budget Comparison Summary	18
District Overview	20
Strategic Planning Goals and Objectives	24
Budget Overview	26
SECTION 2. FINANCIAL STRUCTURE, POLICIES, AND PROCESSES	31
Organization	31
Fund Descriptions and Fund Structure	36
Basis of Accounting and Budgeting	37
Budget Process	37
FY22/23 Budget Development Calendar	38
Budgetary Levels of Control	38
Financial Planning Policies	40
SECTION 3. FINANCIAL SUMMARIES	43
Consolidated Financial Schedule	43
Fund Equity	45
SECTION 4. CAPITAL AND DEBT	47
Capital	47
Debt	69
Current Debt Obligations	69
Current Year Debt Transactions and Balances	71
Outstanding Debt by Type	71
Debt Service Coverage Ratio	73
SECTION 5. DEPARTMENT INFORMATION	74

# Return to Table of Contents

Administra	tion Department	74
Business	Services Department	76
Engineerir	ng Services Department	78
Resource	Recovery Services Department	80
APPENDI	X A – GLOSSARY & FINANCIAL POLICIES	82
GLOSSAF	RY	116
LIST OF A	CRONYMS	127
List of Fig	jures	
Figure 1	Map of Delta Diablo Service Area	20
Figure 2	FY20/21 – FY22/23 Sources of Funds/Revenues	26
Figure 3	Delta Diablo Organization Chart	33
Figure 4	Delta Diablo Funds	36
Figure 5	Historical Fiscal Year Debt Service Summary by Loan	72
List of Ta	bles	
Table 1	Budget Comparison Summary	18
Table 2	Budgeted Positions by Fiscal Year	34
Table 3	FY22/23 Consolidated Financial Schedule	43
Table 4	Fund Equity Summary	45
Table 5	FY22/23-FY26/27 CIP Totals by District Fund	49
Table 6	FY22/23-FY26/27 CIP Summary	51
Table 7	Long-Term Obligation Changes and Balances as of June 30, 2022	71
Table 8	Outstanding Debt by Type	71
Table 9	All Principal, Interest, and Annual Debt Service	72
Table 10	Net Revenue and Debt Service Coverage Ratio	73
Table 11	Administration Department Budget	75
Table 12	Business Services Department Budget	77
Table 13	Engineering Services Department Budget	79
Table 14	Resource Recovery Services Department Budget	81

# Message from the General Manager



# **DELTA DIABLO FISCAL YEAR 2022/2023 BUDGET Message from the General Manager**

### **Dear Honorable Members of the Board of Directors:**

It is my pleasure to present the Delta Diablo (District) Fiscal Year 2022/2023 (FY22/23) Budget, which reflects planned operating (\$31.7 million) and capital expenditures (\$12.1 million) necessary for the District to continue meeting its core mission of protecting public health and the environment in the year ahead. Under the Board's progressive leadership, the District continues to drive organizational excellence by ensuring a strategic approach to addressing near- and longterm challenges and embracing innovative approaches. This approach is critical to navigating competing resource needs and delivering our essential services to the local communities we serve in an effective, reliable, and financially sustainable manner.

Throughout the COVID-19 pandemic, the District's highly-skilled and dedicated staff have continued providing "essential services" in a professional and adaptable manner. In FY22/23, the District will continue to monitor specific COVID-19 impacts on residential, commercial, and industrial customers to better understand associated effects on future District revenues and inform financial decisions. After carefully considering the challenges associated with increasing rates, the District is proposing Sewer Service Charge (SSC) increases of \$19.33/year (4.5%, \$448.75 total) for Antioch/Pittsburg residents and \$26.52/year (4.5%, \$615.77 total) for Bay Point residents in FY22/23 to ensure sufficient revenue collection that reflects cost-of-service, while meeting capital investment and operational needs. The SSC adjustments for residential and non-residential customers are expected to generate an additional \$1.2 million in annual revenue.

# Reinforcing Sustained Organizational Excellence

The District continued to be recognized as a "Utility of the Future" by the National Association of Clean Water Agencies, the Water Environment Federation, the Water Research Foundation, and the WateReuse Association in FY21/22 for its outstanding industry leadership and

progressive commitment to innovation, resource recovery, and "cutting-edge" practices. This prestigious award, which was presented to only 39 other agencies across the country in FY21/22, highlights our broad regulatory compliance, water recycling, energy management, biosolids reuse, household hazardous waste collection, community engagement, and industry leadership achievements.









Chair (Antioch

Monica Wilson Juan Banales Councilmember)

Federal Glover Vice Chair (Pittsburg Secretary (Contra Costa County Supervisor)

Key organizational highlights in FY21/22 include:

- District Strategic Plan: In August 2021, the District completed an update to its Strategic Plan following extensive engagement with employees, which resulted in new Mission, Vision, and Behavioral Value statements, as well as detailed Goals, Strategies, and Objectives to guide District decision making and focus areas over the next few years. In addition, the District identified and made excellent progress toward completing ten Strategic Initiatives to effectively support Strategic Plan implementation in FY21/22.
- Regulatory Compliance: In response to two National Pollution Discharge Elimination System (NPDES) permit exceedances that occurred at the District's Wastewater Treatment Plant (WWTP) in July and August 2021, the District conducted effective follow-up investigations regarding potential causative factors to prevent recurrences. The District received the 2020 NACWA Silver Peak Performance Award for excellence in regulatory compliance and continues to build on its exemplary record.
- <u>Infrastructure Investment</u>: The District implemented critical investments in infrastructure rehabilitation and renewal projects in its wastewater collection, conveyance, and treatment systems, while continuing to treat an average flow of 13.6 million gallons per day (MGD) and 7.6 MGD, respectively. As part of the Resource Recovery Facility Master Plan (RRFMP) and associated WWTP infrastructure condition assessment activities, the District identified the need to implement a significant large-scale upgrade and expansion of its



secondary treatment process—the \$60.0 million Secondary Process Improvements Project, which has been included for implementation in Years 2-4 (FY23/24-FY25/26) of the new 5-year Capital Improvement Program (CIP) (FY22/23-FY26/27), which totals \$135.9 million.

This represents an increase of \$8.9 million from the previous 5-year CIP, and includes \$3.0 million in new projects and a 78% cash funding assumption with the remainder funded by an anticipated future debt issuance.

- Asset Management Program (AMP) Development: The District completed development of a "roadmap" to effectively guide AMP implementation over the next few years through an action-based framework that considers key organizational priorities, risk-based decision making, and prioritized use of valuable, limited resources. This framework will ensure the District is effectively maintaining and renewing critical infrastructure assets in the wastewater collection, conveyance, and treatment systems.
- <u>Capital Project Delivery Enhancements</u>: In July 2021, a cross-divisional team began
  engaging to effectively manage key challenges with active construction projects and
  conducted a comprehensive work process review that yielded ten prioritized organizational
  improvements to reinforce enhanced capital project delivery, collaboration, and
  communication.

### Message from the General Manager (cont'd)

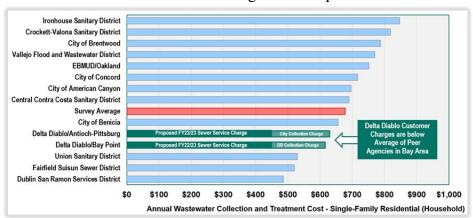
- Resource Recovery: We continue to transform our WWTP into a "wastewater resource recovery facility" by 1) producing 7.6 million gallons of recycled water per day (56% of treated wastewater flow); 2) generating on-site renewable energy to meet over 55 percent of WWTP power needs; 3) beneficially reusing 100 percent of biosolids produced as fertilizer through land application at farm sites and composting; and 4) collecting and recycling household hazardous waste.
- <u>Nutrient Management</u>: Our agency has benefited from regional collaboration with peer agencies, regulators, and the scientific community, via the Bay Area Clean Water Agencies. In advocating to maintain a focus on understanding potential water quality impacts associated with nutrient loading in San Francisco Bay, the District is reducing the potential that costly nutrient removal requirements are imposed on Bay Area wastewater agencies without demonstrated environmental benefits.



This sound science-based approach resulted in increased research investment under the regional Nutrient Watershed Permit, which was issued in June 2019, and likely deferred nutrient limits for 10 years or more. In addition, preliminary work under the RRFMP indicates that the original capital cost estimate for removing nutrients at the District's WWTP may be reduced significantly. These changes allowed the District to eliminate the SSC component for the Advanced Treatment Reserve Fund in FY20/21, which will continue in FY22/23 and support the District's focus on renewing existing WWTP infrastructure.

• Long-term Financial Sustainability: Following critical review of operational needs, the District has developed a \$31.7 million operating budget for FY22/23, which reflects an increase of \$2.4 million from FY21/22 due to increased labor, chemicals, utilities, and outside services costs. In order to allocate additional SSC funding to meet capital investment


needs, the District plans to utilize \$3.9 million in existing Wastewater Operations & Maintenance Fund equity in FY22/23. The District's SSCs remain below average when compared to our peer agencies in the Bay Area. The District continued to excel in



financial reporting and transparency, highlighted by receipt of the Certificate of Achievement in Financial Reporting Award and the Certificate of Excellence in Financial Reporting Award from the Government Finance Officers Association.

### Message from the General Manager (cont'd)

- Safety: In response to the COVID-19 pandemic, the District continues to implement numerous protective measures to ensure the health and safety of its employees and members of the public, while continuing to provide essential services for our local communities. These measures were effective in minimizing COVID-19 infections and exposure in the workplace with no significant disruptions to District services. District staff demonstrated a remarkable level of commitment and dedication to adhering to social distancing and face covering requirements to ensure their personal safety, as well as the safety of co-workers and members of the public.
- Public Communications: The District continued to make excellent progress in its public outreach and education materials this past year. This included development of targeted fact sheets and a "Frequently Asked Questions" document to augment public communications in support of the proposed SSC adjustments for FY22/23. In addition, the District will complete an update to its "Strategic Communications Plan" (dated October 2019) in early FY22/23, which is intended to support effective, consistent, and meaningful external communications on a range of key topic areas.



# The Road Ahead: FY22/23 Priority Organizational Focus Areas

The FY22/23 Budget will help the District build on its achievements in FY21/22 by continuing to effectively support our Mission: "Delta Diablo protects public health and the environment for our communities by, safely providing exceptional wastewater conveyance, treatment, and resource recovery services in a sustainable and fiscally-responsible manner." To date, the District's resilient staff have risen to the challenge COVID-19 presents in the workplace and remains well positioned to continue providing effective and reliable services in the year ahead. Priority organizational focus areas for FY22/23 include:

- 1. Actively support progress toward achieving the long-term goals identified in the District's Strategic Plan by completing outstanding FY21/22 Strategic Initiatives and identifying, prioritizing, and implementing new FY22/23 Strategic Initiatives.
- 2. **Advance development of the District's AMP** by implementing key tasks identified in the AMP Development Roadmap for FY22/23 to ensure effective, proactive maintenance and renewal of critical infrastructure assets.
- 3. Continue to drive improvement in the capital project delivery process by implementing multi-faceted, prioritized organizational improvements to support effective decision making, timely project completion, and enhanced collaboration, communication, and engagement.

### Message from the General Manager (cont'd)

- 4. **Meet or exceed all NPDES permit requirements** for the District's WWTP and develop effective preventive and corrective measures to address any non-compliance events that may occur.
- 5. Complete a study to update the District's Capital Facilities Capacity Charges (CFCCs) to ensure appropriate recovery of necessary sewer connection fees in the service area.
- 6. Continue to develop and implement a prioritized, strategic approach to expanded use of information technology applications and tools to drive organizational effectiveness and efficiency in the District's business processes and workflow.
- 7. **Develop and implement an integrated two-year Budget and SSC process** for FY23/24 and FY24/25, including integration of updated cost-of-service and CFCC considerations, master planning recommendations, CIP needs, and strategic organizational improvement initiatives.
- 8. Ensure organizational focus on hiring, retaining, and developing highly-skilled, dedicated staff to continue effectively supporting the District's mission, including reinforcing Behavioral Values included in the Strategic Plan and assessing opportunities to align resources to meet needs when positions become vacant.



"Value Statements," Strategic Plan (dated August 2021)

# FY22/23 Budget Highlights

In support of enhancing presentation of the District's FY22/23 Budget by providing meaningful and understandable context for our customers and other interested parties, key budget highlights are provided below.

- The FY22/23 Budget totals \$43.8 million, which includes operating and capital (includes \$1.3 million in debt service) budgets of \$31.7 million and \$10.8 million, respectively.
- The FY22/23 operating budget (\$31.7 million) represents a \$2.4 million increase (8.0%) relative to FY21/22 (\$29.3 million) due to increased labor, chemicals, utilities, materials, hauling, and services costs. The District anticipates that it will continue to experience progressive increases in annual operating costs in future years due to escalations in these key cost centers, as well as increasingly more stringent regulatory requirements, and has incorporated these cost increases in financial planning activities.
- Approximately 78% of the FY22/23 CIP budget is allocated to rehabilitation and/or replacement of existing critical wastewater infrastructure, including the Antioch Pump Station and Conveyance System Improvements, WWTP Electrical Switchgear Replacement, Cogeneration System improvements, Bridgehead Pipeline Replacement, and Manhole, Gravity Interceptor, and Easement Roadway Improvements.

### **Message from the General Manager (cont'd)**

- An SSC increase of 4.5% is included for Antioch, Pittsburg, and Bay Point residential customers, and non-residential customers. These SSC adjustments are expected to provide an additional \$1.2 million in annual revenue. Total revenue of \$48.1 million is anticipated in FY22/23, which includes \$36.7 million in SSCs, \$3.7 million in Recycled Water Service Charges, \$3.0 million in Ad Valorem property taxes, \$1.8 million in Capital Facilities Capacity Charges, and \$2.9 million in other revenue.
- Debt service payments of \$1.3 million are included, which supports \$35.0 million in existing debt (97% of debt is low-interest Clean Water State Revolving Fund or California Energy Commission loans).
- The District continues to suspend the SSC revenue component for the Advanced Treatment Reserve Fund due to favorable changes in the implementation timeline and associated cost estimate for upgrading the WWTP to meet nutrient removal requirements. This change has allowed the District to support cash funding of infrastructure investments in the 5-year CIP.
- The FY22/23 Budget includes planned expenditures to continue driving organizational excellence by advancing AMP development, expanding use of IT applications, and completing essential business and financial services studies.

### **Driving Sustained Organizational Excellence while Meeting the District's Mission**

In addition to providing the resources necessary to continue meeting our core mission of protecting public health and the environment, the FY22/23 Budget supports the District's focus on achieving sustained organizational excellence. As responsible stewards of the public's resources and trust, this organizational commitment is essential to ensuring delivery of financially sustainable, effective, and reliable wastewater conveyance and treatment services to our customers in the local community. I would like to acknowledge the Board's strong leadership and guidance during this challenging COVID-19 environment over the past year, as well as the key contributions from each of our dedicated employees who continued to effectively meet the District's mission.

Sincerely,

Vincent P. De Lange General Manager

# Annual Budget Resolution

### BEFORE THE BOARD OF DIRECTORS OF DELTA DIABLO

Re:	Approving Fiscal Year 2022/2023	)	RESOLUTION NO.	12/2022
	Budget Appropriations	)		

### THE BOARD OF DIRECTORS OF DELTA DIABLO HAS DETERMINED THAT:

WHEREAS, it is necessary to adopt a District Budget for the Fiscal Year beginning July 1, 2022 and ending June 30, 2023; and

WHEREAS, the adoption of the Fiscal Year 2022/2023 (FY22/23) Budget Appropriations reflects the agency goals and programs; and

WHEREAS, the Budget as presented in the attached FY22/23 Proposed Budget Summary exhibit includes expenditures for: Operation and Maintenance of Sub-Regional Plant Facilities; Recycled Water Program; Household Hazardous Waste Program; Street Sweeping; Bay Point Collection Program; acquisition and construction of Capital Assets, including required reserves; and payment of annual debt service obligations; and

WHEREAS, the funding sources proposed for FY22/23, as described in the attached FY22/23 Proposed Budget Summary include: Collection of User Charges and Capital Facilities Capacity Charges under District Code; FY22/23 Property Tax allocation funds; Interest; Other Miscellaneous Revenues; and carryover, if any, of prior fiscal year funds.

NOW THEREFORE, the Board of Directors of Delta Diablo DOES HEREBY RESOLVE AND ORDER:

The FY22/23 Budget Appropriations are hereby adopted, as presented in the Budget Summary exhibit attached hereto and by reference made a part hereof

PASSED AND ADOPTED on June 22, 2022, by the following vote:

AYES: Banales, Glover, Wilson ABSENT: None NOES: None ABSTAIN: None

I HEREBY CERTIFY that the foregoing is a true and correct copy of a Resolution adopted by the Board of Directors of Delta Diablo on June 22, 2022.

ATTEST: Federal Glover Board Secretary

Exhibit: Delta Diablo FY22/23 Proposed Budget Summary

# Exhibit – Delta Diablo FY22/23 Proposed Budget Summary

		WASTEWATER FUND OTHER FUNDS																			
									CAPITAL	HOUSEHOLD											
Line		OP	ERATIONS &	(	CAPITAL	Α	DVANCED		ASSET	WA	STEWATER	F	RECYCLED	НА	ZARDOUS	:	STREET			A	III Funds
No.	CATEGORY	MA	INTENANCE		ASSET	TF	REATMENT	RE	PLACEMENT	E	(PANSION	Н	WATER	١	WASTE	SI	WEEPING	BA	AY POINT		Total
	SOURCE OF FUNDS/REVENUES:											Т									
1	Capital Facilities Capacity Charges									\$	1,840,000	\$	2,464							\$	1,842,464
2	Service Charges											Ė	,								
3	Sewer Service	\$	20,939,903					\$	14,694,669			Т						\$	1,102,100		36,736,672
6	Street Sweeping	Ė	.,,						, ,			Т				\$	650.000		, . ,		650,000
7	Household Hazardous Waste											Т		\$	554,400	Ť	,				554,400
8	Property Taxes								3,000,000			Т		•	,						3,000,000
9	Utility Rebates (from Calpine)		200,000									Т									200,000
10	Interest Income		45,248		9.607		46,119		20,029		206	Т	62,459		9.103		2,771		13,159		208,703
11	Discharge Permits & Fees		250,000		-,		.,		-,			Т	,		,				-,		250,000
13	Overhead (from Capital Projects)		700,000									Т									700,000
14	Miscellaneous		200,000									Т									200,000
15	Recycled Water Service Charges											т	3,719,963								3,719,963
16	TOTAL REVENUES	\$	22,335,151	\$	9,607	\$	46,119	\$	17,714,698	\$	1,840,206	\$	3,784,886	\$	563,503	\$	652,771	\$	1,115,259	\$	48,062,202
17	OTHER FINANCING SOURCES	Ė	,,,,,,	Ė	-,		- ,		, ,:::	Ė	, ,	Ė	., . ,		,	Ė	,		, .,	_	.,,
												Н									0
18	Loan and/or Other Financing Sources		(000,000)									Н			000 000						0
19	Transfers In/(Out)		(393,300)									Н			393,300						0
20	Interfund Loan		(000,000)	_		_				_		_			202 202			_		_	0
21	TOTAL OTHER FINANCING SOURCES	\$	(393,300)	\$	9,607	\$	46,119	\$	17,714,698	\$	4 040 000	\$	3,784,886	\$	393,300 956,803	\$	-	\$	1,115,259	\$	48,062,202
22	TOTAL SOURCE OF FUNDS/REVENUES	Þ	21,941,851	Þ	9,607	Þ	46,119	Þ	17,714,698	Þ	1,840,206	Þ	3,784,886	Þ	956,803	Þ	652,771	Ф	1,115,259	Þ	48,062,202
_	USE OF FUNDS/EXPENDITURES:																				
24												Н									
25	OPERATING	Φ.	0.540.744									\$	520.040	Φ.	444.074			Φ.	242 222	Φ	40 500 004
26	Salaries and Wages	\$	9,512,741							-		1 3		\$	141,271			\$	343,233	<b>\$</b>	10,536,091
27	Benefits		6,653,101									Н	368,529		130,811				327,815		7,480,256
28	Chemicals		1,285,300									⊢	907,600								2,192,900
29	Office and Operating Expense		3,047,298									Н	295,194		68,601				10,700		3,421,793
30	Outside Services		3,029,902									⊢	37,900		696,358		756,525		56,000		4,576,685
31	Program Costs (Overhead)											Н	630,000								630,000
32	Utilities		1,990,601									Н	556,200		926						2,547,727
33	Contingency Allowance		300,000									μ.		_							300,000
34	TOTAL OPERATING EXPENDITURES	\$	25,818,943	\$	-	\$	-	\$	-	\$	-	\$	3,334,269	\$	1,037,967	\$	756,525	\$	737,748	\$	31,685,452
35	CAPITAL IMPROVEMENT PROJECTS																				
36	Debt Service				150,190				763,169		127,632								281,545		1,322,535
37	Capital Projects				50,000				10,435,000			L	150,000		25,000				100,000		10,760,000
38	TOTAL CAPITAL EXPENDITURES	\$	-	\$	200,190	\$	-	\$	11,198,169	\$	127,632				25,000	\$	-	\$	381,545		12,082,535
39	TOTAL USE OF FUNDS/EXPENDITURES	\$	25,818,943	\$	200,190	\$	-	\$	11,198,169	\$	127,632	\$	3,484,269	\$	1,062,967	\$	756,525	\$	1,119,293	\$	43,767,987
40																					
41	CONTRIBUTION/(USE) of RESERVES	\$	(3,877,092)	\$	(190,582)	\$	46,119	\$	6,516,530	\$	1,712,575	\$	300,617	\$	(106,164)	\$	(103,754)	\$	(4,034)	\$	4,294,214
42	Estimated Beginning Fund Equity	\$	23,373,104	\$	3,635,164	\$	19,680,238	\$	21,431,500	\$	8,018,822	\$	7,212,365	\$	216,257	\$	1,148,327	\$	6,259,271	\$	90,975,049
43	Estimated Ending Fund Equity*	\$	19,496,012	\$	3,444,582	\$	19,726,357	\$	27,948,030	\$	9.731.397	\$	7,512,983	\$	110.093	\$	1,044,573	\$	6.255.237	\$	95,269,263
	* Does not include depreciation or amortization ex	<del></del>		Ť	.,,	<u> </u>	-,0,001	7	,,	Ť	-,,	Ť	.,,	-	,	-	, ,	7	.,,	-	,,

# Section 1: Introduction and Overview

Delta Diablo's (District's) Fiscal Year 2022/2023 (FY22/23) Budget assists the District in communicating its planned use of resources to elected officials, District employees, and the public. This section provides the reader with an overview of the essential components included in this budget document, which includes five major sections: 1) Introduction and Overview; 2) Financial Structure, Policies, and Processes; 3) Financial Summaries; 4) Capital and Debt; and 5) Department Information. A summary of the District's financial policies is included in Appendix A.

### **Introduction and Overview**

The Introduction and Overview begins with an overview of District services, funds, local economic conditions, and strategic planning considerations. This section concludes with a Budget Overview that includes more detailed information regarding the District's Sources of Funds and Uses of Funds.

### Financial Structure, Policies, and Processes

This section is designed to provide the reader with an overview of the District's Organization, Organizational Chart, Budgeted Positions as of July 1, 2022 (on a full-time equivalent basis), and Fund Descriptions and Structure. It also highlights the District's financial bases and policies along with its budget process, calendar, and levels of budgetary control. Here the reader may find some more detailed information regarding financial and budgetary guidelines.

### **Financial Summaries**

The Financial Summaries section introduces the Consolidated Financial Schedule and the Fund Equity Summary. In the Consolidated Financial Schedule section, the reader may review the various inflows of revenue (Source of Funds/Revenues) and outflows of expenses (Use of Funds/Expenditures) for the prior year budget, the prior year actual, the current year budget, the current year proposed, and the proposed FY22/23 Budget along with a variance between the current year budget and the proposed FY22/23 Budget. The Fund Equity Summary is organized by fund and presents the beginning and ending fund equity, sources of funds/revenues, and use of funds/expenditures.

### **Capital and Debt**

This two-part section starts with a program overview of the District's Fiscal Year 2022/23 – Fiscal Year 2026/2027 (FY22/23-FY26/27) Capital Improvement Program (CIP). Next, the consolidated 5-year CIP Summary is provided with planned expenditures over the next five years, which is followed by a comprehensive project description listing by fund for each project with an appropriation in FY22/23. Finally, pertinent information for each major capital project is presented under the Projects in Focus section. The second half of this section presents information regarding outstanding debt obligations, outstanding debt balances by type, debt service requirements, and debt service coverage ratio by fiscal year.

### **Department Information**

This section provides more detailed information regarding departmental functions and responsibilities throughout the fiscal year. In this section, the roles and responsibilities of each division within the District's departments are described, along with a 3-year budget breakdown of operating and maintenance expenses by department.

# **Budget Comparison Summary**

The FY22/23 Budget includes total revenue of \$48.1 million, which includes \$36.7 million in Sewer Service Charges (SSCs), \$3.7 million in Recycled Water Service Charges, \$3.0 million in ad valorem property taxes, \$1.8 million in Capital Facilities Capacity Charges (CFCCs), and \$2.9 million in other revenue. Budgeted expenditures total \$43.8 million, which includes operating and capital (including debt service) budgets of \$31.7 million and \$12.1 million, respectively. A budget comparison summary is presented in Table 1 and provides an overview of significant budgetary items, trends, and variances.

Table 1 – Budget Comparison Summary

Category	Budget FY21/22	Proposed Budget FY22/23	% Variance
Sources of Funds/Revenues			
Service Charges	\$34,750,104	\$36,736,672	6%
Capacity Charges	1,842,464	1,842,464	0%
Street Sweeping	650,000	650,000	0%
Household Hazardous Waste	554,400	554,400	0%
Recycled Water	3,719,963	3,719,963	0%
Property Taxes	3,000,000	3,000,000	0%
Utility Rebate	200,000	200,000	0%
Interest Income	315,127	208,703	-34%
Discharge Permits & Fees	250,000	250,000	0%
Overhead			
(From Capital Projects)	700,000	700,000	0%
Miscellaneous	200,000	200,000	0%
Other Finance Sources	-	-	0%
Subtotal Sources of Funds/Revenues	46,182,058	48,062,202	4%
Loans	4,500,000	-	-100%
Total Source of Funds/Revenues	50,682,058	48,062,202	-5%
Use of Funds/Expenditures			
Salaries & Wages	9,988,533	10,536,091	5%
Employee Benefits	7,197,566	7,480,256	4%
Chemicals	1,746,008	2,192,900	26%
Office and Operating Expense	3,311,360	3,421,793	3%
Outside Services	4,072,429	4,576,685	12%
Program Costs (Overhead)	410,000	630,000	54%
Utilities	2,299,661	2,547,727	11%
Contingency Allowance	310,000	300,000	-3%
	29,335,557	31,685,452	8%
Operating before Debt and Capital			
Debt Service	1,336,324	1,322,535	-1%
Operating before Capital	30,671,881	33,007,987	8%
Capital Improvements	12,890,000	10,760,000	-17%
Total Use of Funds/Expenditures	43,561,881	43,767,987	0%
CONTRIBUTION/(USE) of RESERVES	\$7,120,177	\$4,294,214	N/A

### Significant Sources of Funds % Difference (variance):

**The SSC variance** of 6% is primarily due to an increase in SSCs of 4.5% for Antioch, Pittsburg, and Bay Point customers, which is expected to provide an additional \$1.2 million in revenue. An additional \$0.2 million is estimated due to 520 ERUs being added to the SSC calculation due to development in the service area.

**The Interest Income variance** of -34% (\$0.1 million) is due to a reduction in assumed interest rates for FY22/23.

### Significant Use of Funds % Difference (variance):

The Salaries & Wages variance of 5% increased (+\$0.5 million) was driven by Cost-of-Living Adjustment (COLA): An annual COLA is specified in the memoranda of understanding (MOUs) for each of the District's three bargaining units. The MOUs (expired on July 1, 2021) specify that the District will adjust salaries for the first full pay period after July 1 each year, from a minimum of 2% up to 5% based on the April-to-April change in the Consumer Price Index (CPI), San Francisco/Bay Area Wage Earners. Position Changes: There is no change to total FTEs from FY21/22. The proposed FY22/23 Operating Budget includes funding the Deputy General Manager position and not funding the Government Affairs Manager position, which results in a net annual cost increase of approximately \$0.1 million.

**Employee Benefits variance** of 4% (+\$0.3 million) driven by the CalPERS Pension Unfunded Liability Contribution and medical insurance premiums increasing an estimated 14%.

The Chemicals variance of 26% is largely driven by an increase of \$0.3 million in anticipated Recycled Water chemical expenditures. The District participates in the Bay Area Chemical Consortium (BACC), which administers an annual bidding process for water and wastewater treatment chemicals, to leverage purchasing power among the members and receive cost-effective bids. Although this approach allows the District to benefit from the most competitive market prices, supply chain challenges have resulted in increased chemical unit costs. Staff continues to refine total annual chemical usage estimates, while working to optimize chemical consumption, to partially offset the impact of higher chemical supply costs.

**The Office and Operating variance** of 3% (+\$0.1 million) was due to expected increases in general insurance premiums, and staff training and professional development costs. This budget also includes allowances for general office supplies, technology systems and applications, hauling services, and program administration.

**The Outside Services variance** of 12% includes item such as temporary, legal, and professional services. The additional \$0.5 million over FY 21/22 is for planned organizational improvement initiatives, including Munis Enterprise Resource Planning enhancements, Capital Facilities Capacity Charges Study, regulatory compliance support services, confined space rescue standby services, COVID- 19 testing services, and updates to District standards in FY 22/23.

The Utilities variance of 11% (+\$0.2 million) is due to an increased natural gas supply cost. Staff has implemented several changes to reduce on-site energy demand and increase renewable energy production. The most recent action is construction of the Sand Filter Intermittent Backwash System Project, which decreases energy usage and chemical consumption at the Recycled Water Facility. The Budget assumes 85% uptime for the on-site cogeneration engine at the District's Wastewater Treatment Plant, which is expected to meet over 50% of plant power demand and provide waste heat for anaerobic digesters.

**The Contingency Allowance variance** of -3% reflects a small reduction in contingency amount included in the FY21/22 Budget (\$310,000 reduced to \$300,000).

### District Overview

The District is a special district in the state of California that was originally formed in 1955 as Contra Costa County Sanitation District No. 7-A, pursuant to California Health and Safety Code Section 4700 for the purpose of operating, maintaining, and constructing wastewater collection and treatment facilities in the unincorporated West Pittsburg (now called Bay Point) area. In the early 1970s, the California State Water Resources Control Board (SWRCB) adopted a policy of encouraging public wastewater agencies to consolidate on a sub-regional basis. In 1976, the cities of Pittsburg and Antioch were annexed to the District.

A new sub-regional conveyance system and treatment facility was recommended and subsequently constructed in the current location between the two cities. In 1989, the District's name was changed to Delta Diablo Sanitation District after years of being referred to as such by the public. In 2014, the District's name was changed to Delta Diablo to reflect the general industry shift to viewing Wastewater Treatment Plants (WWTPs) as water resource recovery facilities via renewable energy production, water recycling, and biosolids reuse.

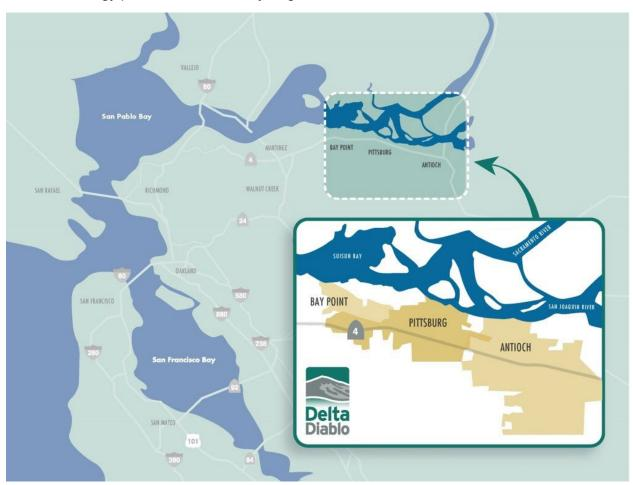


Figure 1 - Map of Delta Diablo Service Area

The District is governed by a three-member Board of Directors (Board) with one member appointed to represent each zone, including a designated councilmember from the City of Pittsburg, the Mayor of the City of Antioch (or designee), and the Contra Costa County Board of Supervisors member representing the unincorporated Bay Point community. The Board establishes overall policies to guide District operations, which are then implemented under the direction of the General Manager, to provide reliable, high-quality wastewater conveyance and treatment services at rates that are below average when compared to other agencies in the San Francisco Bay Area (Bay Area).

Board meetings are open to the public and held the second Wednesday of each month. In addition, committee meetings, workshop sessions, special meetings, and public hearings are occasionally scheduled and noticed.

The District has continually pursued an array of solutions to provide high-quality and environmentally-sound resource recovery services to its service area to protect public health, the Delta, and San Francisco Bay, now and into the future. As a result, five core resource recovery and services programs have been developed: Wastewater, Recycled Water, Household Hazardous Waste, Street Sweeping, and Bay Point Collections. Additional resource recovery services include pollution prevention, energy recovery, and beneficial use of biosolids.

**Wastewater Program:** The Wastewater Program's primary purpose is to protect public health and the environment by conveying and effectively treating wastewater. Operating 24 hours a day, 365 days a year, the District's WWTP is permitted by the San Francisco Bay Regional Water Quality Control Board (Regional Board) as a secondary wastewater treatment facility with a permitted average dry weather flow capacity of 19.5 million gallons per day (MGD).

Recycled Water Program: Since 2000, the District has been operating an industrial Recycled Water Facility (RWF). Generating an average of 6 MGD, the RWF is rated for 12.8 MGD and utilizes a state-of-the-art computerized Supervisory Control and Data Acquisition (SCADA) system. Recycled water is distributed for use as cooling water at two power plants, as well as landscape irrigation at several parks, Caltrans rights-of-way, city offices, and a golf course in Antioch. The use of high-quality recycled water for industrial and landscape irrigation applications provides an alternative source of water that not only is more cost efficient than potable water and promotes water conservation, but is also an environmentally sound approach to reducing potable water use and discharge of treated wastewater to the Delta.

Household Hazardous Waste Program: In partnership with multiple local governmental entities, the District has operated a regional HHW Program since 1996. The core of the program is operation of the Delta Household Hazardous Waste Collection Facility (DHHWCF), which was constructed in 2003 adjacent to the District's WWTP. The purpose of the HHW Program is to prevent hazardous pollutants from reaching waterways, landfills, and the wastewater system in support of the District's Pollution Prevention Program and compliance with state and federal regulatory requirements. Use of the District's DHHWCF is free of charge for residents and small businesses in East Contra Costa County, and accepts HHWs, such as medications, used oil and filters, anti-freeze, paints and stains, batteries, fluorescent and high intensity lamps, cosmetics, pesticides, pool chemicals and household cleaners, cooking oils and grease, and electronic waste.

**Street Sweeping Program:** Street sweeping is another pollution prevention service offered by the District. One of the best ways to prevent pollutants from entering local waterways is to remove them from streets before wind and rain carries them into storm drains, which flow directly to Delta

receiving waters. Regular street sweeping provides an aesthetic benefit to local neighborhoods, attracts businesses to downtown areas, and supports regional compliance with state and federal regulations related to Clean Water Act implementation.

**Bay Point Collection Program:** In 1984, the District assumed responsibility from Contra Costa County for the West Pittsburg (Bay Point) collection system. Services provided for this system consists of cleaning, inspection, and maintaining 43 miles of sanitary sewer mains for collection and delivery of untreated wastewater to the WWTP through the District's conveyance system. The cities of Antioch and Pittsburg maintain their own collection systems.

### Local Economy

The District provides wastewater conveyance and treatment services in its service area via 39,000, 25,100, and 7,550 connections in Antioch, Pittsburg, and Bay Point, respectively. These communities are located in the Delta region where the Sacramento and San Joaquin Rivers meet at the eastern edge of the greater Bay Area. Housing is affordable relative to the otherwise expensive Bay Area, and there is still significant undeveloped land in the area available for future development. The Bay Area Rapid Transit (BART) Pittsburg-Antioch line and Highway 4 run through the area, connecting commuters in the three communities to jobs in other parts of the Bay Area.

Because the area functions in part as "bedroom communities" to the Bay Area's financial, high-tech, and service industries, housing-related development, construction, and service-related businesses dominate the local economy. In general, the local economy is consistent with the Bay Area economy. During the first half of FY19/20, the local economy within the District's service area experienced solid economic growth with no indication of an economic slowdown in the short term. The unemployment rate within the region was 3.0% in February 2020, slightly lower than the last couple of years<sup>1</sup>, and lower than the state average unemployment rate for February 2020 of 3.9%.<sup>2</sup>

However, in March 2020, customers in the District's service area were ordered to shelter in place and economic activity slowed significantly. COVID-19 was declared a global pandemic and local county health orders shut down businesses that were not considered essential. This public health crisis has had significant economic effects.

During the COVID-19 pandemic, the unemployment rate soared to 15.5% in April 2020 in California<sup>2</sup>. In March 2021, the state unemployment rate was 8.3%<sup>2</sup>. As of February 2022, employment rates have almost completely recovered with the regional unemployment rate at 3.9% and the state unemployment rate at 5.9%<sup>1</sup>. There are many unknown factors and uncertainties regarding the financial impacts associated with the COVID-19 pandemic. Growth and development activities will continue to be closely monitored for any unknown impacts to water use and associated impacts to SSC revenue in the future.

Median household income in Bay Point, Pittsburg, and Antioch was \$69,464, \$83,163, and \$80,234, respectively, compared with the Contra Costa County median household income of \$103,997 in 2020<sup>3</sup>. Populations in Pittsburg and Antioch have grown from 64,015 and 103,509 in 2011 to 74,498 and 112,848 in 2021, respectively<sup>4</sup>. This information was not separately available for Bay Point as it is an unincorporated area. Median housing prices were \$717,500 in Bay Point, \$639,000 in Pittsburg, and \$650,000 in Antioch, as reported by Realtor.com for March 2022<sup>5</sup>.

<sup>&</sup>lt;sup>1</sup> US Bureau of Labor Statistics - <u>www.bls.gov/regions/west/ca\_oakland\_md.htm</u>

<sup>&</sup>lt;sup>2</sup> US Bureau of Labor Statistics - www.bls.gov/regions/west/california.htm

<sup>&</sup>lt;sup>3</sup> United States Census Bureau - www.census.gov/quickfacts/fact/table/US/PST045219

<sup>&</sup>lt;sup>4</sup> California Department of Finance - www.dof.ca.gov/Forecasting/Demographics/Estimates/e-4/

<sup>&</sup>lt;sup>5</sup> Realtor.com - www.realtor.com/realestateandhomes-search

# Strategic Planning Goals and Objectives

In August 2021, the District completed development of a new Strategic Plan that included new Mission, Vision, and Behavioral Value statements, as well as Goals, Strategies, and Objectives to guide long-term planning, organizational focus areas, resource allocation, and decision-making processes over the next few years. In addition, the District has developed ten Strategic Initiatives to directly support Strategic Plan implementation in FY21/22 in each of the six goal areas.

# Mission, Vision, & Behavioral Values

### Mission

Delta Diablo protects public health and the environment for our communities by safely providing exceptional wastewater conveyance, treatment, and resource recovery services in a sustainable and fiscally-responsible manner.

### Vision

Delta Diablo will achieve sustained organizational excellence through dedicated commitment to public service, stewardship, innovation, industry leadership, and active engagement at all levels.

### **Behavioral Value Statements**

Delta Diablo has identified Behavioral Value Statements that directly support success in achieving our shared Mission and Vision:

- **Stewardship** -Serve as responsible stewards of valuable public resources at all levels in the organization
- Public Trust Maintain public trust and confidence through excellent customer service, community engagement, transparency, and responsiveness
- **Work Environment** Ensure a positive, safe, equitable, diverse, and inclusive work environment that promotes honest, transparent, ethical, and respectful interactions
- **Communication, Trust** Communicate with integrity to share knowledge, inspire trust and camaraderie, and maintain authentic professional relationships
- **Innovation** Embrace and manage change to support implementation of innovative approaches that add value and drive sustained organizational improvement over time
- **Teamwork, Engagement** Foster a collaborative, team-based work culture that inspires engagement, solutions-oriented dialogue, and sound decision-making processes to achieve successful outcomes
- **Accountability, Ownership** Reinforce accountability and ownership to ensure each employee is supported in effectively contributing to the District's overall success
- Engaging to Address Key Issues Model an open, proactive, and productive approach to resolving key issues to enhance organizational unity and alignment
- Learning Culture Actively seeking opportunities to build a "learning" culture by supporting individual and peer professional development; expanding knowledge, skills, and abilities; learning from mistakes and "near misses"; and improving work processes and use of technology

# Strategic Plan Implementation - FY 21/22 Strategic Initiatives

In September 2021, staff presented ten FY21/22 Strategic Initiatives to support Strategic Plan implementation in each of the six Goal Areas, as highlighted below.

Strategic Plan Goals	FY21/22 Strategic Initiatives
Infrastructure Investment Ensure the long-term effectiveness and reliability of critical infrastructure through prioritized, cost-effective capital investment	Develop a formalized <b>Asset Management Program</b> Implementation Roadmap, including vision, goals, priorities, key actions, and resource needs
and maintenance	<ol> <li>Engage an inter-divisional team to identify and implement measures to improve capital project delivery via enhanced coordination, collaboration, communication, risk management, and integration of key "lessons learned"</li> </ol>
O Environmental Stewardship	3. Advocate for development of a regional nutrient "trading"
Meet or surpass environmental and public health requirements to maintain public trust	program via active engagement as a member of the Bay Area Clean Water Agencies (BACWA) "Nutrient Strategy Team"
O Fiscal Responsibility	4. Develop recommended updates to the District's Capital
Manage financial resources effectively to meet funding needs and maintain fair and reasonable rates	Facilities Capacity Charges to ensure effective cost recovery and appropriate allocation to customers
O Organizational Change	5. Effectively implement prioritized, value-added IT
Embrace innovation, engagement, and change to enhance service delivery, work processes, and use of technology to drive sustained improvement in organizational effectiveness and efficiency	enhancements to improve contract administration, budget/cost tracking and reporting, human resources management, e-records management, and customer payment processing (i.e., e-payment for permits)
O Workforce Development	6. Implement a streamlined, effective approach to the
Support development of an engaged, skilled workforce that is dedicated to organizational excellence and exceptional service delivery	performance planning and appraisal process that supports supervisor-employee engagement and aligns with District needs, behavioral values, and strategic goals and objectives
O Customer Services and Engagement Deliver an exceptional customer service	7. Implement a process to ensure customers are able to provide feedback and an evaluation of customer service experiences with the District
experience and embrace opportunities to enhance service value through engagement and collaboration	8. Update the <b>Strategic Communications Plan</b> (Oct 2019) to align with the District's Strategic Plan
	Identify critical <b>emergency response scenarios</b> and conduct associated tabletop exercises (minimum of two) with key internal stakeholders
	10. Enhance public awareness of key District and regional (i.e., Bay Area Pollution Prevention Group) pollution prevention activities through targeted website, community event, and direct contact communications

## **Budget Overview**

### **Budget Assumptions**

A budget is an estimate of revenues and expenditures for a set period. Estimates used for budgeting purposes involve a set of assumptions. It is important that the reader of this budget understand the assumptions used in preparing the revenue and expenditure estimates contained herein. Listed below are the primary assumptions used in the creation of this budget.

**Sources of Funds/Revenue:** The District generates funding from multiple sources, including service charges, capacity charges, ad valorem property taxes, and miscellaneous other sources. Sources of funds are presented in Figure 2 and are discussed in further detail.

The District has a stable revenue foundation, with 76% of the District's FY22/23 total sources of funds/revenues coming from SSCs. Other significant revenue sources include CFCCs, recycled water sales, and ad valorem taxes. The proposed FY22/23 Budget includes revenue totaling \$48.1 million, excluding other financing sources. This represents an increase of 4% relative to FY21/22.

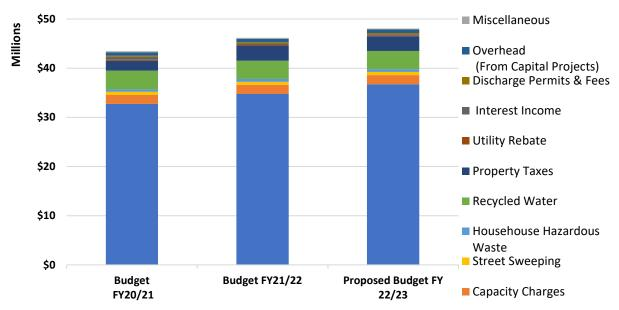


Figure 2 - FY20/21-FY22/23 Sources of Funds/Revenues

SSCs are charges collected from residential and non-residential customers for sewer use. Annual SSC revenues are collected by the Contra Costa County Tax Assessor's Office on the property tax roll and are remitted to the District in December, April, and June. Some non-residential customers are charged monthly or quarterly, rather than annually, based on either water usage or actual sewer flows. SSCs are a highly distributed revenue source for the District with the top ten wastewater service customers representing approximately 16% of annual billing in FY21/22. This lack of concentration equates to a more stable revenue stream and is less susceptible to fluctuations in the economy or local business climate.

SSCs are subject to California's Proposition 218, which requires that SSC increases be noticed to all property owners, with the opportunity to protest the increase via written protests. If there is a majority of the property owners in protest of the SSC increase, the proposed SSC increase cannot be implemented.

On June 22, 2022, following a Proposition 218 notice process, the Board held a public hearing for FY22/23 SSC increases of 4.5% for residential customers in Antioch and Pittsburg (from \$429.42 to \$448.75 annually [+\$19.33/year increase]) and 4.5% for residential customers in Bay Point (from \$589.25 to \$615.77 annually [+\$26.52/year increase]), along with 4.5% SSC increases for non-residential customers.

**CFCCs** are fees paid by developers to pay for expanded capacity in the sewer collection and treatment systems to convey and treat wastewater. They are also paid by commercial or industrial customers who expand the use of sewer services at their facilities.

CFCC revenue is forecasted for the next year based on the cost per ERU and an assumed growth rate of 520 ERUs being developed during the fiscal year. In FY22/23, staff plans to conduct a CFCC cost-of-service study to ensure costs are in alignment with capacity considerations and capital planning.

**Recycled Water Service Charges** are collected from customers who purchase recycled water from the District. Most recycled water is used by Calpine for cooling its gas-fired plants. Other customers use recycled water for landscape irrigation.

Recycled water usage for FY22/23 is forecasted to be about 7,147acre-feet (2,254 million gallons). Recycled water revenue is projected to remain the same compared to FY21/22.

**Ad Valorem Property Taxes** are collected on property tax bills and represent 1% of the assessed value of property. The ad valorem property tax paid for a particular parcel is allocated to several agencies for a variety of purposes. As a special district, the District is allocated a portion of these taxes. Ad valorem property taxes are projected to remain the same as in FY21/22.

**Other Financing Sources** – Other financing sources are primarily debt in the form of low interest-loans from the state of California. Clean Water State Revolving Fund (SRF) loans and other loan proceeds are used in combination with existing funds and reserves for capital improvements to implement the District's CIP.

<u>Use of Funds/Expenditures</u>: The District continues to experience increases in annual operating costs over time due to escalations in labor, chemical, energy, materials, supplies, equipment, hauling, and outside services costs, as well as increasingly more stringent regulatory requirements. The FY22/23 Budget is \$43.8 million with the operating budget totaling \$31.7 million and capital (including debt service) totaling \$12.1 million. The operating budget represents a \$2.4 increase (8.0%) relative to FY21/22 (\$29.3 million) and the capital budget (including debt service) represents a \$2.1 million decrease (-15%) relative to FY21/22 (\$14.2 million). Major operating cost categories include Salaries and Benefits, Chemicals, Utilities, Office and Operating, and Outside Services. The District has planned use of \$3.9 million in WW O&M Fund reserves for FY22/23 to support allocation of additional SSC revenue to meet capital investment needs.

**Salaries and Benefits**: This category represents approximately 57% of the District's FY22/23 operating budget. The District regularly evaluates organizational structure and needs, and strives to align staffing with the changing operating needs and regulatory requirements. The current

staffing plan facilitates how the District responds to those needs. Staffing will continue to be a priority as the District has experienced and will potentially continue to experience a high number of staff retirements in the near term with approximately 49% of staff approaching retirement eligibility within the next three years.

- Cost-of-Living Adjustment (COLA). An annual COLA is specified in the memoranda of understanding (MOUs) for each of the District's three bargaining units. The MOUs specify that the District will adjust salaries for the first full pay period after July 1 each year, from a minimum of 2% up to 5% based on the April-to-April change in the Consumer Price Index (CPI) for San Francisco/Bay Area Wage Earners. The percentage information was available in May and COLAs of 5.0% are included in Salaries and Benefits.
- Unfunded Positions and Salary Savings: A total of 77.5 full-time equivalent (FTE) positions are budgeted in FY22/23, including 2.5 FTEs for part-time positions. Based on an assessment of resource needs, four positions are proposed to remain unfilled and unfunded in FY 22/23, which results in an annual savings of \$0.9 million.
- Position Changes: There is no change to total FTEs from FY21/22. The proposed FY22/23 Operating Budget includes funding the Deputy General Manager position and not funding the Government Affairs Manager position, which results in a net annual cost increase of approximately \$0.1 million.
- Medical Insurance: Annual medical insurance premium costs have been increased by 14%, while most other health benefits (e.g., vision, Employee Assistance Program, dental, and life insurance) are not expected to increase significantly.
- California Public Employees' Retirement System (CalPERS) Funding: In November 2011, the Board adopted CalPERS Tier 2 (2.0% at age 55), which applies to employees hired between July 1, 2012, and December 31, 2012, or hired on or after January 1, 2013, as a member of a qualified public pension plan (e.g., CalPERS, Contra Costa County Employee Retirement Plan, etc.). Prior to July 1, 2012, 100% of all employees were enrolled in CalPERS Tier 1 (2.7% at age 55). Furthermore, the Public Employees' Pension Reform Act of 2013 (PEPRA), effective January 1, 2013, established Tier 3 (2.0% at age 62), which applied to employees hired on or after January 1, 2013, who are not members of a qualified public pension plan. In FY22/23, 68% of all employees are assumed to be in either Tier 2 or Tier 3 compared to 54% in FY 21/22. Because new hires are no longer eligible to become members of Tier 1, the District receives ongoing savings as employees leave the District and vacant positions are filled at Tiers 2 and 3. The District assumes that new journey level, professional, and management hires will be Tier 2, because it is likely that they would have been a member in CalPERS or a reciprocal plan. The District assumes that new entry level hires will be Tier 3, because it is unlikely that these hires would have been members in CalPERS or a reciprocal plan. In addition to the lower employer-paid contributions into CalPERS, all new hires pay their full employee contributions into CalPERS, as well as contributions into the Other Post-Employment Benefits (OPEB) trust, which is at 3% of base salary.
- <u>CalPERS Pension Unfunded Liability Contribution</u>: This cost is budgeted at \$1.6 million, which is an increase of approximately \$0.3 million from FY21/22.

- Contra Costa County Retirees' Association (CCCERA) Funding: In July 2014, the Board established Contributed Benefit Savings (CBS) funding levels of 3.75% of salaries to maintain the integrity of the CCCERA plan for District retirees and employees who remained in the CCCERA system after the District transitioned from the CCCERA pension plan to CalPERS in July 2014.
- OPEB Trust Fund Annual Funding: The Board's adopted OPEB Funding Policy states the intent to fund the District's Actuarially Determined Contribution (ADC), which the Board has done each year since the trust fund was established in February 2010. District employees pay 3% of base salaries into the trust and the District budgets the required 3% match, as well as actual retiree medical costs which are deposited into the OPEB trust fund. The FY22/23 operating budget includes an ADC of \$0.6 million and will be evaluated in accordance with the OPEB Trust Funding Policy after receipt of the audited financial statements. The District will conduct a biennial actuarial valuation of the District's OPEB funding status in FY22/23 as required by the OPEB Funding Policy. The economic and labor market impacts on the funding status of the OPEB liability that are associated with the COVID-19 pandemic and other current economic conditions will be accounted for in the actuarial valuation report.
- Public Agency Retirement Services (PARS) Funding: The FY22/23 operating budget includes a one-time payment of \$0.1 million to PARS. The PARS trust account was established to pre-fund both CalPERS pension obligations and/or OPEB obligations. The additional funds in PARS will provide funding to mitigate future rate revenue required for projected sharp increases in pension or OPEB costs due to decreases in discount rates, an accelerated amortization schedule, and/or investment losses.

Chemicals (\$2.2 million): This cost is approximately 7% of the FY22/23 Budget and includes \$1.3 million for Wastewater and \$0.9 million for Recycled Water. The District participates in the Bay Area Chemical Consortium (BACC), which administers an annual bidding process for water and wastewater treatment chemicals, to leverage purchasing power among the members and receive cost-effective bids. Although this approach allows the District to benefit from the most competitive market prices, supply chain challenges have resulted in increased chemical costs. Staff has conducted a comprehensive review of chemical unit costs, estimated quantities, and associated contingencies. The FY22/23 chemical budget increased from \$1.7 million to \$2.2 million (26%) in FY 22/23, which is driven largely by an increase of \$0.3 million in anticipated Recycled Water chemical expenditures.,

Utilities (\$2.6 million): This category represents approximately 8% of the FY22/23 Operating Budget. The budget increased \$0.2 million (11%) due to increased natural gas supply costs. Staff has implemented several changes to reduce on-site energy demand and increase renewable energy production. The most recent action is construction of the Sand Filter Intermittent Backwash System Project, which decreases energy usage and chemical consumption at the Recycled Water Facility. The budget assumes 85% uptime for the on-site cogeneration engine at the District's Wastewater Treatment Plant, which is expected to meet over 50% of plant power demand and provide waste heat for the anaerobic digesters.

Office and Operating (\$3.4 million): This category represents approximately 11% of the FY22/23 Operating Budget. The budget increased 3% (\$0.1 million) due to expected increases in general insurance premiums, and staff training and professional development costs. This budget also

includes allowances for general office supplies, technology systems and applications, hauling services, and program administration.

Outside Services (\$4.6 million): This category represents approximately 14% of the FY22/23 Operating Budget and includes items such as temporary, legal, and professional services. Outside Services increased 12% (\$0.5 million) over last year for planned organizational improvement initiatives, including Munis Enterprise Resource Planning enhancements, Capital Facilities Capacity Charges study, regulatory compliance support services, confined space rescue standby services, COVID-19 testing services, and updates to District standards in FY22/23.

**Capital Expenses** of \$10.8 million for FY22/23 include expenses to build or acquire new capital assets, replace existing assets, or rehabilitate existing assets to extend the useful life. Details of these expenses can be found in the 5-Year CIP, which is presented later in this budget document.

**Debt Service** includes the principal and interest payments for the District's outstanding loans. Debt service is approximately \$1.3 million, which is a remains constant from FY 21/22. A detailed breakdown of debt related activities can be found in Section 4.

# Section 2. Financial Structure, Policies, and Processes

# Organization

The District is governed by a three-member Board with one member appointed to represent each zone, including a designated councilmember from the City of Pittsburg, the Mayor of the City of Antioch (or designee), and the Contra Costa County Board of Supervisors member representing the unincorporated Bay Point community. The District is managed by a General Manager.

The Financial Auditor and Legal Counsel for the District are contracted services. These functions report directly to the Board. All other functions report directly to the General Manager. The District is organized into four departments—Resource Recovery Services, Engineering Services, Business Services, and Administration. The first three are headed by a Department Director. The fourth department includes the General Manager's Office, the Board, and Administration. There are several divisions under each Department Director, as described below.

- Resource Recovery Services includes those divisions associated with operations and maintenance, safety, and overseeing regulatory compliance. They include the following functions:
  - Collections includes preventive and corrective maintenance of the Bay Point collection system.
  - Laboratory/Laboratory Pretreatment includes all regulatory compliance and reporting functions, including the laboratory, pretreatment, and regulatory reporting. Ensures the District's permitted businesses and industrial customers comply with all applicable pretreatment and requirements. Ensures WWTP effluent meets all water quality standards and evaluates WWTP operations to ensure compliance with all air pollution control standards. Develops and implements new programs as mandated by legislation and/or policy monitors.
  - **Maintenance** includes the preventive and corrective maintenance of all mechanical, electrical, and instrumentation equipment. Maintains the WWTP, wastewater collection and conveyance systems (including pumping stations), RWF and recycled water distribution system, and the buildings and grounds at the District's facility in Antioch.
  - **Operations** includes operation of the wastewater pumping stations, WWTP, and RWF.
  - **Recycled Water** includes coordination and oversight of RWF and distribution systems.
  - Safety includes primary objective to reduce injuries, accidents, and environmental impact. This division oversees and administers the District's comprehensive occupational health and safety program; manages the emergency preparedness and response programs; and ensures compliance with federal, state, and local safety requirements and regulations. It also monitors and maintains compliance with industry standards, oversees training, workplace evaluation, incident response and hazardous materials management, and manages regulatory information.

- Engineering Services includes those divisions associated with planning and implementing capital projects and asset management, construction inspection and overseeing government affairs and HHW. They include the following functions:
  - **Engineering** includes development review, capital project management, project design/engineering, and inspection.
  - **Government Affairs** includes the funding for and administration of agreements for capital programs and external activities. Also includes the administration of District coalition efforts.
  - **Household Hazardous Waste**, in support of state regulations and the District's Pollution Prevention program, includes the operation of the DHHWCF and regional program in partnership with the cities of Antioch, Brentwood, Oakley and Pittsburg, and Contra Costa County.
- **Business Services** includes finance and accounting services, human resources and risk management, information technology (IT), and public information.
  - **Finance** includes District financial management functions of the general ledger, budgeting, accounts payable, accounts receivable, fiscal reporting, and payroll.
  - **Human Resources/Risk Management** includes the management of all programs and services related to personnel, employee/labor relations, training, claims, insurance, and employee benefits. In addition, Human Resources manages risks to protect the District from loss or damage to its personnel and assets.
  - **IT** includes operating and maintaining hardware, software, communications, and cloud services, as well as protecting the District from cybersecurity threats.
  - **Public Information** includes media relations, ratepayer communications, stakeholder engagement, community outreach, and student educational programming.
  - **Purchasing** includes procurement management and warehouse and inventory management.
- Administration includes support functions for Board meetings and the administrative support for the District.

The Delta Diablo Organization Chart is presented in Figure 3 and includes a graphical representation of the District's fund structure. This figure is followed by a summary of Budgeted Positions as of July 1, 2022 in Table 2. This table shows a five-year comparison of budget positions for the prior year, the current year, and the new budget year.

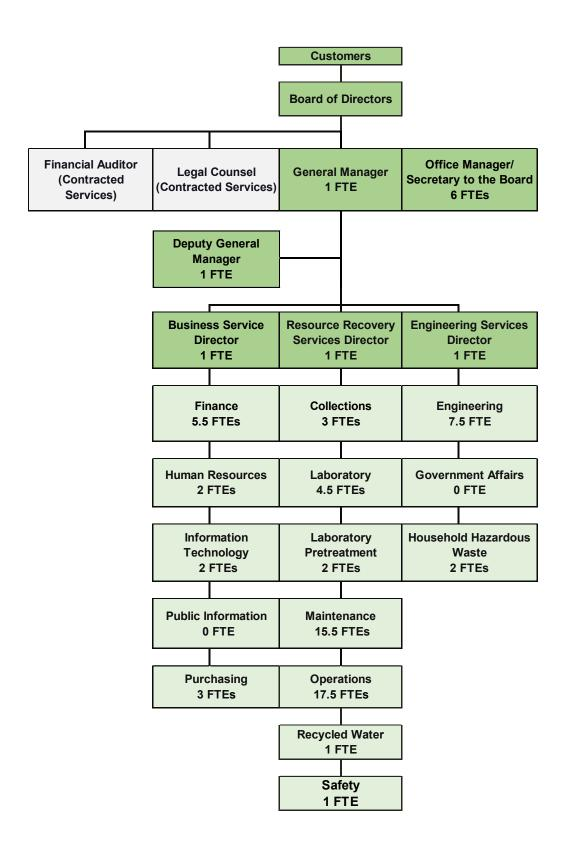


Figure 3 – Delta Diablo Organization Chart

Table 2 – Budgeted Positions by Fiscal Year

Department/Division/Position	FY18/19	FY19/20	FY20/21	FY21/22	FY 22/23
(excluding Board Members)					
Administration	4	4	4	4	4
General Manager	1	1	1	1	1
Deputy General Manager	1	0	0	0	1
Office Manager/Secretary to the Board	1	1	1	1	1
Senior Administrative Assistant	1	1	1	1	1
Administrative Assistant II/III	5	5	5	4	4
Administration	9	8	8	7	8
Business Services Department					
Business Services Director	1	1	1	1	1
Finance					
Finance Manager	1	1	1	1	1
Senior Accountant	1	1	1	1	1
Accounting Technician	3	3	3	3	3
Finance Professional/ Retired Annuitant (Temp)	0	0	0	0.5	0.5
Human Resources					
Human Resource Manager and Risk Manager	1	1	1	1	1
Human Resource Analyst II	1	1	1	1	1
Information Technology					
Information Technology Manager	1	1	1	1	1
Computer Analyst	1	1	1	1	1
Public Information					
Public Information Manager	1	1	1	0	0
Purchasing					
Purchasing Manager/Supervisor	0	1	1	1	1
Buyer	1	0	0	0	0
Warehouse Technician I/II <sup>2</sup>	0	0	2	2	2
Business Services Department	12	12	14	13.5	13.5
Engineering Services Department					
Engineering Services Director/District Engineer	1	1	1	1	1
Engineering					
Senior Engineer	1	1	1	1	1
Associate Engineer <sup>1,4</sup>	3	3	3	3	3
Junior Engineer, Assistant Engineer <sup>1,4</sup>	1	1	2	2	2
Engineering Technician I <sup>1</sup>	1	1	0	0	0
Construction Inspector	1	1	1	1	1
Student Intern	0	0	0	0.5	0.5
Government Affairs					
Government Affairs Manager	1	1	1	1	0
Household Hazardous Waste					
Environmental Programs Manager	1	1	1	1	1
Household Hazardous Waste Technician III	1	1	1	1	1
Engineering Services Department	11	11	11	11.5	10.5

Department/Division/Position (excluding Board Members)	FY18/19	FY19/20	FY20/21	FY21/22	FY 22/23
Resource Recovery Services Department					
Resource Recovery Services Director	1	1	1	1	1
Collections					
Collection Systems Worker I/II	2	2	2	2	2
Collection Systems Worker III	1	1	1	1	1
Laboratory					
Laboratory Manager	1	1	1	1	1
Chemist I/II	2	2	2	2	2
Chemist III	1	1	1	1	1
Intern (Co-op Student)	0.5	0.5	0.5	0.5	0.5
Laboratory Pretreatment					
Environmental Compliance Specialist II	2	2	2	2	2
Maintenance					
Maintenance Manager	1	1	1	1	1
Maintenance Supervisor	1	1	1	1	1
Control Systems Specialist	1	1	1	1	1
Electrical/Instrumentation Technician I/II	2	2	2	2	2
Electrical/Instrumentation Technician III	1	1	1	1	1
Maintenance Mechanic I/II	7	7	7	6	6
Maintenance Mechanic I/II	1	0	0	0	0
Maintenance Mechanic III	2	1	1	1	1
Planner/Scheduler	0	1	1	1	1
Maintenance Worker	1	1	1	1	1
Warehouse Technician I/II <sup>2</sup>	2	2	0	0	0
Intern (Co-op Student) <sup>3</sup>	0	0	0.5	0.5	0.5
Operations					
Operations Manager	1	1	1	1	1
Operations Supervisor	1	1	1	1	1
Wastewater Treatment Plant Operator I/II	8	8	8	9	9
Wastewater Treatment Plant Operator III	3	3	3	3	3
Senior Wastewater Treatment Plant Operator IV/V	4	4	4	3	3
Operations Construction Coordinator/Retired Annuitant (Temp)	0	0	0	0.5	0.5
Recycled Water					
Recycled Water Program Coordinator	1	1	1	1	1
Safety					
Safety Manager	1	1	1	1	1
Resource Recovery Services Department	48.5	47.5	46.0	45.5	45.5
Total Budgeted Positions	80.5	78.5	79.0	77.5	77.5

<sup>&</sup>lt;sup>1</sup>Associate Engineer and Engineering Technician I retirements in FY19/20. Filling behind with Junior and/or Assistant Engineer levels
<sup>2</sup>Positions transferred from Resource Recovery to Business Services
<sup>3</sup> Maintenance Intern (LMC PTEC/ETEC Program - 20 hours per week)
<sup>4</sup>Assistant Engineer promoted to Associate Engineer in FY19/20

# Fund Descriptions and Fund Structure

The District uses six enterprise funds to account for separate business-type activities. The funds are segregated with the intent that resources in the fund are used exclusively for the purpose for which they were collected including payment of debt service and capital needs. Figure 4 below shows the separate funds for Wastewater, Wastewater Expansion, Recycled Water, Household Hazardous Waste, Street Sweeping and Bay Point Collections. The District breaks these funds out further into sub-funds for accounting and budgeting purposes (as shown in Figure 4). When comparing the budget to financial statements these sub-funds are rolled back together for reporting. Functions of sub-funds are described following Figure 4.

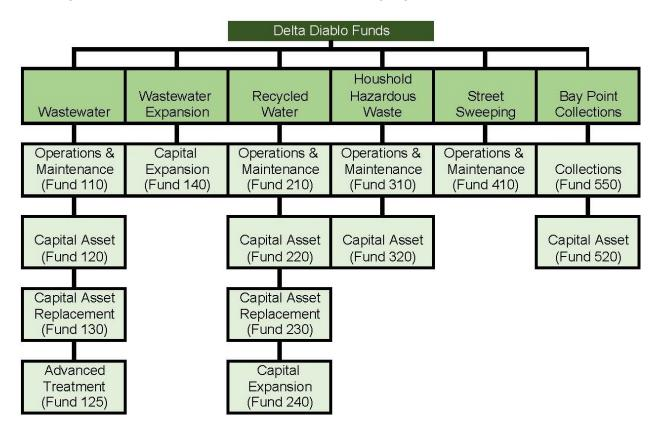


Figure 4 – Delta Diablo Funds

**Operations and Maintenance (O&M) Funds:** The respective Wastewater (regional wastewater conveyance and treatment), HHW, Recycled Water, and Bay Point Collections Funds provide for operations and maintenance costs. Primary funding is from applicable service charges. Bay Point ratepayers, however, are charged an additional component in the SSC revenues to provide for the added service to maintain their collection system. The Street Sweeping (SS) Operations & Maintenance Fund provides for street sweeping services throughout the District's 54 square mile service area. A flat service fee per customer is charged based on the frequency of sweeping service provided in their area. Primary funding is from applicable service charges.

**Capital Asset (CA) Funds:** The Wastewater, Recycled Water, and HHW Funds ensure that adequate resources are available to fund new capital projects (not related to growth) and to provide debt service for debt which the Board has allocated to these funds. Expenses are non-linear. Reserves in these funds grow in anticipation of large future expenditures and will be depleted as

projects are completed. Primary funding is from applicable service charges and may include other funding sources such as grants and loans.

Capital Asset Replacement (CAR) Funds: The respective Wastewater, Recycled Water, and Bay Point Collections Funds ensure that adequate resources are available to fund replacements, improvements and major refurbishments to existing capital assets and to provide debt service for debt which the Board has allocated to this fund. Reserves will grow in anticipation of large future expenditures and will be depleted as projects are completed. Primary funding is from applicable service charges and may be include other funding sources such as grants and loans.

**Advanced Treatment (AT) Fund:** This fund is designed to minimize significant future rate increases by providing dedicated funding to meet a future, more stringent regulatory requirement for advanced wastewater treatment. Primary funding is from SSCs and may be include other funding sources such as grants and loans. The SSC rate component has been suspended based on a revised implementation schedule and capital cost estimate.

**Expansion (WW Exp) Funds:** The respective Wastewater and Recycled Water Funds provide for wastewater treatment capacity for new development. The funding is provided through CFCCs collected when new or expanded development occurs. Pursuant to California Government Code §66013 (c), the District maintains this separate capital facilities fund for the charges in a manner to avoid any commingling with other monies of the District. For Recycled Water, revenues collected are remitted to Calpine pursuant to District Ordinance 103.

## Basis of Accounting and Budgeting

The District's basis of accounting for budgetary purposes generally conforms with the generally accepted accounting principles (GAAP). Financial statements are presented as an enterprise fund. Enterprise funds are used to account for operations that are financed and operated in a manner similar to private business enterprises – where the intent of the governing body is that the costs of providing services to the general public on a continuing basis be financed or recovered primarily through user charges.

As the District's financials are accounted for as an enterprise fund, the budget is prepared generally based on the full accrual basis of accounting. Revenues are recognized when earned and costs are recognized when a liability is incurred. Exceptions are as follows: Depreciation and amortization are handled differently in financial reporting and budgetary reporting. In financial reporting, depreciation and amortization are included, and the repayment of the principal on debt is not reported as expenses. In budgetary reporting, depreciation and amortization are excluded, and the repayments of the principal on debt as expenditures are included.

## **Budget Process**

The annual budget process begins each year with a review of expenditures to determine how well the budget plan is working. Unanticipated expenses are identified, and revenue and expenditure patterns are analyzed. With this information, the operational budget directions are provided to staff and line-item proposals are developed. For the capital budget, the Senior Engineer works with department managers to update the 5-year CIP. Operational budget line-item proposals are reviewed by each respective department's Director and the Business Services Director prior to submittal to the General Manager for final review. Changes are made as appropriate throughout the review process.

The key assumptions for the proposed operating budget and the proposed CIP are provided to the Finance Committee, a subcommittee of the Board, who reviews, comments, and makes recommendations to the full Board.

Key budget assumptions and the CIP are presented to the Board for consideration. A CIP Public Hearing is held to seek input from interested stakeholders and the general public. The Board can direct staff to make changes to the key budget assumptions. All changes are then compiled and presented to the Board for final adoption of the budget.

## FY22/23 Budget Development Calendar

January 2022	Budget kickoff meeting with District management is held and budget directions
	provided to staff.

**Jan – April** Staff develops proposed Operating Budget and 5-year CIP.

**May 4, 2022** Finance Committee reviews key assumptions for proposed FY22/23 Operating Budget and draft 5-year CIP.

May 11, 2022 Board receives report on key assumptions for proposed FY22/23 Operating Budget. Board receives presentation on draft 5-year CIP. Board sets Public Hearing for June 22, 2022 to consider approval of 5-year CIP.

June 22, 2022 Board adopts a resolution approving 5-year CIP after Public Hearing.

June 22, 2022 Board considers FY22/23 Budget.

## **Budgetary Levels of Control**

Board Resolution 6/2001, Establishing Operating Authorities and Modifying Procedures Related to District Fund Accounting, directs that formal budget integration be employed as a management control device throughout the year and outlines the Board and General Manager's authority to implement and amend the budget as follows:

- 1. The General Manager shall each year prior to June 30, submit to the Board a proposed budget balancing revenues and expenditures for each of the District's program funds.
- 2. The Board shall consider and adopt no later than the first meeting of July the budget for that fiscal year.
- 3. Formal budget integration shall be employed as a management control device throughout the year.
- 4. The Board shall retain the authority for the following:
  - a) Approval of program transactions and transfers not specifically included below.
  - b) Write-off of uncollectible receivables and unusable inventory.
  - c) Final approval of carry forward items into the new fiscal year from a previous year.
  - d) Establishment, combination or elimination of program funds in the District accounting system.
  - e) Non-recurring transfers made in compliance with special statues or ordinances which do not qualify as revenues or expenditures to the receiving or disbursing funds.
  - f) Approval of the District budget and any revisions thereto during the fiscal year.
  - g) Approval of the District audit.

- h) Execute agreements for budgeted services and supplies exceeding \$100,000 annually to operate and maintain the District's Wastewater Treatment facilities, Recycled Water facilities and Household Hazardous Waste facilities.
- i) Transfer of cash or assets between operating funds, projects or budgets.
- j) Disposal of fixed assets.
- k) Approval of monthly financial and investment reports.
- I) Approval of increases in expenditures for department budgets in the general fund and for project budgets in other funds.
- m) Annual review and approval of a District investment policy.
- n) Authorization of long-term obligations on behalf of the District from one or more programs or funds of the District.
- 5. The General Manager shall have the following authorities, to the extent permitted by law:
  - a) Prepare and implement the budget after Board adoption.
  - b) Reallocate funds between line items in individual department budgets and projects that do not result in an increase in the approved budget.
  - c) Approve contracts, agreements and expenditures up to \$35,000 for items previously approved by the Board in the budget or the Capital Improvement Program.
  - d) Execute agreements for budgeted services and supplies agreements and purchase orders under \$100,000 annually to operate and maintain the District's Wastewater Treatment facilities, Recycled Water facilities and Household Hazardous Waste facilities.
  - e) Approve Progress Payments on all Board approved contracts and obligations.
  - f) Carry forward funds into new fiscal year from the previous year for budgeted, committed and/or planned expenses.
  - g) Transfer funds for investment purposes between funds and investment institutions based upon Board investment policy.
  - h) Distribute interest from investment to the funds based upon appropriate Board policy.
  - Implement policies and procedures adopted by the Board of Directors.
  - j) Settle General Liability and Workers' Compensation claims less than \$35,000.
  - k) Establish accounts and methods to properly account and manage District funds in accordance with established District policies and procedures and/or standard government accounting practice.
  - I) Except in the event of calamities as prescribed by Public Contracts Code § 20783, sign unbudgeted agreements/contracts on behalf of the District up to \$35,000 consistent with Board philosophy and direction and subject to a monthly report to the Board of all agreements/contracts signed during the previous month.
  - m) In accordance with Resolution 3/96, approve Change Orders to construction contracts.

- n) Manage long-term debt obligations based upon the approved contracts and obligations by the Board.
- o) Execute and/or accept easements, offers of dedication and right-of-way documents and/or drawings for the District.
- p) Negotiate and execute contractual agreements regarding recycled water matters and issues which have been previously presented to the Board and for which they have issued general direction after confirmation from the Recycling Ad Hoc Committee prior to finalization.
- q) Issue requests for qualifications, proposals, construction bids for contracts or construction projects included in the budget or Capital Improvement Program.
- r) Prepare and circulate Initial Studies, Notices of Intent and set hearing dates as required under CEQA.
- s) Circulate Capital Improvement Program (CIP) to planning agencies for review and findings on consistency between District CIP and agency's General or Specific plans.

## Financial Planning Policies

The District has financial policies that set forth guidelines to maintain accountability and control over operating revenue and expenses, ensure proper appropriation of reserves and restricted funds, and proactively address the rising costs of pension and other post-employment benefits.

*Investments*: Annually, the Board adopts an Investment Policy pursuant to California Government Code, Sections 53600 et seq. The investment of idle funds is delegated by the Board to the General Manager, who assumes full responsibility for investment program transactions. Investment Policy objectives include safety, liquidity, yield, and diversity. The District's investments comply with the adopted Investment Policy.

#### Reserves

- Economic Reserves: Maintaining sufficient economic reserves is an essential part of the District's ability to ensure reliable and cost-effective services now and in the future. The District has established a policy to maintain a minimum reserve balance of 40 percent of annual budgeted operating expenditures in the Regional Treatment and Conveyance (Wastewater O&M) Fund. In addition, all fund balances are considered in the longer 5-year financial plan. A number of these funds are designated to support multiple District services (beyond wastewater operations) and are constrained as to their use, applicability, and consideration as "available cash." Maintaining economic reserves supports the District's efforts to meet unanticipated operating costs, continue services during unforeseen economic events and emergencies, and address other urgent and/or unusual items. Future capital planning and associated capital fund balances are a cost of current service, because current service does not just include providing wastewater conveyance and treatment service today, but also ensuring ongoing, reliable service into the future.
- AT Reserves: The District has modified its original approach to collecting revenues for the AT Fund, which was proactively established in 2011 to avoid sharp rate increases to customers due to implementation of nutrient removal upgrades at the District's WWTP. In

recent years, the District has successfully collaborated with regulators, the scientific community, and other Bay Area Clean Water Agencies members to focus on nutrient impact analyses and water quality modeling in San Francisco Bay rather than the future imposition of regional nutrient removal permit limits. The key outcome of this collaborative effort has been an approximate 10-year extension in the originally anticipated implementation timeline. In response to the implementation timeline extension, the Board has taken actions to reduce and eliminate planned AT Fund SSC component increases in June 2018 and June 2019, respectively. As presented at the Board Meeting on March 11, 2020, in addition to the timeline extension, staff has estimated that the initial capital cost for nutrient management is lower than originally anticipated and will most likely be combined with a secondary treatment capacity plant expansion. Based on this new information and the anticipated timeline for using these funds, the District suspended collection of the AT Fund SSC component beginning in FY20/21, which has allowed staff to increase revenue to support capital investment needs.

**OPEB Trust Funding:** Following acceptance of each fiscal year's audited financial statements for the District, the Board makes a determination as to how much of that year's remaining Actuarially Determined Contribution (ADC) (formerly Annual Required Contributions or ARC) will be funded by the District and deposited into the OPEB trust fund from all or part of the following sources in the hierarchical order listed below: 1) unanticipated revenue streams, 2) wastewater service charge revenues exceeding planned levels for the prior fiscal year, 3) unused wastewater operating contingency funds from the prior fiscal year, 4) wastewater operating budget savings from the prior fiscal year, 5) ad valorem tax revenues, and 6) wastewater general fund.

**Pension Benefits Trust Funding:** The District's intent is to set aside additional funds in a separate, qualified trust fund that may be directed to CalPERS and/or CCCERA in the future. Annual budgeted amounts are contributed following budget adoption. Upon fully funding the OPEB Trust Fund, those funding sources previously discussed shall be redirected to pension benefit trust funding, provided the OPEB trust funds remains fully funded.

A complete set of the District's Financial Policies are included in Appendix A.

This page intentionally left blank.



## Section 3. Financial Summaries

### Consolidated Financial Schedule

The District's Consolidated Financial Schedule is presented in Table 3. It includes major funding sources/revenues and the use of funds/expenditures, as well as other financing sources and uses, to provide an overview of the total resources budgeted by the District for the Budget FY20/21, Actual FY20/21, Budget FY21/22, Projected FY21/22, and Proposed FY22/23. The % Difference from FY22/23 to FY21/22 is shown for comparison.

Table 3 - FY22/23 Consolidated Financial Schedule

Funding Sources/Use of Funds												
Category	Budget FY20/21	Actual FY20/21	Budget FY21/22	Projected FY21/22	Proposed Budget FY22/23	% Difference FY23 to FY22 Budget						
Sources of												
Funds/Revenues	****	44.4.	****	4								
Service Charges	\$32,723,671	\$34,359,163	\$34,750,104	\$37,000,879	\$36,736,672	6%						
Capacity Charges	1,842,464	6,757,343	1,842,464	2,363,007	1,842,464	0%						
Street Sweeping	649,115	657,460	650,000	643,125	650,000	0%						
Household Hazardous Waste	494,087	552,305	554,400	554,358	554,400	0%						
Recycled Water	3,802,371	3,850,494	3,719,963	3,541,139	3,719,963	0%						
Property Taxes	2,000,000	3,449,560	3,000,000	3,436,269	3,000,000	0%						
Utility Rebate	200,000	246,908	200,000	249,668	200,000	0%						
Interest Income	593,356	241,502	315,127	172,373	208,703	-34%						
Discharge Permits & Fees Overhead	250,000	140,700	250,000	96,285	250,000	0%						
(From Capital Projects)	700.000	1,305,770	700,000	461,890	700,000	0%						
Miscellaneous	200,000	147,624	200,000	266,915	200,000	0%						
Other Finance Sources	-	360,332	-	-	-	0%						
Subtotal Sources of Funds/Revenues	43,455,064	52,069,161	46,182,058	48,785,909	48,062,202	4%						
Loans	3.500.000	10,815,263	4,500,000	2.746.619	-	-100%						
Total Source of Funds/Revenues	46,955,064	62,884,424	50,682,058	51,532,528	48,062,202	-5%						
Use of Funds/Expenditures												
Salaries & Wages	10,183,025	9,730,546	9,988,532	9,417,423	10,536,091	5%						
Employee Benefits	6,875,551	6,500,396	7,197,566	6,055,259	7,480,256	4%						
Chemicals	1,725,750	1,478,113	1,746,008	1,572,000	2,192,900	26%						
Office and Operating Expense	3,265,410	2,945,540	3,311,360	3,077,550	3,421,793	3%						
Outside Services	4,389,806	3,110,734	4,072,429	3,641,310	4,576,685	12%						
Program Costs (Overhead)	400,000	31,715	410,000	538,974	630,000	54%						
Utilities (Overnead)	1,946,139	2,045,451	2,299,661	2,437,148	2,547,727	11%						
Contingency Allowance	500,000	2,010,101	310,000	169,000	300,000	-3%						
Operating before Debt and Capital	29,285,681	25,842,495	29,335,556	26,908,664	31,685,452	8%						
Debt Service	1,190,769	1,160,565	1,336,324	1,334,316	1,322,535	-1%						
Operating before Capital	30,476,450	27,003,060	30,671,880	28,242,980	33,007,987	8%						
Capital Improvements	16,650,000	23,478,944	12,890,000	9,576,726	10,760,000	-17%						
Total Use of Funds/Expenditures	47,126,450	50,482,004	43,561,880	37,819,706	43,767,987	0%						
CONTRIBUTION/(USE) of RESERVES	\$(171,386)	\$12,402,420	\$7,120,178	\$13,712,822	\$4,294,214	N/A						

This page intentionally left blank.



## Fund Equity

The District's Fund Equity is presented in Table 4 and includes the proposed FY22/23 Budget for all major funds, by major category. *Table 4 – Fund Equity Summary* 

	OPERATIONS & MAINTENANCE	CAPITAL ASSET	ADVANCED TREATMENT	CAPITAL ASSET REPLACEMENT	WASTEWATER EXPANSION	RECYCLED WATER	HOUSEHOLD HAZARDOUS WASTE	STREET SWEEPING	BAY POINT	All Funds Total
SOURCE OF FUNDS/REVENUES										
Capital Facilities Capacity Charges					\$1,840,000	\$2,464				\$1,842,464
Sewer Service Charges										
Street Sweeping Charges	\$20,939,903			\$14,694,669					\$1,102,100	36,736,672
Household Hazardous Waste								\$650,000		650,000
Property Taxes							\$554,400			554,400
Utility Rebates (from Calpine)				3,000,000						3,000,000
Interest Income	200,000									200,000
Discharge Permits & Fees	45,248	9,607	46,119	20,029	206	62,459	9,103	2,771	13,159	208,703
Overhead (from Capital Projects)	250,000									250,000
Miscellaneous	700,000									700,000
Recycled Water Charges	200,000									200,000
TOTAL REVENUES	\$22,335,151	\$9,607	\$46,119	\$17,714,698	\$1,840,206	\$3,784,886	\$563,503	\$652,771	\$1,115,259	\$48,062,202
OTHER FINANCING SOURCES										
Loans and/or Other Financing Sources										-
Transfers In/(Out)	-393,300						393,300			-
Interfund Loan										-
TOTAL OTHER FINANCING SOURCES	-393,300						393,300			-
TOTAL SOURCE OF FUNDS/REVENUES	\$21,941,851	\$9,607	\$46,119	\$17,714,698	\$1,840,206	\$3,784,886	\$956,803	\$652,771	\$1,115,259	\$48,062,202
USE OF FUNDS/EXPENDITURES										
OPERATING										
Salaries and Wages	\$9,512,741					\$538,846	\$141,271		\$343,233	\$10,536,091
Benefits	6,653,101					368,529	130,811		327,815	7,480,256
Chemicals	1,285,300					907,600				2,192,900
Office and Operating Expense	3,047,298					295,194	68,601		10,700	3,421,793
Outside Services	3,029,902					37,900	696,358	756,525	56,000	4,576,685
Program Costs (Overhead)						630,000				630,000
Utilities	1,990,601					556,200	926			2,547,727
Contingency Allowance	300,000									300,000
TOTAL OPERATING EXPENDITURES	\$25,818,943	\$-	\$-	\$-	\$-	\$3,334,269	\$1,037,135	\$756,525	\$737,748	\$31,685,452
CAPITAL IMPROVEMENT PROJECTS										
Debt Service		150,190		763,169	127,632				281,545	1,332,535
Capital Projects		50,000		10,435,000		150,000	25,000		100,000	10,760,000
TOTAL CAPITAL EXPENDITURES	\$-	\$200,190	\$-	\$11,198,169	\$127,632	\$150,000	\$25,000	\$-	\$381,545	\$12,082,535
TOTAL USE OF FUNDS/EXPENDITURES	25,818,943	200,190	-	11,198,169	127,632	3,484,269	1,062,967	756,525	1,119,293	43,767,987
CONTRIBUTION/(USE) of RESERVES	-3,877,092	-190,582	46,119	6,516,530	1,712,575	300,617	-106,164	-103,754	-4,034	4,294,214
		-			-					
FY22/23 Estimated Beginning Fund Equity	23,373,104	3,635,164	19,680,238	21,431,500	8,018,822	7,212,365	216,257	1,148,327	6,259,271	90,975,049
FY22/23 Estimated Ending Fund Equity	\$19,496,012	\$3,444,582	\$19,726,357	\$27,948,030	\$9,731,397	\$7,512,983	\$110,093	\$1,044,573	\$6,255,237	\$95,269,263

## This page intentionally left blank.



## Section 4. Capital and Debt

## Capital

The FY22/23-FY26/27 CIP provides the financial plan for use of various District financial resources for acquisition, planning, design, and construction of major capital improvements within the District's facilities for the Wastewater, Recycled Water, Bay Point Collections, and HHW programs. This section summarizes the financial plan for major capital projects required to meet District infrastructure investment needs. The CIP reflects long-range capital planning efforts by identifying specific projects, the timing of expenditures, and the estimated impact on future operating budgets.

#### **Definition of Capital Expenditures**

Capital expenditures, or capital outlays, are cash outlays by the District that result in the acquisition or construction of a capital asset. A capital asset is any asset of significant value (over \$5,000) that has a useful life of over one year. Examples include land, buildings, machinery, vehicles, and equipment. All capital assets acquired or constructed are included in the CIP. Land is always considered a capital asset, regardless of value.

A capital project is usually considered a one-time expenditure that may or may not be funded over several years. The District adopts a 5-year CIP to identify funding needs for multiyear projects and inform future long-term financial plans and rate-setting processes. By presenting the CIP in this format, the Board provides staff with appropriations and an expectation of when projects are to be completed. It also provides staff with a planning tool to help procure resources necessary to meet the expectations of the public and the Board.

## **Program Description**

The FY22/23-FY26/27 CIP guides planning, design, construction, and financing of prioritized capital projects in the District's wastewater conveyance, collection, and treatment systems and recycled water system. These critical projects are necessary to ensure the continued effective and reliable operation of existing infrastructure, address future service needs, and meet current and future regulatory requirements. The 5-year CIP is updated annually to reflect current priorities, address new project needs, and adjust estimated project costs and implementation schedules. In addition, this process assists in identifying long-term financial and resource needs and budget appropriations required to support project implementation at the start of each fiscal year. The 5-year CIP was considered in developing both the SSCs for FY22/23 and the 5-year SSC forecast.

Supporting documentation used during CIP development includes city collection system master plans and detailed master plans prepared by the District for its wastewater treatment, recycled water, and conveyance system facilities. The District completed a Conveyance System Master Plan update in April 2010 and a Recycled Water Master Plan in August 2013 and is currently completing preparation of a Resource Recovery Facility Master Plan (RRFMP) that will supersede the District's 2011 Treatment Plant Master Plan. District staff coordinated with planning agencies in the District's service area (i.e., the cities of Antioch and Pittsburg, and Contra Costa County) to ensure that recommended projects in the CIP are consistent with the respective agency's applicable specific and general plans.

The FY22/23-FY26/27 CIP includes a total of approximately \$135.9 million in prioritized capital improvements that address significant changes to existing projects, as well as addition of new priorities. Key CIP highlights include the following:

- Addressing New Infrastructure Needs: As a result of the RRFMP condition assessment findings, 7 new projects were added to the CIP with an estimated total project cost of \$3.0 million, including \$0.3 million for the RWF Condition Assessment Project and \$0.3 million for the Arc Flash Study, both of which will inform future infrastructure renewal needs.
- Investing in Existing Wastewater Infrastructure Renewal: Approximately 78% of the CIP total is allocated to support rehabilitation and/or replacement of existing critical wastewater infrastructure, including Antioch Pump Station and Conveyance System Improvements (\$17.6 million), WWTP Electrical Switchgear Replacement (\$5.0 million), WWTP Cogeneration System Improvements (\$4.9 million), Bridgehead Pipeline Replacement (\$0.7 million), and Manhole, Gravity Interceptor, and Easement Road Improvements (\$0.5 million).
- <u>CIP Prioritization:</u> To support incorporation of new projects, staff worked to prioritize and defer implementation of previously identified projects.
- Cash Funding Maximization: Despite the significant increase in the magnitude of the proposed 5-year CIP (\$135.9 million compared to \$127 million for the current 5-year CIP), staff has worked to ensure the lowest overall cost to ratepayers by maximizing cash funding versus issuing debt. The planned funding approach for the proposed 5-year CIP includes 78% cash funding (versus 74% for the current CIP), which incorporates a 50% debt financing assumption for the \$60.0 million Secondary Process Improvements Project.
- Ensuring Integrity of Bay Point Collection System: The District owns and operates 43 miles
  of gravity sewers in Bay Point. The CIP includes \$3.5 million to support inspection, repair,
  and rehabilitation of prioritized segments over the next five years.
- Planning for the Future: The proposed 5-year CIP includes \$1.8 million for various master planning efforts to identify near- and long-term strategies, needs, and priorities associated with specific focus area, including electrical systems (\$0.3 million in FY24/25), supervisory control and data acquisition (SCADA) systems (\$0.5 million in FY23/24), biosolids management (\$0.4 million in FY25/26), and recycled water (\$0.3 million FY23/24).

#### FY22/23-FY26/27 CIP Budget Documents

A description of key documents providing more detailed information regarding the 5-year CIP is provided below. Capital projects in these documents are generally organized by District fund (refer to Section 2 for detailed descriptions of each District fund).

• <u>CIP Program Summary</u>: The schedule summarizes the available budget from prior appropriations, the anticipated budget for each fiscal year, the 5-year total budget, and the budget distribution among District funds for each capital project in the 5-year CIP. As shown in Table 5, most of the capital expenditures are focused on rehabilitation and replacement of existing assets in both FY22/23 (98.5%) and the 5-year CIP. Key asset renewal and replacement projects in FY22/23 include the WWTP Electrical Switchgear Replacement (\$5.0 million), Cogeneration System Improvements (\$0.1 million), Bridgehead Pipeline Replacement (\$0.7 million) and, Manhole, Gravity Interceptor, and Easement Road Improvements (\$0.5 million).

- <u>FY22/23 CIP Project Descriptions</u>: This document summarizes the project scope, identifies
  the FY22/23 project budget and the total project budget, and serves as a consolidated
  reference for active capital projects.
- <u>Detailed Project Descriptions</u>: Each significant capital project has a dedicated planning level document that describes its scope, schedule, budget, risk assessment, funding type and source(s), inter-relationship to other capital projects, and other information to adequately justify the project need and timing.

Table 5 – FY22/23-FY26/27 CIP Totals by District Fund\*

Fund	FY22/23 Budget (\$M)	% of FY22/23 Total	5-Year CIP Total <sup>1</sup> (\$M)	% of 5-Year CIP Total
Wastewater				
Capital Asset	\$0.1	0.4%	\$2.4	1.8%
Capital Asset Replacement	10.1	93.9	105.4	77.5
Expansion	0.1	1.3	13.1	9.6
Advanced Treatment	0.0	0.3	4.2	3.1
Recycled Water				
Capital Asset	0.1	0.5	1.6	1.2
Capital Asset Replacement	0.1	0.9	4.3	3.2
Expansion	0.0	0.0	0.2	0.1
Bay Point Collection	0.3	2.4	4.2	3.1
Household Hazardous Waste	0.0	0.3	0.5	0.4
Total	\$10.8M	100%	\$135.9M	100%

<sup>\*</sup>Detail funding distribution is shown on Table 6 and uses % shown for projects.

<sup>1)</sup> Includes \$7.6 million in estimated carryovers

This page intentionally left blank.



Table 6 – FY22/23-FY26/27 CIP Summary

										FY22/23	FY23/24	FY24/25	FY25/26	FY26/27				Fun	d Distr	bution		
					Adjusted			Projected	Estimated									T				
Page	Project Name	Project No.	Lead Dept	Total Approved Budget	Budget FY20/21 to FY21/22	Approved Budget FY21/22	Total FY21/22 Budget Appropriation	FY21/22 Cash Flow (as of Apr)	Carryover Budget FY21/22 to FY22/23	Anticipated Budget	Anticipated Budget	Anticipated Budget	Anticipated Budget	Anticipated Budget	5-Year Total Budget	CA C	W W		CA		RW B Exp Co	
Waster	vater Capital Asset (Fund 120)																_					
Mour	Asset Management Program RWF & TP Intertie	19109 TBD	3 ES	\$750,000	\$250,000		\$250,000	\$150,000	\$100,000		\$250,000	\$250,000	\$300,000	\$1,200,000	\$500,000 \$1,500,000		$\perp$	$\perp$	丅	$\Box$	工	工
New	Conveyance and Treatment Systems Reliability Improvements	23107		\$50,000		\$25,000	\$25,000			\$50,000	\$50,000	\$50,000	\$50,000	\$50,000	\$1,500,000	100%	+	+	+	+	+	$+\!-\!$
	Wastewater Capit	al Asset F	und Total	\$800,000	\$250,000	\$25,000	\$275,000	\$150,000	\$100,000	\$50,000	\$300,000	\$300,000	\$350,000	\$1,250,000	\$2,250,000							
Waster	vater Capital Asset Replacement (Fund 130)																					
	Aboveground Fuel Storage Tank Rehabilitation Site Security Improvements	20113 TBA	1 ES	\$300,000 \$365,025			\$276,166 \$355,276	\$50,000	\$176,166 \$305,276	\$100,000 \$50,000	\$500,000				\$100,000 \$550,000		10% 10%	+	$\vdash$	$\vdash$	2	0% 10%
	Manhole, Gravity Interceptor, and Easement Road Improvements	21114	1 ES	\$1,000,000	\$229,462	\$770,000	\$999,462	\$150,000	\$849,462	\$500,000					\$500,000	7	10%		二	$\perp$	30	0%
<u> </u>	On-Site Fueling Station Replacement Pump Station Facilities Repair	19112 80008	1 ES 1 ES	\$650,000 \$14,318,914	\$363,391 \$577,428	\$100,000 \$300,000	\$463,391 \$877,428	\$150,000 \$650,000	\$313,391 \$227,428	\$450,000	\$150,000				\$600,000		00% 00%	+	+	+	+	+-'
	Treatment Plant Switchgear Replacement	17120	1 ES	\$7,201,305	\$1,964,736	\$3,000,000	\$4,964,736	\$4,000,000	\$964,736						\$5,000,000	10	096	$\perp$	=	ightharpoons	#	丰
$\vdash$	Unanticipated WW Treatment & Conveyance Infrastructure Repairs Remote Sites Connectivity Improvements	23109 TBA	1 ES		\$100,000	\$260,000	\$260,000 \$100,000	\$260,000 \$50,000	\$50,000	\$350,000 \$50,000	\$350,000	\$350,000	\$350,000	\$350,000	\$1,750,000 \$50,000		00% 00%	+	+	+	+	
	Digester No. 2 Repair	TBA	ES	\$200,000	\$200,000	\$200,000	\$400,000	\$200,000	\$200,000	400,000	\$200,000				\$200,000	10	00%		二	$\Box$	ightharpoons	=
$\vdash$	Digester Gas Handling and Compressors Replacement Cogen System Improvements	21119 TBA	ES ES	\$100,000	\$100,000	\$600,000 \$250,000	\$700,000 \$250,000	\$200,000 \$100,000	\$500,000 \$150,000	\$100,000	\$500,000 \$750,000	\$4,000,000			\$500,000 \$4,850,000		00% 00%	+	+-	+	+	+-
	Primary Clariflers Controls System Improvements	TBA	ES ES	F3 000 000	£307.005	\$150,000	\$150,000		\$150,000		\$350,000				\$350,000	10	00%	$\bot$	=	ightharpoons	二	=
	Bridgehead Temporary Pipeline Installation & Replacement Dewat Boller Replacement	21123 TBA	ES	\$3,800,000	\$307,905	\$2,300,000 \$300,000	\$2,607,905 \$300,000	\$2,000,000	\$607,905 \$300,000	\$700,000	\$100,000				\$700,000 \$100,000		00% 00%	+	+	+	+	+-
	Vactor Decant Facility	22121	ES			\$200,000	\$200,000	5400.000	\$200,000	5400.000			\$400,000		\$400,000		096	$\bot$	=	=	#	#
$\vdash$	Arcy Lane Junction Structure Rehabilitation Cathodic Protection Monitoring Program	22122 22124	ES ES			\$200,000 \$50,000	\$200,000 \$50,000	\$100,000	\$100,000	\$400,000 \$50,000	\$50,000	\$50,000	\$50,000	\$50,000	\$400,000 \$250,000		00% 00%	+	+	+	+	<del></del> -
	Secondary Process Improvements	22126	ES	\$100,000		\$500,000	\$500,000	\$150,000	\$350,000	\$500,000	\$9,000,000	\$25,000,000	\$25,000,000	550,000	\$59,500,000		18% 16	% 69	6	$\blacksquare$	=	
	Emergency Retention Basin Improvements IT Equipment Replacement	19110 23111	2 ES BS	\$100,000		\$50,000 \$50,000	\$50,000 \$50,000	\$50,000		\$500,000 \$50,000	\$450,000 \$50,000	\$50,000 \$400,000	\$50,000 \$50,000	\$50,000 \$50,000	\$1,100,000 \$600,000		00% 00%	+	+	+	+	$+\!-$
	Lab Equipment Replacement	23110 18114	RRS 1 RRS	\$25,000 \$746,855		\$25,000	\$25,000 \$200.000		\$150,000	\$25,000	\$25,000	\$25,000	\$25,000	\$25,000	\$125,000		X0%	$\perp$	=	10%	=	=
	SCADA Communication Network/PLC Processor Upgrade Vehicle Replacements	20117	RRS		\$437,712	\$100,000	\$537,712	\$537,712	\$150,000	\$150,000	\$150,000	\$150,000	\$150,000	\$150,000	\$750,000		076	+	+	10%	+	—
	Primary Service Water Filter Replacement CCT Service Water Pumps Replacement	TBA 22116	RRS RRS		\$100,000	\$50,000 \$150,000	\$150,000 \$150,000	\$150,000	\$150,000	\$150,000					\$150,000		00% 00%	$\perp$	=	$\blacksquare$	=	=
	TTF Odor Control Rehabilitation	TBA	RRS			\$100,000	\$100,000	\$100,000		\$100,000					\$100,000		096	+	+	+	$\pm$	$\pm$
New	Dewat Polymer Separation	TBA	RRS RRS							\$160,000 \$400,000	\$90,000				\$250,000 \$400,000		X096 X096	+	=	$\blacksquare$	=	=
New	Cogen System Repair POC Conduit and Generator Wiring Repair	TBA	ES				\$100,000	\$50,000	\$50,000	\$50,000					\$50,000	10	0%		士	$\pm \pm$	士	$\pm$
New	Camp Stoneman Interceptor Force Main Repair Primary Clarifiers 1 & 4 Drive Unit Replacement	TBA 22119	ES RRS			\$100,000	\$100,000	\$100,000		\$200,000 \$100,000					\$200,000 \$100,000		)0% )0%	+	$\vdash$	$\vdash$	+	—
	Force Mains & Gravity Interceptors Cleaning and Maintenance	22120	RRS			\$200,000	\$200,000	\$100,000	\$200,000	\$100,000		\$50,000		\$50,000	\$100,000	10	00%	+	$\pm$	+	$\pm$	$\pm$
	PFM 2401 Dresser Coupler Removal Triangle Pump Station and Force Main Replacement	21116	2 ES 1 ES		\$342,764	\$250,000	\$250,000 \$342,764		\$250,000 \$342,764			\$525,000			\$525,000		)0% )0%	+	干	$\blacksquare$	$\overline{}$	
	Treatment Plant Roadway Maintenance Project	18115	1 ES	4000,000	9042,704	\$250,000	\$250,000		\$250,000			\$750,000			\$750,000	10	00%		士	$\pm \pm$	士	$\pm$
	Primary Clarifler Nos. 1 - 4 Coating SCADA Master Plan Update	TBA	1 ES 1 ES								\$400,000 \$500,000	\$500,000	\$500,000		\$1,400,000 \$500,000		)0% )0%	+	+	$\vdash$	+	—
	Tower Mixing Chamber & Overflow Structure Rehabilitation	TBA	1 ES								\$550,000	\$870,000			\$1,420,000	10	096		$\pm$	$\perp$		
$\vdash$	Biosolids Management Master Plan Electrical System Master Plan	TBA	2 ES 2 ES									\$300,000	\$400,000		\$400,000 \$300,000		)0% )0%	+	+-	+	+	
New	Arc Flash Study	TBA	2 ES									\$300,000			\$300,000	10	096		二	$\Box$	士	工
-	RAS Pump Rehabilitation Digester No. 3 Cleaning & Repair	TBA	2 ES								\$200.000	\$200,000	\$300,000		\$300,000 \$400.000		00% 00%	+	+	+	+	+
	Secondary Clarifler Area Improvements	TBA	ES									\$350,000	\$650,000		\$1,000,000	10	00%		二	ightarrow	士	士
	Antioch Pump Station and Conveyance System Improvements Treatment Plant Structural Assessment & Rehabilitation	20121 TBA	ES ES	\$850,000	\$114,085		\$114,085	\$114,085		\$300,000	\$800,000 \$250.000	\$2,500,000 \$450.000	\$6,000,000	\$8,000,000	\$17,600,000 \$700,000		0% 20 0%	%	+	+	+	+-'
	Gravity Belt Thickener Improvements	TBA	ES								\$300,000	\$1,000,000			\$1,300,000	10	096	$\perp$	=	ightharpoonup	二	丰
$\vdash$	WAS Pump Station Rehabilitation RAS Meter Pit Improvements	TBA	ES ES								\$50,000 \$100,000	\$200,000			\$50,000 \$300,000		00% 00%	+	+	+	+	+-
	CCT Analyzer Building Improvements	TBA	ES			\$200,000	\$200,000		\$200,000		\$50,000				\$50,000	10	096	=	=	ightharpoons	丰	$\mp$
$\vdash$	Chemical Canopy Rehabilitation FOG Receiving Facility Improvements	TBA	ES ES		<del>                                     </del>							\$750,000	\$50,000		\$750,000 \$50,000		)0% )0%	+	+-	+	+	+-
	FEB Slide Gate Replacements	TBA	ES								\$400,000		,,,,,,,		\$400,000	10	096		丰	$\Box$	二	丰
$\vdash$	Condition Assessment of Treatment Plant Underground Piping Treatment Plant Outfall Pipeline Cleaning & Inspection	TBA	ES ES		<del>                                     </del>							\$350,000	\$600,000		\$350,000 \$600,000		)0% )0%	+	+	+	+	+-
	Operational Improvements at Aeration Basins	TBA	ES									\$400,000			\$400,000	10	00%	+	#	ightharpoonup	二	#
$\vdash$	Sanitary Drain PS Rehabilitation Centrifuge Platform Area Improvements	TBA	ES ES		<del>                                     </del>								\$600,000 \$1,500,000	\$2,000,000	\$600,000 \$3,500,000		)0% )0%	+	+	+	+	+-
	Improvements at Secondary Effluent Feed to RWF	TBA	ES										\$150,000		\$150,000	10	096	=	=	ightharpoons	丰	$\mp$
$\vdash$	Manhole Performance Monitoring Program BHPS Diversion Structure Pump Replacement	TBA 21112	1 RRS	\$60,000	\$60,000	\$50,000 \$130,000	\$50,000 \$190,000		\$50,000 \$190,000			\$50,000		\$50,000	\$100,000		00% 00%	+	+-	+	+	+-
	CCT Sluice Gates & Chemical Mixer Replacements	TBA	1 RRS						J. 20,000			\$400,000	\$1,100,000		\$1,500,000	10	096	$\perp$	=	ightharpoons	二	$\mp$
$\vdash$	Pump Station Grinder Replacements  Wastewater Capital Asset Repla	20115 ecement F	1 RRS		\$99,929 \$5,828,854	\$100,000 \$10,985,000	\$199,929 \$16,913,854	\$199,929 \$9,361,726	<b>\$</b> 7 277 420	\$10,435,000	\$10 315 000	\$100,000	\$37,925,000	\$100,000	\$200,000 \$115,620,000	10	096			Щ		
	rrantomator Capital Asset Nepto	accomment t	and rotal	\$30,611,000	<b>⊕</b> 3,020,034	<b>€10,303,000</b>	¢15,313,034	<b>₽3,361,726</b>	<b>≱</b> 1,211,120	€10,435,000	<b>♦16,313,000</b>	\$40,070,000	\$37,323,000	<b>◆10,013,000</b>	\$115,620,000	l						

Table 6 – FY22/23-FY26/27 CIP Summary (cont'd)

					_					FY22/23	FY23/24	FY24/25	FY25/26	FY26/27					Fund I	Distribu	ution		
Page	Project Name	Project No.	Lead Dept.	Total Approved Budget	Adjusted Budget FY20/21 to FY21/22	Approved Budget FY21/22	Total FY21/22 Budget Appropriation	Projected FY21/22 Cash Flow (as of Apr)	Estimated Carryover Budget FY21/22 to FY22/23	Anticipated Budget	Anticipated Budget	Anticipated Budget	Anticipated Budget	Anticipated Budget	5-Year Total Budget	WW CA	ww CAR	ww Exp	AT	RW CA	RW R	kW BP	HHW
Advan	ced Treatment (Fund 125)																						
	Nutrient Technology Research and Innovation	TBA	1 ES	\$201,844									\$250,000	\$250,000	\$500,000	ΙТ	$\neg \tau$	1	00%	$\neg$	$\neg$	$\top$	$\neg \neg$
	Advanced Tre	atment Fu	und Total	\$201,844									\$250,000	\$250,000	\$500,000								$\neg$
Recycl	ed Water Capital Asset (Fund 220)																						
	Small Recycled Water Facility Capital Asset Project	23103	3 ES	\$50,000		\$50,000	\$50,000			\$50,000	\$50,000	\$50,000	\$50,000	\$50,000	\$250,000		$\neg$	-		100%	$\neg$	$\top$	$\top$
	RWF IPS, Process Line Modification, and Blowdown	TBA	3 ES										\$250,000	\$850,000	\$1,100,000					100%			
	Recycled Water Master Plan Update	TBA	3 ES									\$300,000			\$300,000				50%	50%			
	Treatment Plant Flow Equalization Improvements - Emergency Storage Basin	TBA	3 ES											\$125,000	\$125,000					100%			$\Box$
	Recycled Water Capita	Asset Fu				\$50,000	\$50,000			\$50,000	\$50,000	\$350,000	\$300,000		\$1,775,000	Ь,							-
Recycl	ed Water Capital Asset Replacement (Fund 230)					400,000	400,000			********	400,000	4000,000	4000,000	¥1,020,000	*1,110,000								
_	Unanticipated Recycled Water Infrastructure Repairs	23104	3 ES	\$100,000		\$100,000	\$100,000			\$100,000	\$100,000	\$100,000	\$100,000	\$100,000	\$500,000	П	$\overline{}$	$\overline{}$	$\overline{}$	11	100%	$\neg$	$\overline{}$
	DEC and CCT Valves Replacement	TBA	1 ES	4.00,000		4.00,000	4.111			4.00,000	4.00,000	4	\$225,000	\$375,000	\$600,000		-	-	$\neg$	- 1	100%	+	+
	DEC Storage Tank Rehabilitation	TBA	2 ES										\$250,000	\$750,000	\$1,000,000	$\vdash$	$\neg$	$\neg$	$\neg$		100%	$\top$	+
	Recycled Water Distribution System Improvements	19114	3 ES											\$500,000	\$500,000		-	$\neg$	$\neg$	1	100%	-	
New	RWF Facility Condition Assessment	TBA	2 ES								\$300,000				\$300,000				$\neg$	1	100%	$\neg$	$\top$
	Sand Filter and Filter Cover Improvements	TBA	2 RRS										\$500,000	\$582,000	\$1,082,000		$\neg$	$\neg$	$\neg$	1	100%	$\neg$	
	DEC Tank Isolation Valves Replacement	TBA	RRS											\$100,000	\$100,000					1	100%	$\perp$	
	Sand Filter Air Compressor Replacement	21122	RRS	\$90,000	\$90,000		\$90,000	\$90,000												1	100%		
	RWF Clarifler Liner Rehabilitation	TBA	RRS											\$50,000	\$50,000						100%		$\perp$
	RWF Sand Pump Piping Replacement	TBA	RRS			\$100,000	\$100,000		\$100,000							$\perp$				1	100%	Ш	$\perp$
	Recycled Water Capital Asset Repla	cement F	und Total		\$90,000	\$200,000	\$290,000	\$90,000	\$100,000	\$100,000	\$400,000	\$100,000	\$1,075,000	\$2,457,000	\$4,132,000								
Recycl	ed Water Expansion (Fund 240)																						
	Recycled Water Distribution System Expansion		3 ES											\$150,000	\$150,000	$\vdash$					10	0%	
	Recycled Water Exp	ansion F	und Total											\$150,000	\$150,000								
Bay Po	lint Collection (Fund 520)																						
	Bay Point Overlay Manhole Adjustments	20116		\$100,000	\$100,000		\$100,000		\$100,000													100	
	Unanticipated Bay Point Repairs	TBA		\$100,000		\$100,000	\$100,000			\$100,000	\$100,000	\$100,000	\$100,000	\$100,000	\$500,000					$\overline{}$		100	
	Bay Point Sewer Repairs - Phase 5		1 ES											\$3,000,000	\$3,000,000	$\perp$						100	%
	Bay Point Coli	ections Fi	und Total	\$200,000	\$100,000	\$100,000	\$200,000		\$100,000	\$100,000	\$100,000	\$100,000	\$100,000	\$3,100,000	\$3,500,000								
House	hold Hazardous Waste (Fund 310)		-1																				
_	Household Hazardous Waste Improvements	23105		\$25,000		\$25,000	\$25,000			\$25,000	\$25,000	\$25,000	\$25,000	\$300,000	\$400,000	$\vdash$				-		—	100%
	Household Hazardous	Waste Fi		\$25,000		\$25,000	\$25,000			\$25,000	\$25,000	\$25,000	\$25,000	\$300,000	\$400,000								
			Total	\$31,903,943	\$6,268,854				\$7,577,128					\$19,407,000	\$128,327,000								
						Ar	nticipated Use	of FY21/22 C	arryover Funds	\$6,084,364	\$1,142,764	\$250,000	\$100,000		\$7,577,128								
													4	4		t							

Total 5-Year Capital Improvement Program (Including FY21/22 Carryover Funds) \$16,844,364 \$18,332,764 \$41,195,000 \$40,125,000 \$19,407,000 \$135,904,128

FY22/23: \$0

## **Fiscal Year 2022/2023 Capital Improvement Program Project Descriptions**

#### WASTEWATER CAPITAL ASSET (FUND 120) FY 22/23 Total \$50,000

#### **Asset Management Program**

This project will implement a formalized, comprehensive business process to ensure prioritized, cost-effective, and risked-based maintenance and renewal of critical infrastructure assets in the wastewater collection, conveyance, and treatment systems to meet operational effectiveness and reliability needs for District customers. In addition, this project will expand CMMS utilization, implement reliability-centered maintenance (RCM) approach to support reliability-based asset management activities, data driven decision making, and overall efficiency.

Project Total: \$1,250,000

Conveyance and Treatment System Reliability Improvements Project Total: \$250,000 Y22/23: \$50,000 This project allowance is for the design and implementation of small, unplanned work to increase the reliability of the District's pumping and conveyance system.

#### WASTEWATER CAPITAL ASSET REPLACEMENT (FUND 130) FY 22/23 Total \$10,435,000

Aboveground Fuel Storage Tank Rehabilitation Project Total: \$400,000 FY22/23: \$100.000 This project will repair and/or replace the aboveground diesel/oil storage tanks at the District's Wastewater Treatment Plant and pump stations to address infrastructure deficiencies.

#### Site Security Improvement

Project Total: \$915,025 FY22/23: \$50,000 This project multi-phase project will address recent security concerns at the District's Wastewater Treatment Plant. The initial phase will upgrade office building doors to control access into the POC and TP buildings. The future phases will evaluate and install perimeter barriers and video surveillance system to ensure long-term security and safety of staff and the general public.

Manhole, Gravity Interceptor, and Easement Road Improvements Project Total: \$1,500,000 FY22/23: \$500,000 This multi-phase project will address infrastructure needs, assess sewer condition, and improve access to critical assets in the Shore Acres System. The initial phase will consist of planning, design, and construction of approximately 30 critical manholes and condition assessment in FY22/23. Pending the results of the assessment, future phases will include sewer pipeline replacement/rehabilitation and access improvements in FY23/24.

On-Site Fueling Station Replacement

Project Total: \$1,250,000 FY22/23: \$450,000 This project consists of abandoning the existing underground storage tanks to meet regulatory compliance and replacing the onsite fueling station to meet District operational needs (i.e., 48 hours run time).

Treatment Plant Electrical Switchgear Replacement Project Total: \$12,201,305 FY22/23: \$5.000.000 This project will replace the existing switchgear to ensure continuous, reliable power and treatment plant operations.

#### **Unanticipated WW Treatment & Conveyance Infrastructure System Repairs**

Project Total: \$1,750,000 FY22/23: \$350,000

This project allowance is for the design and implementation of unplanned repair/replacement/improvement of treatment plant and conveyance assets that have an unexpected failure during fiscal year.

Project Total: \$150,000 **Remote Sites Connectivity Improvements** FY22/23: \$50,000 This project includes upgrading the data network infrastructure via a third-party provider to support video and other

access control measures at the remote pump station sites.

Project Total: \$5,100,000 FY22/23: \$100.000 **Cogen System Improvements** This project will replace the existing cogen engine, controls, and paralleling gear to ensure compatibility with the new switchgear, which is a critical component of the treatment plant electrical power feed system.

Bridgehead Temporary Pipeline Installation & Replacement Project Total: \$4.500.000 FY22/23: \$700.000 This project will immediately install a temporary 24-inch parallel pipeline that will be placed in operation while the permanent replacement pipeline is being designed and constructed. Installing the temporary pipeline is needed to provide reliable infrastructure in the near term to convey BHPS flow with the existing 18-inch pipeline to be utilized for redundancy and operational reliability needs, if necessary.

FY22/23: \$25.000

## **Fiscal Year 2022/2023 Capital Improvement Program Project Descriptions - Cont'd**

#### WASTEWATER CAPITAL ASSET REPLACEMENT (FUND 130) - CONT'D

Arcy Lane Junction Structure Rehabilitation Project Total: \$600.000 FY22/23: \$400.000 This project will evaluate the existing Arcy Lane junction structure, identify a rehabilitation or replacement alternative, and design and construct the recommended option to ensure long-term conveyance reliability.

**Cathodic Protection Monitoring Program** Project Total: \$250,000 FY22/23: \$50.000 This project allowance is for monitoring and testing of the District's cathodic protection system within its service area.

**Secondary Process Improvements** 

Project Total: \$60,000,000 FY22/23: \$500,000 The project includes planning, design, and construction of i) new Tower Trickling Filter (TTF) pump station, ii) new aeration basins, iii) retrofit of existing aeration basins to include anaerobic selectors, iv) new blower, headers and associated building, v) new mixed liquor distribution box, and vi) new secondary clarifier to address future regulatory compliance vulnerability associated with potential loss of critical infrastructure and treatment capacity, ensure compatibility with long-term nutrient management, and accommodate growth in the District's service area through 2040. Planning/Design started in FY22/23 with construction scheduled to commence in FY 24/25. The project also includes replacement of actuators on sluice gates of the aeration basins to ease operation. The project will include an evaluation of the addition of a basin dewatering pump to facilitate the basin operations and maintenance activities.

Project Total: \$1,100,000 FY22/23: \$500,000 **Emergency Retention Basin Improvements** This project is to haul off previously removed vegetation and evaluate alternatives for managing maintenance flows from the RWF, restoring basin's original capacity, and reducing future vegetation growth within the ERB.

IT Equipment Replacement

Project Total: \$650,000 FY22/23: \$50.000 This project allowance is for the repair/replacement/improvement of IT equipment that is not functioning properly or is scheduled for replacements.

Project Total: \$150.000

Lab Equipment Replacement

This project allowance is for the repair/replacement/improvement of lab equipment that is not functioning properly or is scheduled for replacement.

Project Total: \$750,000 Vehicle Replacements FY22/23: \$150.000

This project allowance is for the repair/replacement of District vehicles.

**CCT Water Service Pumps Replacement** Project Total: \$150,000 FY22/23: \$150,000 This project will replace the existing four water service pumps in the Treatment Plant chlorine contact tank area.

Project Total: \$100,000 TTF Odor Control Rehabilitation FY22/23: \$100.000 This project will replace the existing fans and modifications to the floor allow proper drainage underneath the fan assemblies to facilitate future maintenance.

**Dewat Polymer Separation** Project Total: \$250.000 FY22/23: \$160.000

This project will replace the existing polymer separation system.

Project Total: \$400,000 Cogen System Repair FY22/23: \$400,000 This project will overhaul the existing cogeneration system while the permanent cogeneration system is being designed and constructed.

**POC Conduit and Generator Wiring Repair** Project Total: \$150,000 FY22/23: \$50,000

This project will replace the existing failed conduit associated with the POC generator.

Camp Stoneman Interceptor Force Main Repair Project Total: \$200,000 FY22/23: \$200,000

This project includes construction to rehabilitate Camp Stoneman Interceptor force Main.

Primary Clarifiers 1 & 4 Drive Unit Repair Project Total: \$200,000 FY22/23: \$100,000

This project will repair the number 1 & 4 drives to the primary clarifier.

# Fiscal Year 2022/2023 Capital Improvement Program Project Descriptions – Cont'd

#### WASTEWATER CAPITAL ASSET REPLACEMENT (FUND 130) - CONT'D

Antioch Pump Station and Conveyance System Improvements Project Total: \$18,450,000 FY22/23: \$300,000 This multi-year, multiphase project will assess the Antioch Conveyance System, which consists of two 24-inch diameter force mains – Antioch Force Main 101 (AFM 101) and Antioch Force Main (102). The initials phase will identify portions of the force mains that need to be repaired immediately to ensure near-term operational reliability. The future phases will include conducting preliminary design activities of the Antioch conveyance system, including the Antioch Pump Station, to develop a major project to address deficiencies in these systems to ensure long-term operational reliability.

#### RECYCLED WATER CAPITAL ASSET (FUND 220) FY 22/23 Total \$50,000

Small Recycled Water Facility Capital Asset Project Project Total: \$250,000 FY22/23: \$50,000 The project allowance is for the implementation of unplanned improvements of the recycled water system, which are identified during the fiscal year.

#### RECYCLED WATER CAPITAL ASSET REPLACEMENT (FUND 230) FY 22/23 Total \$100,000

Unanticipated Recycled Water Infrastructure Repair Project Total: \$600,000 FY22/23; \$100,000 This project allowance is for the implementation of unplanned repair/replacement of major equipment and infrastructure renewal that have failed prematurely during the fiscal year.

#### BAY POINT COLLECTION (FUND 520) FY 22/23 Total \$200,000

Unanticipated Bay Point Repairs Project Total: \$500,000 FY22/23: \$100,000
This project allowance is for small, high-priority collection system renewal/replacement improvements that cannot be deferred until the next rehabilitation project.

#### HOUSEHOLD HAZARDOUS WASTE (FUND 310) FY 22/23 Total \$25,000

Household Hazardous Waste Improvements Project Total: \$400,000 FY22/23: \$25,000 This project allowance is for minor projects or equipment repair/replacement at the HHW Facility.

# DELTA DIABLO CAPITAL IMPROVEMENT PROGRAM FISCAL YEAR 2022/2023 – FISCAL YEAR 2026/2027 CAPITAL PROJECT HIGHLIGHTS

#### Projects in Focus

#### **Project Name: Asset Management Program**

#### **Project Number: CIP-XXX**

#### Description/Justification:

This project will implement a formalized, comprehensive business process to ensure prioritized, cost-effective, and risked-based maintenance and renewal of critical infrastructure assets in the wastewater collection, conveyance, and treatment systems to meet operational effectiveness and reliability needs for District customers. In addition, this project will expand CMMS utilization, implement reliability-centered maintenance (RCM) approach to support reliability-based asset management activities, data driven decision making, and overall efficiency.



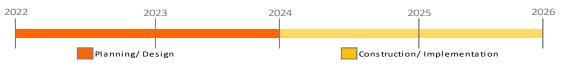
#### **Project Assessment:**

An effective asset management program (AMP) will provide a prioritized, achievable, and sequenced approach to AMP development and implementation that considers available resources. It will also ensure the program is driven by the District and supported by consultants as needed.

Priority:		ate Priority (12-24 months)
Funding Type*:	ww	CAR - 100%
Funding Amount:	ww c	AR - \$1,250,000
Lead Department:	•	ES*
Project Budget E	stimate	
Prior Fiscal Year(s) Approved Budget	\$	750,000
FY 22/23 Budget	\$	-
Future Fiscal Year(s) Budget	\$	500,000
Estimated Total Project Cost	\$	1,250,000

<sup>\*</sup>Note: ES: Engineering Services; RRS: Resource Recovery Services; WW: Wastewater; CA: Capital Asset, CAR: Capital Asset Replacement, Exp: Expansion, AT:

Advanced Treatment RW: Recycled Water, BP CA: Bay Point Capital Asset Rehabilitation, HHW: Household Hazardous Waste



Anticipated Project Budget Schedule:													
		FY22/23		FY23/24		FY24/25		FY25/26		FY26/27	5	-Year Total	
Budget	\$	-	\$	250,000	\$	250,000	\$	-	\$	-	\$	500,000	
Funding Source:	ww	CAR, WW Ex	o, A	Г									
		FY22/23		FY23/24		FY24/25		FY25/26		FY26/27	5	-Year Total	
District Funds	\$	-	\$	250,000	\$	250,000	\$	-	\$	-	\$	500,000	
District Funds Debt Issuance	\$ \$		\$ \$	250,000	\$ \$	250,000	\$ \$	-	\$ \$	-	\$ \$	500,000	

## Project Name: Manhole, Gravity Interceptor, and Easement Road improvements

**Project Number: CIP-21114** 

#### Description/Justification:

This multi-phase project will address infrastructure needs, assess sewer condition, and improve access to critical assets in the Shore Acres System. The initial phase will consist of planning, design, and construction of approximately 30 critical manholes and condition assessment in FY22/23. Pending the results of the assessment, future phases will include sewer pipeline replacement/rehabilitation and access improvements in FY23/24.



#### **Project Assessment:**

The District's Resource Recovery Facility Master Plant condition assessment identified this project as a high priority. Failure of the manholes and gravity interceptors with limited site access can lead to sanitary sewer overflows and potential adverse public health and environmental impacts due to insufficient and/or unreliable conveyance capacity

	10	CONTROL OF THE SHIP SHIP TO
Priority:	1- Ur	gent Priority (12-24 months)
Funding Type*:	ww c	CAR - 70%, BP Coll 30%
Funding Amount:		AR - \$1,050,000, BP Coll \$450,000
Lead Department:	•	ES*
Project Budget Estima	e	
Prior Fiscal Year(s) Approved Budget	\$	1,000,000
FY 22/23 Budget	\$	500,000
Future Fiscal Year(s) Budget	\$	-
Estimated Total Project Cost	\$	1,500,000

\*Note: ES: Engineering Services; RRS: Resource Recovery Services; WW: Wastewater; CA: Capital Asset, CAR: Capital Asset Replacement, Exp: Expansion, AT:


Advanced Treatment RW: Recycled Water, BP CA: Bay Point Capital Asset Rehabilitation, HHW: Household Hazardous Waste



Anticipated Proje	ct Bu	udget Schedul	e:							
		FY22/23		FY23/24		FY24/25	FY25/26	FY26/27	5	-Year Total
Budget	\$	500,000	\$	-	\$	-	\$ -	\$ -	\$	500,000
Funding Source:	ww	CAR, WW Ex	o, A1	Γ					-	
		FY22/23		FY23/24		FY24/25	FY25/26	FY26/27	5	5-Year Total
l										
District Funds	\$	500,000	\$	-	\$	-	\$ -	\$ -	\$	500,000
District Funds Debt Issuance	\$		\$ \$	-	\$ \$		\$ -	\$ -	\$	500,000

#### Description/Justification:

This project consists of abandoning the existing underground storage tanks to meet regulatory compliance and replacing the onsite fueling station to meet District operational needs (i.e., 48 hours run time).



#### **Project Assessment:**

Recent inspections confirmed the inadequate condition of the existing facilities, which accelerated the need to immediately remove the underground tanks to comply with local regulatory requirements. This project was identified as a high priority by the RRFMP condition assessment.

Priority:		nt Priority (12-24 months)
Funding Type*:	ww	CAR - 100%
Funding Amount:	ww c	AR - \$1,250,000
Lead Department:	•	ES*
Project Budget Es	timate	
Prior Fiscal Year(s) Approved Budget	\$	650,000
FY 22/23 Budget	\$	450,000
Future Fiscal Year(s) Budget	\$	150,000
Estimated Total Project Cost	\$	1,250,000

\*Note: ES: Engineering Services; RRS: Resource Recovery Services; WW: Wastewater; CA: Capital Asset, CAR: Capital Asset Replacement, Exp: Expansion, AT:

Advanced Treatment RW: Recycled Water, BP CA: Bay Point Capital Asset Rehabilitation, HHW: Household Hazardous Waste



Anticipated Proje	ct Bu	udget Schedul	e:											
		FY22/23		FY23/24		FY24/25		FY25/26		FY26/27		5-Year Total		
Budget	\$	450,000	\$	150,000	\$	-	\$	-	\$	-	\$	600,000		
Funding Source	unding Source: WW CAR, WW Exp, AT													
		FY22/23		FY23/24		FY24/25		FY25/26		FY26/27		5-Year Total		
District Funds	\$	450,000	\$	150,000	\$	-	\$	-	\$	-	\$	600,000		
Debt Issuance	\$	-	\$	-	\$	-	\$	-	\$	-	\$	-		
Grant Proceeds	\$	-	\$	-	\$	-	\$	-	\$	-	\$	-		

Project Name: Treatment Plant Electrical
Switchgear Replacement

**Project Number: CIP-17120** 

#### Description/Justification:

This project will replace the existing electrical switchgear to ensure continuous reliable power and treatment operations. This is a critical component of the treatment plant electrical power feed system.




#### **Project Assessment:**

A failure in the main switchgear would cause a loss of power for the entire treatment plant, which would severely impact treatment plant processes. This project may affect the District's ability to operate the existing cogeneration system. The CIP includes other projects to address the digester gas handling system and compressors and upgrade the cogeneration system immediately after completion of this project.

Priority:	•	Priority (12-24 onths)
Funding Type*:	ww c	AR - 100%
Funding Amount:	WW CAR	- \$12,201,305
Lead Department:		ES*
Project Budget Estimate	)	
Prior Fiscal Year(s) Approved Budget	\$	7,201,305
FY 22/23 Budget	\$	5,000,000
Future Fiscal Year(s) Budget	\$	-
Estimated Total Project Cost	\$	12,201,305

\*Note: ES: Engineering Services; RRS: Resource Recovery Services; WW: Wastewater; CA: Capital Asset, CAR: Capital Asset Replacement, Exp: Expansion, AT:

Advanced Treatment RW: Recycled Water, BP CA: Bay Point Capital Asset Rehabilitation, HHW: Household Hazardous Waste



Anticipated Proje	ct Bı	udget Schedul	e:								
		FY22/23		FY23/24	FY24/25		FY25/26		FY26/27	5	-Year Total
Budget	\$	5,000,000	\$	-	\$ -	\$	-	\$	-	\$	5,000,000
Funding Source:	WW	CAR, WW Exp	p, A	Ī						-	
		FY22/23		FY23/24	FY24/25		FY25/26		FY26/27		5-Year Total
District Funds	\$	5,000,000	\$	-	\$ -	\$	-	\$	-	\$	5,000,000
Debt Issuance	\$	-	\$	-	\$ -	\$	-	\$	-	\$	-
Grant Proceeds	\$	_	\$	_	\$ _	φ.	_	Ф	_	¢	

**Project Number: CIP-21119** 

#### Description/Justification:

This project will upgrade the existing digester gas handling system and replace the associated gas compressors to ensure ongoing operational reliability and meet future needs.



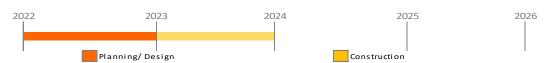
#### Project Assessment:

The RRFMP condition assessment identified this project as a high priority. This project may impact the District's ability to meet power generation needs without improvements.

Priority:	1- Urgent Priority months)	(12-24
Funding Type*:	WW CAR - 100	%
Funding Amount:	WW CAR - \$1,000	0,000
Lead Department:	ES*	
Project Budget E	stimate	
Prior Fiscal Year(s) Approved Budget	\$ 70	00,000
FY 22/23 Budget	\$	-
Future Fiscal Year(s) Budget	\$ 50	00,000
Estimated Total Project Cost	\$ 1,2	00,000

\*Note: ES: Engineering Services; RRS: Resource Recovery Services; WW: Wastewater; CA: Capital Asset, CAR: Capital Asset Replacement, Exp: Expansion, AT:

Advanced Treatment RW: Recycled Water, BP CA: Bay Point Capital Asset Rehabilitation, HHW: Household Hazardous Waste



Anticipated Proje	ect Bu	ıdget Schedul	e:						
		FY22/23		FY23/24	FY24/25	FY25/26	FY26/27	5	-Year Total
Budget	\$	-	\$	500,000	\$ -	\$ -	\$ -	\$	500,000
Funding Source	: ww	CAR, WW Ex	p, A	Γ					
		FY22/23		FY23/24	FY24/25	FY25/26	FY26/27	5	-Year Total
District Funds	\$	-	\$	500,000	\$ -	\$ -	\$ -	\$	500,000
Debt Issuance	\$	-	\$	-	\$ -	\$ -	\$ -	\$	-
Grant Proceeds	\$	-	\$	-	\$ -	\$ -	\$ -	\$	-

**Project Number: CIP-XXX** 

#### Description/Justification:

This project will replace the existing cogen engine, controls, and paralleling gear to ensure compatibility with the new switchgear, which is a critical component of the treatment plant electrical power feed system.



#### **Project Assessment:**

This project may affect the District's ability to operate the new switchgear. The CIP includes a project to replace the existing switchgear prior to the start of this project.

		BERTHER TO SERVICE STATE OF THE SERVICE STATE STATE OF THE SERVICE STATE
Priority:	1- Urge	ent Priority (12-24 months)
Funding Type*:	ww	/ CAR - 100%
Funding Amount:	ww c	AR - \$5,100,000
Lead Department:	•	ES*
Project Budget Esti	mate	
Prior Fiscal Year(s) Approved Budget	\$	250,000
FY 22/23 Budget	\$	100,000
Future Fiscal Year(s) Budget	\$	4,750,000
Estimated Total Project Cost	\$	5,100,000

\*Note: ES: Engineering Services; RRS: Resource Recovery Services; WW: Wastewater; CA: Capital Asset, CAR: Capital Asset Replacement, Exp: Expansion, AT:

Advanced Treatment RW: Recycled Water, BP CA: Bay Point Capital Asset Rehabilitation, HHW: Household Hazardous Waste



		FY22/23		FY23/24	FY24/25	FY25/26	FY26/27	5	-Year Total
Budget	\$	100,000	\$	750,000	\$ 4,000,000	\$ -	\$ -	\$	4,850,000
Funding Source	: ww	CAR, WW Ex	o, A	Γ					
		FY22/23		FY23/24	FY24/25	FY25/26	FY26/27	į	-Year Total
District Funds	\$	100,000	\$	750,000	\$ 4,000,000	\$ -	\$ -	\$	4,850,000
District Funds	-							Ι.	
Debt Issuance	\$	-	\$	-	\$ -	\$ -	\$ -	\$	-

Project Name: Bridgehead Temporary Pipeline Installation & Replacement

**Project Number: CIP-XXX** 

#### Description/Justification:

This multi-phase project consists of installing a temporary 24-inch parallel pipeline that will immediately be placed in operation while a new permanent 24-inch pipeline is being designed and constructed. Installing the temporary pipeline is needed to provide reliable infrastructure in the near term to convey BHPS flow with the existing 18-inch pipeline to be utilized for redundancy and operational reliability needs, if necessary.



#### **Project Assessment:**

The gravity pipeline experienced a failure in August 2020. Another failure of the existing 18-inch line will result in disruption of certain BNSF rail line activities, and potential adverse public health and environmental impacts due to insufficient and/or unreliable conveyance capacity. A recently completed evaluation identified this project as a high priority to provide long-term conveyance needs for the southeast area of Antioch via the Bridgehead Pump Station.

Priority:	_	nt Priority (12-24 months)
Funding Type*:	ww	CAR - 100%
Funding Amount:	ww c	AR - \$4,500,000
Lead Department:	•	ES*
Project Budget Es	stimate	
Prior Fiscal Year(s) Approved Budget	\$	3,800,000
FY 22/23 Budget	\$	700,000
Future Fiscal Year(s) Budget	\$	-
Estimated Total Project Cost	\$	4,500,000

\*Note: ES: Engineering Services; RRS: Resource Recovery Services; WW: Wastewater; CA: Capital Asset, CAR: Capital Asset Replacement, Exp: Expansion, AT:

Advanced Treatment RW: Recycled Water, BP CA: Bay Point Capital Asset Rehabilitation, HHW: Household Hazardous Waste



Anticipated Proje	ct B	udget Sch	edule:											
	I	FY22/23	2/23 FY23/24		FY24		FY24/25		FY25/26		FY26/27		5-Year Total	
Budget	\$	700,000	\$	-		\$	-	\$	-	\$		-	\$	700,000
Funding Source:	ww	/ CAR, WW	Exp,	AT										
	I	FY22/23		FY23/24			FY24/25		FY25/26		FY26/27		5-Y	'ear Total
District Funds	\$	700,000	\$	-		\$	-	\$	-	\$		-	\$	700,000
Debt Issuance	\$	-	\$	-		\$	-	\$	-	\$		-	\$	-
Grant Proceeds	\$	_	\$	_		\$	_	\$	-	\$		_	\$	_

#### **Project Name: Secondary Process Improvements**

#### Description/Justification:

The project includes planning, design, and construction of i) new Tower Trickling Filter (TTF) pump station, ii) new aeration basins, iii) retrofit of existing aeration basins to include anaerobic selectors, iv) new blower, headers and associated building, v) new mixed liquor distribution box, and vi) new secondary clarifier. The project components are needed to allow the RRF to perform carbon only treatment using activated sludge only (after existing tower trickling filters are retired) through 2040 projected flows and loads. Planning/Design started in FY21/22 with construction to commence in FY 22/23. The project also includes replacement of actuators on sluice gates of the aeration basins to ease operation. The project will include an evaluation of the addition of a basin dewatering pump to facilitate the basin operations and maintenance activities.

#### Project Assessment:

This project not only addresses the aging infrastructure associated with the secondary process, but also includes modifications to improve operational efficiency. The secondary process is considered high risk and therefore the failure of this process will result in major operational issues in the future. The project takes into account projected loads in the future and hence the modifications are needed for operational efficiency of the secondary process.



Priority:		nt Priority (12-24 months)
Funding Type*:		- 78%, WW Exp - %, AT - 6%
Funding Amount:	Exp - \$	- \$46,956,000, WW 69,632,000, AT - 63,612,000
Lead Department:		ES*
Project Budge	t Estimate	
Prior Fiscal Year(s) Approved Budget	\$	500,000
FY 22/23 Budget	\$	500,000
Future Fiscal Year(s) Budget	\$	59,000,000
Estimated Total Project Cost	\$	60,000,000

\*Note: ES: Engineering Services; RRS: Resource Recovery Services; WW: Wastewater; CA: Capital Asset, CAR: Capital Asset Replacement, Exp: Expansion, AT:

Advanced Treatment RW: Recycled Water, BP CA: Bay Point Capital Asset Rehabilitation, HHW: Household Hazardous Waste



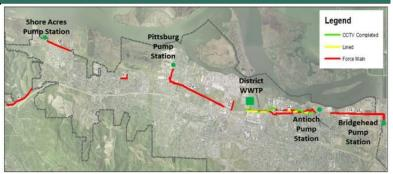
Anticipated Project	ct B	udget Sch	edule	<b>)</b> :					
		FY22/23		FY23/24	FY24/25	FY25/26	FY26/27	į	5-Year Total
Budget	\$	500,000	\$	9,000,000	\$ 25,000,000	\$ 25,000,000	\$ -	\$	59,500,000
Funding Source:	WW	/ CAR, WW	Ехр	, AT					
		FY22/23		FY23/24	FY24/25	FY25/26	FY26/27		5-Year Total
District Funds	\$	500,000	\$	9,000,000	\$ -	\$ 20,000,000	\$ -	\$	29,500,000
Debt Issuance	\$	-	\$	=	\$ 25,000,000	\$ 5,000,000	\$ -	\$	30,000,000
Grant Proceeds	\$	-	\$	-	\$ -	\$ -	\$ -	\$	-

Project Name: Force Mains & Gravity Interceptors Cleaning & Maintenance

**Project Number: CIP-22120** 

#### Description/Justification:

This project allowance is for cleaning and maintenance of the existing force mains and gravity interceptors to ensure ongoing operational reliability of the District's conveyance system.





#### **Project Assessment:**

This project will establish a cleaning and inspection program that will facilitate future maintenance of the conveyance system to prevent failure events that may impact the environment and public health.

Priority:	-	Priority (12-24 nonths)
Funding Type*:	ww c	CAR - 100%
Funding Amount:	WW CA	AR - \$300,000
Lead Department:	•	ES*
Project Budget E	stimate	
Prior Fiscal Year(s) Approved Budget	\$	200,000
FY22/23 Budget	\$	-
Future Fiscal Year(s) Budget	\$	100,000
Estimated Total Project Cost	\$	300,000

\*Note: ES: Engineering Services; RRS: Resource Recovery Services; WW: Wastewater; CA: Capital Asset, CAR: Capital Asset Replacement, Exp: Expansion, AT:

Advanced Treatment RW: Recycled Water, BP CA: Bay Point Capital Asset Rehabilitation, HHW: Household Hazardous Waste



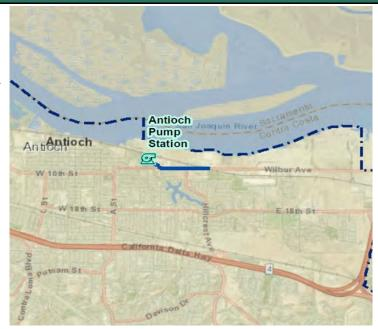
Anticipated Proje	<u>ct Budç</u>	jet Schedul	e:								
	F	Y22/23		FY23/24			FY24/25	FY25/26	FY26/27	5	5-Year Total
Budget	\$	-	\$		-	\$	50,000	\$ -	\$ 50,000	\$	100,000
Funding Source:	ww c	AR, WW Ex	р, АТ								
	F	Y22/23		FY23/24			FY24/25	FY25/26	FY26/27	5	5-Year Total
District Funds	\$	-	\$		-	\$	50,000	\$ -	\$ 50,000	\$	100,000
District Funds Debt Issuance	\$ \$	-	\$ \$		-	\$ \$	50,000	\$ -	\$ 50,000	\$ \$	100,000

## Project Name: Antioch Pump Station and Conveyance System Improvements

**Project Number: CIP-XXX** 

#### Description/Justification:

This multi-year, multiphase project will assess the Antioch Conveyance System, which consists of two 24-inch force mains – AFM 101 and AFM 102. The initial phase will identify portions of the force mains that need to be repaired immediately to ensure nearterm operational reliability. The future phases will include conducting design activities related to Antioch conveyance system, including the Antioch and Bridgehead pump stations, to develop a major project to address deficiencies in these systems to ensure long-term operational reliability.



#### Project Assessment:

AFM 101 and AFM 102 have experienced multiple failures due to severe corrosion from corrosive gases over the past 10 years, with the most recent occurring on AFM 102 in December 2019. There operational issues at the Antioch Pump Station that also affect the force main operational conditions. The current Pump Station Facilities Repair Project will improve site conditions and renovate some equipment at the Antioch and Bridgehead pump stations.

Priority:	2- High Priority (3-5 years)	
Funding Type*:	WW CAR - 80%, WW EXP - 20%	
Funding Amount:	WW CAR - \$14,760,000, WW EXP -\$3,690,000	

 Es\*

 Project Budget Estimate

 Prior Fiscal Year(s) Approved Budget
 \$ 850,000

 FY 22/23 Budget
 \$ 300,000

 Future Fiscal Year(s) Budget
 \$ 17,300,000

 Estimated Total Project Cost
 \$ 18,450,000


FY25/26

FY26/27

5-Year Total

\*Note: ES: Engineering Services; RRS: Resource Recovery Services; WW: Wastewater; CA: Capital Asset, CAR: Capital Asset Replacement, Exp: Expansion, AT:

Advanced Treatment RW: Recycled Water, BP CA: Bay Point Capital Asset Rehabilitation, HHW: Household Hazardous Waste



FY23/24

Anticipated Project Budget Schedule:

FY22/23

Budget	\$	300,000	\$	800,000	\$	2,500,000	\$	6,000,000	\$	8,000,000	\$	17,600,000
Funding Source: WW CAR, WW Exp, AT												
		FY22/23		FY23/24		FY24/25		FY25/26		FY26/27	5	5-Year Total
District Funds	\$	300,000	\$	800,000	\$	2,500,000	\$	6,000,000	\$	8,000,000	\$	17,600,000
Debt Issuance	\$	=	\$	-	\$	-	\$	=	\$	-	\$	-
Grant Proceeds	\$	-	\$	_	\$	-	\$	-	\$	_	\$	-

FY24/25

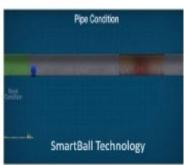
## Project Name: Treatment Plant Structural Assessment and Rehabilitation

#### Description/Justification:

This project will evaluate the condition of the RAS, Mixed Liquor, Primary Effluent, and Secondary Effluent underground pipelines to inform future renewal needs to ensure ongoing operational reliability.







#### **Project Assessment:**

The RRFMP identified this project as a high priority to evaluate these underground pipelines to determine pipeline replacement and rehabilitation needs that may significantly affect the overall operation of the different processes inside the treatment plant.

Priority:		Priority (24-36 months)			
Funding Type*:	ww	CAR - 100%			
Funding Amount:	ww c	AR - \$700,000			
Lead Department:	ļ	ES*			
Project Budget E	stimate				
Prior Fiscal Year(s) Approved Budget	\$	-			
FY 22/23 Budget	\$	_			
Future Fiscal Year(s) Budget	\$	700,000			
Estimated Total Project Cost	\$	700,000			

\*Note: ES: Engineering Services; RRS: Resource Recovery Services; WW: Wastewater; CA: Capital Asset, CAR: Capital Asset Replacement, Exp: Expansion, AT:

Advanced Treatment RW: Recycled Water, BP CA: Bay Point Capital Asset Rehabilitation, HHW: Household Hazardous Waste



		FY22/23		FY23/24		FY24/25		FY25/26		FY26/27	5-`	Year Total
Budget	\$	-	\$	250,000	\$	450,000	\$	-	\$	-	\$	700,000
Funding Source	Funding Source: WW CAR, WW Exp, AT											
		FY22/23		FY23/24		FY24/25		FY25/26		FY26/27	5-	Year Total
District Funds	\$	-	\$	250,000	\$	450,000	\$	-	\$	-	\$	700,000
Debt Issuance	\$	-	\$	-	\$	-	\$	-	\$	-	\$	-
Grant Proceeds	\$	_	\$	_	\$	_	\$	_	\$	_	\$	_

#### **Project Name: RWF Condition Assessment**

**Project Number: CIP-XXX** 

#### Description/Justification:

The District's Recycled Water Supply Agreement with Calpine expires in 2030, In accordance with the Agreement terms, Calpine is obligated to notify the District of its intent to continue receiving recycled water beyond 2030 by April 2025. This project will access the capital infrastructure needs to operate the RWF beyond 2030.



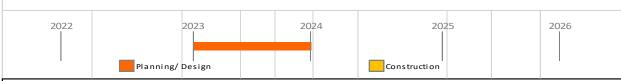
#### **Project Assessment:**

The District must complete the project to comply with the existing Recycled Water Supply Agreement.

Priority:	2- High Priority (3⊰	5 Years)
Funding Type*:	RW CAR - 100	0%
Funding Amount:	RW CAR - \$300	,000
Lead Department:	ES*	
Project Budget Esti	mate	
Prior Fiscal Year(s) Approved Budget	\$	
FY 22/23 Budget	\$	
Future Fiscal Year(s) Budget	\$ 3	300,000
Estimated Total Project Cost	\$ 3	300,000

\*Note: ES: Engineering Services; RRS: Resource Recovery Services; WW: Wastewater; CA: Capital Asset, CAR: Capital Asset Replacement, Exp: Expansion, AT:

Advanced Treatment RW: Recycled Water, BP CA: Bay Point Capital Asset Rehabilitation, HHW: Household Hazardous Waste



Anticipated Project Budget Schedule:								
	FY22/23	FY23/24	FY24/25	FY25/26	FY26/27	5-Year Total		
Budget	\$ -	\$ 300,000	\$ -	\$ -	\$ -	\$ 300,000		

#### Funding Source: WW CAR, WW Exp, AT

	FY22/23	FY23/24	FY24/25	FY25/26	FY26/27	5-Year Total
District Funds	\$ -	\$ 300,000	\$ -	\$ -	\$ -	\$ 300,000
Debt Issuance	\$ -	\$ -	\$ -	\$ -	\$ -	\$ -
Grant Proceeds	\$ -	\$ -	\$ -	\$ -	\$ -	\$ -

## This page intentionally left blank.



#### Debt

The District typically secures long-term debt financing for construction of significant capital assets. Debt service is the annual or semi-annual payments. The District's Debt Management and Continuing Disclosure Policy is included in Appendix A.

Outstanding debt issued was used to fund improvements, replacements, and expansion of the WWTP and RWF facilities, conveyance and distribution systems, and wastewater collection systems. The primary funding source for repayment of debt issued for expansion purposes are CFCCs.

The District received a reaffirmation of its "AA" credit rating from Standard & Poor's in November 2015, which represents the District's strong capacity to meet its financial commitments. The primary reason for the reaffirmation was the Board's willingness to continue to adjust rates incrementally, and the very prudent approach to collect and set aside funds for acquisition or construction of new capital assets and maintenance, rehabilitation, and replacement of existing capital assets. Additionally, the District's strong financial performance, debt service coverage, and strong liquidity built on competitive rates; manageable capital plan with expansion costs historically financed from capacity fees; and, a stable and diverse customer base largely collected through the County's Teeter Plan supported the AA credit rating.

## **Current Debt Obligations**

## 2010 Recycled Water SRF Loan

The District entered into a loan contract with the SWRCB on July 8, 2009, for the purpose of financing the Antioch/Delta Diablo Sanitation District Recycled Water Project. The loan amount totaled \$6,325,503 with a stated interest rate of 0.077% per year over a 20-year term. The City of Antioch owed the District \$6.1 million of this amount as part of its cost share for the Antioch Recycled Water Project. As of June 30, 2021, the amount owed to the SWRCB by the District and from the City of Antioch to the District is \$2.9 million. Principal payments are due annually beginning on December 31, 2011, through FY30/31 and are paid from revenue received from the City of Antioch.

## 2011 Installment Sale Agreement

On June 9, 2011, the District entered into an installment sale agreement with Municipal Finance Corporation, which was subsequently assigned to City National Bank on June 22, 2011, for the purpose of financing a solar energy project. The agreement amount totaled \$2,344,210 with a stated interest of 4.9% per year and is payable from District revenues. Principal and interest payments are due semi-annually on December 24 and June 24, commencing December 24, 2011, and maturing on June 24, 2031. The outstanding loan, from a direct borrowing, contains a provision that, in an event of default, all principal components of the unpaid installment payments, together with all accrued and unpaid interest components, are immediately due.

## 2011 Wastewater State Revolving Fund Loan

The District entered into a loan contract with SWRCB on March 25, 2011, for the purpose of financing the Aeration System Improvement Project. The loan amount totaled \$5,041,873 with a stated interest rate of 2.60% per year. Principal payments are due annually beginning on April 3, 2014, through the FY32/33.

#### 2015 California Energy Commission Loan

The District entered into a loan agreement with the California Energy Resources Conservation Development Commission on October 10, 2013, for the purpose of financing the Energy Savings Project. The project consists of energy savings projects at the WWTP. The loan amount totaled \$700,000 at 1.0% interest per year on the unpaid principal. Principal and interest payments are due semi-annually beginning on December 22, 2015, through FY28/29.

#### 2015 Bay Point SRF Loan

On October 8, 2014, the District entered into a loan agreement with SWRCB for the purpose of financing the Bay Point Wastewater Infrastructure Repair and Rehabilitation Project (Phase 1). The loan principal totaled \$1,188,820 with a 30-year term and stated interest of 1.9% per year. Principal and interest payments are due semi-annually, on November 1 and May 1, commencing on November 1, 2015, and maturing on November 1, 2044.

#### 2016 Pittsburg SRF Loan

On October 24, 2014, the District entered into a loan agreement with SWRCB for the purpose of financing the Pittsburg Force Main Improvement Project. The loan principal totaled \$12,000,000 with a 30-year term and stated interest rate of 1.9% per year. Principal and interest payments are due semi-annually, on November 1 and May 1, commencing November 1, 2017, and maturing on November 1, 2046, from the Wastewater Capital Asset Replacement Fund (75%) and Wastewater Expansion Fund (25%).

#### 2016 Wastewater SRF Loan

On August 8, 2014, the District entered into a loan agreement with SWRCB for the purpose of financing the Bay Point Wastewater Infrastructure Repair and Rehabilitation Project (Phase 3). The loan principal totaled \$2,054,000 with a 30-year term and stated interest of 1.9% per year. Principal and interest payments are due semi-annually, on November 1 and May 1, commencing on November 1, 2016, and maturing on November 1, 2045.

#### 2020 Wastewater SRF Loan

On October 24, 2014, the District entered into a loan agreement with SWRCB for the purpose of financing the Pump Station Facilities Repair Project. The loan principal totaled \$13,500,000 with a 30-year term and stated interest of 1.9% per year. Principal and interest payments are due semi-annually, on July 31 and January 31, commencing on July 31, 2020, and maturing on July 31, 2051. As of June 30, 2022, the District has received \$11.6 million in loan proceeds.

#### 2021 Bay Point SRF Loan

On August 8, 2014, the District entered into a loan agreement with SWRCB for the purpose of financing the Bay Point Wastewater Infrastructure Repair and Rehabilitation Project (Final Phase 4). The loan principal totaled \$3,198,734 with a 30-year term and stated interest of 1.9% per year. Principal and interest payments are due semi-annually, on December 1 and June 1, commencing on December 1, 2021, and maturing on December 1, 2050.

## **Current Year Debt Transactions and Balances**

The Long-Term Obligation Balances as of June 30, 2021, are presented in Table 7 and include changes (additions and retirements) to long-term obligations during the year and estimated balances as of June 30, 2022.

Table 7 – Long-Term Obligation Changes and Balances estimated as of June 30, 2022

Direct Borrowings:	Original Issue Amount	Balance June 30,2021	Additions	Retirements	Balance June 30,2022
2010 RW SRF Loan	\$6,325,503	\$3,174,859	-	(\$316,387)	\$2,858,472
2011 WW Installment Note Payable	2,344,210	1,270,253	-	(85,415)	\$1,184,838
2011 WW SRF Loan	5,041,873	3,327,521	-	(239,842)	\$3,087,679
2015 WW CEC Loan	700,000	413,518	-	(49,905)	\$363,613
2015 Bay Point SRF Loan	1,188,820	988,509	-	(32,892)	\$955,617
2016 WW CAR/WW Exp SRF Loan	12,000,000	10,460,294	-	(314,829)	\$10,145,465
2016 WW SRF Loan	2,054,000	1,793,200	-	(56,703)	\$1,736,497
2020 WW SRF Loan	13,500,000	8,822,698	2,746,619	-	\$11,569,317
2021 WW SRF Loan	3,198,734	\$3,198,734	-	(82,905)	\$3,115,829
Total	\$46,353,140	\$33,449,586	\$2,746,619	(\$1,178,878)	\$35,017,327

## Outstanding Debt by Type

Outstanding Debt by Type for the past ten years is presented in Table 8 along with the population estimates and debt per capita for each year.

Table 8 – Outstanding Debt by Type

Fiscal Year	Wastewater COPs (1)	SRF Loans	Installment Note	CEC Loan	Total	Population Estimates <sup>(2)</sup>	Debt Per Cap (3)
12/13	\$11,714,312	\$11,568,040	\$2,072,577		\$25,354,929	195,392	130
13/14	9,067,882	10,854,596	1,923,203		21,845,681	198,473	110
14/15	6,237,347	10,134,156	1,764,088	\$630,000	18,765,591	200,942	93
15/16	\$3,310,000	11,570,850	1,594,676	655,696	17,131,222	203,759	84
16/17		19,464,968	1,542,156	608,219	21,615,343	204,971	105
17/18		20,258,304	1,483,830	560,267	22,302,401	207,057	108
18/19		21,624,398	1,419,331	511,833	23,555,562	214,327	110
19/20		21,897,344	1,348,274	462,927	23,708,545	214,862	110
20/21		31,765,815	1,270,254	413,518	33,449,587	215,394	155
21/22		\$33,468,876	\$1,184,838	\$363,613	\$35,017,327	218,683	160

## Source: Delta Diablo Audited Financial Statements Notes:

- 1) Certificates of Participation (COPs) Debt amounts exclude premiums, discounts, or other amortization amounts.
- 2) Includes accrued interest. Matured in 2016.
- 3) Debt per Capita = Total Debt/Population Estimate.

#### **Debt Service Requirements**

All principal, interest, and annual debt service requirements are presented in Table 9 for all long-term debt as of June 30, 2022. Beyond FY26/27, amounts are shown in five-year increments.

Table 9 – All Principal, Interest, and Annual Debt Service

Fiscal Year	Principal	Interest	Total
22/23	\$1,200,022	\$441,345	\$1,641,367
23/24	1,516,006	748,696	2,264,702
24/25	1,547,249	610,588	2,157,837
25/26	1,579,477	582,047	2,161,524
26/27	1,612,734	552,567	2,165,301
27/28-31/32	7,930,190	2,289,269	10,219,459
32/33-36/37	5,204,081	1,620,043	6,824,124
37/38-41/42	5,368,140	1,125,037	6,493,177
42/43-46/47	5,702,761	593,115	6,295,876
47/48-51/52	2,912,724	182,930	3,095,654
52/53	443,943	4,774	448,717
Total Payments Due	\$35,017,327	\$8,750,411	\$43,767,738

The Historical Fiscal Year Debt Service Summary by Loan is presented in Figure 5. This figure shows the total amount of debt service from each over the past ten years.

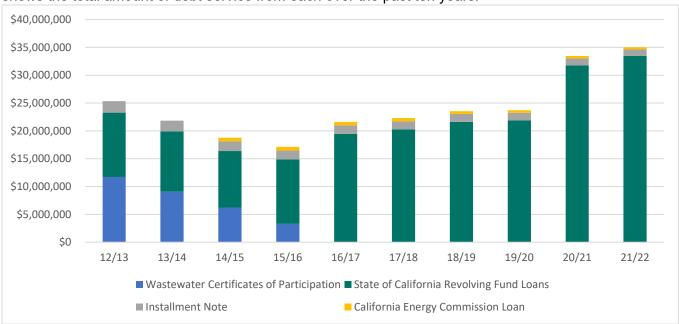


Figure 5 – Historical Fiscal Year Debt Service Summary by Loan

## Debt Service Coverage Ratio

The District's historical Net Revenue and Debt Service Coverage Ratio is presented in Table 10 and includes both the Net Revenue Available for Debt Service and the Debt Service Coverage. Existing District loan agreements include a required debt service coverage ratios of approximately 1.25. However, in order to ensure the highest credit ratings possible, the District's Debt Management and Continuing Disclosure Policy 3075 targets a more conservative ratio of at least 1.75 for financial planning and rate-setting purposes. This ratio also limits the amount of debt the District can participate in.

As can be seen in Table 10, the debt service coverage ratio was significantly lower before FY17/18. This is due to the fact that the Delta Diablo Integrated Finance Corporation (IFC) 1991 Certificates of Participation expired in FY16/17 which caused a reduction in the District's annual debt service. Since then, the District's debt service coverage ratio has substantially increased and exceeds the minimum requirement of 1.75.

Fiscal	Gross	Operating Expenses <sup>(2)</sup>	Net Revenue Available for Debt Service	Debt Se			
Year	Revenue <sup>(1)</sup>			Principal	Interest	Total	Coverage
12/13	\$33,132,257	\$26,900,926	\$6,231,331	\$3,635,223	\$700,029	\$4,335,252	1.44
13/14	34,899,113	23,290,357	11,608,756	4,172,818	248,160	4,420,978	2.63
14/15	35,286,790	21,959,461	13,327,329	4,194,555	233,724	4,428,279	3.01
15/16	37,518,348	23,704,164	13,814,184	4,253,312	226,260	4,479,572	3.08
16/17	38,922,690	26,392,906	12,529,784	4,178,887	221,286	4,400,173	2.85
17/18	38,307,711	29,154,382	9,153,329	1,000,849	381,817	1,382,666	6.62
18/19	44,886,542	29,119,248	15,767,294	973,476	412,175	1,385,651	11.38
19/20	44,604,470	28,567,732	16,036,738	1,053,186	437,985	1,491,171	10.75
20/21	52,069,161	25,325,223	26,743,938	1,074,221	420,278	1,494,499	17.89
21/22	\$48,785,909	\$26,908,664	\$21,877,245	\$1,178,878	\$489,372	\$1,668,250	13.11

Table 10 – Net Revenue and Debt Service Coverage Ratio

<sup>(1)</sup> All revenues including capacity charges and other capital contributions.

<sup>(2)</sup> Does not include depreciation and amortization.

## Section 5. Department Information

## Administration Department



The Administration Department consists of the Board, the General Manager's Office, Deputy General Manager, the Office Manager/Secretary to the Board, and administrative staff. In addition to the three Department Directors, the Office Manager/Secretary to the Board reports directly to the General Manager and oversees administrative staff who provide and administrative support for the District. The Administration Department Budget is presented in Table 11.

#### **Board of Directors**

The Board represents customers in the service area in guiding and directing District activities at a policy level. Key responsibilities for the Board include:

- Establishing District policies to guide regulatory, financial, and operational activities
- Guiding prioritized organizational strategic focus areas through the SBP and associated initiatives
- Reviewing and approving appropriate rates, CIPs, and associated budgets
- Providing support to the General Manager's implementation of key duties and responsibilities
- Conducting performance reviews for the General Manager and establishing associated compensation levels

### **General Manager's Office and Administration**

Key responsibilities for the General Manager include:

- Overseeing all aspects of District operations to ensure the District meets its core mission of protecting public health and the environment
- Fostering a culture of organizational excellence and sustained improvement
- Implementing a strategic, effective, and efficient approach to providing a high level of service to the District's customers
- Working under the guidance and direction provided by the Board, in accordance with established District policies and procedures and the SBP
- Ensuring high-quality Board communications to support effective decision making and organizational excellence
- Providing day-to-day guidance and direction to direct reports

#### Office Manager/Secretary to the Board

Key responsibilities for the Office Manager/Secretary to the Board include:

- Managing the Board and Committee meeting processes
- Preparing and distributing the agendas and minutes
- Publicizing the of notices of public hearings
- Coordinating compliance with Fair Political Practices Commission and the Brown Act
- Receiving of legal claims against the District
- Coordinating elections with the County Elections Office
- Arranging ethics training and Brown Act training for the Board and staff
- Managing the District's Records Management Program
- Responding to Public Records Act requests

Table 11 – Administration Department Budget

Administration Department						
Operating Budget Category	Budget FY20/21	Actual FY20/21	Budget FY21/22	Projected FY21/22	Proposed Budget FY22/23	
Salaries & Wages	\$1,018,264	\$959,874	\$962,099	\$890,122	\$1,282,678	
Employee Benefits	696,668	682,474	688,267	594,370	767,574	
Office & Operating	205,250	166,560	164,250	160,050	185,750	
Outside Services	219,000	110,417	159,000	175,500	175,500	
Chemicals		-		-	-	
Utilities		-		-	-	
Contingency Allowance	440,000	-	300,000	169,000	300,000	
Program Costs (Overhead)	-	-	-	-	-	
Total Operating Expense	\$2,579,182	\$1,919,325	\$2,273,616	\$1,989,042	\$2,711,502	

## **Business Services Department**



The Business Services Department consists of five divisions, including Finance, Human Resources and Risk Management, IT, Purchasing, and Public Information that report to the Business Service Director. The Business Services Department Budget is presented in Table 12. Key focus areas incorporate a range of finance and administrative priorities including:

- Developing rate-setting models and financial analyses for 5-year financial planning activities
- Developing and administering the operating budget and annual budget appropriations, including securing Board approval
- Completing the annual financial audit and Comprehensive Annual Financial Report
- Overseeing debt issuance and financial tracking
- Developing the CIP funding plan
- Managing OPEB and pension liabilities and related trust funds
- Ensuring Governmental Accounting Standards Board (GASB) updates are implemented
- Administrative focus areas include:
  - Overseeing labor relations including contract negotiations.
  - Overseeing regular upgrades of the District's ERP system.
- Managing the District's human resources, IT, procurement, and public information functions.

Table 12 – Business Services Department Budget

Business Services Department						
Operating Budget Category	Budget FY20/21	Actual FY20/21	Budget FY21/22	Projected FY21/22	Proposed Budget FY22/23	
Salaries & Wages	\$1,927,151	\$1,523,137	\$1,952,426	\$1,562,545	\$1,978,442	
Employee Benefits	1,199,751	913,100	1,197,215	812,113	1,209,813	
Office & Operating	759,740	621,739	825,693	801,456	999,738	
Outside Services	1,551,671	917,795	1,361,242	1,059,119	1,297,802	
Chemicals	-	-	-	-	-	
Utilities	163,775	104,637	163,775	163,775	173,601	
Contingency Allowance	-	-	-	-	-	
Program Costs (Overhead)	-	-	-	-	-	
Total Operating Expense	\$5,602,088	\$4,080,408	\$5,500,351	\$4,399,008	\$5,659,396	

## **Engineering Services Department**



The Engineering Services Department consists of three divisions, including Environmental Programs, Government Affairs, and Engineering Services that report to the Engineering Services Director/District Engineer. The Engineering Services Department Budget is presented in Table 13.

Key focus areas for the Engineering Services Department include:


- CIP Development and Implementation: Ensuring development of a targeted, prioritized CIP and guiding effective execution of complex projects during the planning, design, and construction phases.
- Infrastructure Inspection and Condition Assessment: Developing and managing an asset management-based program to ensure timely and robust inspection of wastewater collection and treatment system infrastructure elements.
- Master Planning: Overseeing preparation of planning documents to guide major decision making in the near term, while positioning the District to cost effectively address regulatory compliance issues and infrastructure upgrade considerations in the long term.
- Nutrient Management: Maintaining strong engagement in regional efforts to assess the need for future nutrient removal requirements, while leading assessments of innovative technologies that may support future, cost-effective plant upgrades to meet this need.
- Managing the HHW Program.
- Organizational Improvement: Identifying opportunities to improve workflow and department-wide capital project delivery, use of technology, internal and external communications, contractor oversight, and team-based approaches to project implementation.

- Regional program and legislative activities.
- Updating and enforcing compliance with District Standards: Reviewing development plans for conformance with District standards and inspection of newly constructed facilities.
- Technical assistance to the operational departments in support of various District initiatives.

Table 13 – Engineering Services Department Budget

Engineering Services Department						
Operating Budget Category	Budget FY20/21	Actual FY20/21	Budget FY21/22	Projected FY21/22	Proposed Budget FY22/23	
Salaries & Wages	\$1,219,142	\$1,361,014	\$879,405	\$1,082,548	\$737,021	
Employee Benefits	781,270	932,557	871,367	795,889	743,546	
Office & Operating	418,229	403,089	429,231	474,742	475,551	
Outside Services	734,086	795,550	854,458	837,196	956,358	
Chemicals	-	-	ı	-	-	
Utilities	864	780	886	873	926	
Contingency Allowance	-	-	-	-	-	
Program Costs (Overhead)	-	-	-	-	-	
Total Operating Expense	\$3,153,591	\$3,492,990	\$3,035,347	\$3,191,248	\$2,913,402	

## Resource Recovery Services Department



The Resource Recovery Services Department consists of four divisions, including Operations; Maintenance; Laboratory, and Safety that report to the Resource Recovery Services Director. The primary function of this department is to safely collect, treat, and dispose of wastewater in compliance with regulatory requirements, and to treat a portion of the treated wastewater for distribution and reuse as Title 22 recycled water.

Significant activities include operations and maintenance of pipelines, pumping stations, treatment facilities and power generation systems; fleet maintenance; and management of computerized process monitoring and control equipment. The Laboratory Division provides sample collection and analysis, interpretation of testing results, and preparation and submittal of laboratory data to regulatory agencies, ensuring the wastewater effluent and recycled water meets all applicable discharge requirements and water quality standards.

Key focus areas for the Resource Recovery Services Department include:

- Wastewater Treatment: Enhance the process monitoring and control system capabilities to ensure continued compliance with more stringent regulatory permit requirements.
- Master Planning: Directly engage in the Resource Recovery Master Plan development to support prioritization and implementation of capital asset investment and optimization of operations and maintenance activities.
- Laboratory Testing Data: Integrate process monitoring and laboratory testing data for tracking via "dashboard".

- Energy Efficiency: Support development of a formalized Energy Management Plan to identify and implement energy conservation and efficiency measures.
- Asset Management: Participate in the development of a comprehensive AMP to optimize repair, rehabilitation, and replacement of capital assets

Table 14 – Resource Recovery Services Department Budget

Resource Recovery Services Department						
Operating Budget Category	Budget FY20/21	Actual FY20/21	Budget FY21/22	Projected FY21/22	Proposed Budget FY22/23	
Salaries & Wages	\$6,018,470	\$5,886,521	\$6,194,602	\$5,882,208	\$6,537,951	
Employee Benefits	4,197,862	3,972,265	4,440,717	3,852,887	4,759,319	
Office & Operating	1,882,191	1,754,152	1,892,186	1,641,302	1,760,753	
Outside Services	1,885,049	1,286,972	1,697,729	1,569,495	2,147,025	
Chemicals	1,725,750	1,478,113	1,746,008	1,572,000	2,192,900	
Utilities	1,781,500	1,940,034	2,135,000	2,272,500	2,373,200	
Contingency Allowance	60,000	-	10,000	-	-	
Program Costs (Overhead)	400,000	31,715	410,000	538,974	630,000	
Total Operating Expense	\$17,950,822	\$16,349,772	\$18,526,242	\$17,329,366	\$20,401,148	

# Appendix A - Glossary & Financial Policies

## **Table of Contents**

(sections and subsections are not hyperlinked)

Fixed Asset Policy 202	84
Investment of District Funds Policy 3020	86
Other Post-Employment Benefits Trust Funding Policy 3025	97
Pension Benefits Trust Funding Policy 3030	98
Sewer Service Charge Refund/Adjustments Policy 3035	99
Purchasing Policy 3050	100
Environmentally Preferable Purchasing Policy 3065	104
Surplus Policy 3070	116
Debt Management and Continuing Disclosure Policy 3075	107

## This page intentionally left blank.



## **Delta Diablo**

ADMINISTRATIVE POLICY HANDBOOK
POLICY TITLE: Fixed Asset Policy

POLICY NUMBER: 202 PROCEDURE: N/A

DATE ADOPTED: October 8, 2003

DATE SUPERSEDED: April 11, 2001 (Reso. No. 8/2001)

<u>PURPOSE</u>: To establish District Policy for financial reporting of capital assets, and to provide for the assignment of responsibilities to identify the need for effective control procedures over District fixed assets.

#### **POLICY**

## A. General Policy / Responsibility

It is the policy of Delta Diablo Sanitation District that fixed assets be properly accounted for and secured. It is the responsibility of the Finance Department to ensure fixed assets will be tagged and inventoried on a regular basis, and, as appropriate, accounted for by fund and asset category. It is the responsibility of District Division and Department Heads to ensure proper budgeting and purchasing guidelines are followed, and that fixed assets are adequately controlled and used for appropriate District purposes and to secure such fixed assets. The General Manager shall ensure administrative procedures are in place to implement this policy.

### B. Capitalization Threshold

For financial reporting purposes, the District shall establish a capitalization threshold of \$5,000 for all items with an expected life of greater than one year.

## C. <u>Fixed Assets</u>

In general, all fixed assets, including furniture & fixtures, buildings, machinery, and equipment, with an original cost equal to or greater than the capitalization threshold, will be subject to accounting and reporting (capitalization). All costs associated with purchase or construction should be considered, including ancillary costs such as: taxes, freight and transportation charges, site preparation expenditures, installation charges, professional fees, and legal costs directly attributable to asset acquisition.

## D. <u>Capital Assets / Infrastructure Projects</u>

Assets constructed by the District shall be capitalized if the project is in the nature of a significant addition; or major betterment, improvement, or replacement that significantly prolongs the capital asset's life or expands its usefulness beyond three years. The basis of valuation for capital assets constructed by District personnel should be the costs of

material, direct labor and overhead costs that are identifiable to the project. Projects constructed under contract for the District shall also include the contract cost.

A capital asset is real or personal property that has a cost equal to or greater than the capitalization threshold and has an estimated useful life extending beyond three years. Capital assets should be reported at their original historical cost/purchase price (including capitalized interest costs, if applicable) plus ancillary charges necessary to place the asset into its intended use. Ancillary charges include costs directly attributable to asset acquisition, such as transportation, installation, and site preparation costs. Capital assets donated to the District must be capitalized at their estimated fair value (plus any ancillary costs) at the date of receipt.

If the project represents a routine, recurring expenditure, or ordinary repair that maintains the existing condition of the asset or restores it to normal operating efficiency, the project should not be capitalized, regardless of the amount of the project, but should be expensed as repairs and maintenance in the year incurred.

## E. Inventory Control

The General Manager shall ensure procedures are implemented to inventory and track the fixed assets. In general, the inventory control is applied to movable fixed assets and not capital assets. Where appropriate, this will include inventory which do not meet the capitalization threshold and are not depreciated.

POLICY TITLE: Investment of District Funds

POLICY NUMBER: 3020 PROCEDURE: N/A

DATE ADOPTED: February 12, 2020 (Supersedes 2/13/19)

DATE SUPERSEDED: February 13, 2019

#### 3020.1 Introduction

The purpose of this policy is to identify various policies and procedures that enhance opportunities for a prudent and systematic investment policy and organize and formalize investment-related activities.

The investment policies and practices of Delta Diablo (District) are based on state law and prudent money management. All funds governed by this policy will be invested in accordance with this policy and Article 2 of Chapter 4 of the California Government Code Sections 53600 through 53659, the authority governing investments for the District.

## **3020.2** Scope

This policy applies to all financial assets of the District under its direct control and authority and accounted for in the annual Basic Financial Statements, unless explicitly excluded. Excluded funds may have different criteria or legal bases related to allowed investments.

Proceeds of debt issuances are governed by provisions of their specific bond indentures or resolutions. If the bond documents are silent as to the permitted investments, bond proceeds shall be invested in accordance with investment objectives of this policy. The identification of alternatives by the Board of Directors shall follow the Objectives of this policy.

This policy does not cover funds held by retirement systems, the Deferred Compensation program, or the Other Post-Employment Benefits (OPEB) Trust.

#### 3020.3 Objectives

The primary objectives, in priority order, of the District's investment activities shall be:

- **3020.3.1** Safety. Safety of principal is the foremost objective of the investment program. District's investments shall be undertaken in a manner that seeks to ensure preservation of capital in the portfolio.
- **3020.3.2** Liquidity. The District's investment portfolio will remain sufficiently liquid to enable the District to meet its cash flow requirements.
- **3020.3.3** Return on Investment. The District's investment portfolio shall be designed with the objective of attaining a rate-of-return on its investments that exceeds

the Local Agency Investment Fund (LAIF) and is comparable to the six-month Treasury index consistent with the constraints imposed by the prevailing economic conditions and by its safety objective and cash flow considerations.

In a diversified portfolio, it must be recognized that occasional measured losses are inevitable and must be considered within the context of the overall portfolio's investment return, provided diversification has been implemented.

- **3020.3.4** Benchmark for Investment. The performance of the portfolio will be measured against a benchmark with similar characteristics to the District's portfolio. This benchmark will be used to provide a comparison of risk and return in evaluating the District's investment strategy over time.
- **3020.3.5** Diversification. The investment portfolio will be diversified to avoid incurring unreasonable and avoidable risks regarding specific security types or individual financial institutions. This shall also conform with applicable sections of the Government Code.
- 3020.3.6 Prudence. All persons authorized to make investment decisions on behalf of the District are trustees and therefore fiduciaries subject to the "prudent investor" standard. When investing, reinvesting, purchasing, acquiring, exchanging, selling, or managing public funds, a trustee shall act with care, skill, prudence and diligence under circumstances then prevailing, including, but not limited to, the general economic conditions and the anticipated needs of the District that a prudent person acting in a like capacity and familiarity with those matters would use in the conduct of funds of a like character and with like aims, to safeguard the principal and maintain the liquidity needs of the District.

Authorized individuals acting in accordance with this Policy and written procedures and exercising due diligence shall be relieved of personal responsibility for an individual security's credit risk or market price changes, provided deviations from expectations are reported in a timely fashion. "Timely" reporting means notification of the General Manager and the Board within five business days of any determination that a deviation exists or has occurred.

## **3020.4** Delegation of Authority

Management responsibility for the investment program is hereby delegated to the General Manager. This delegation is a factor that may be reviewed as part of the annual presentation of an investment policy to the Board of Directors. The General Manager may delegate to appropriately experienced subordinate staff, the responsibility for all transactions undertaken in conformance with this policy. The General Manager shall assure the establishment of a system of controls to regulate the activities of subordinate officials and their procedures.

District staff shall follow the policy and established procedures and such other written instructions as are provided.

The Finance Committee will periodically review the implementation of the District's investment program to determine whether it is consistent with the investment policy as approved by the Board. The Committee shall review annually and as otherwise needed to determine general strategies and monitor results.

#### **3020.5**. Ethics and Conflict of Interest

Officers and employees involved in the investment process shall refrain from personal business activities that could conflict with proper execution of the investment program, or which could impair their ability to make impartial decisions. Officers and employees involved in the investment process shall abide by the District's Conflict of Interest Code, California Government Code Section 1090 et seq. and the California Political Reform Act (California Government Code Section 81000 et seq.) as it exists now or may be modified by the State Legislature in the future.

#### 3020.6 Internal Controls

The General Manager shall assure the development and implementation of such administrative procedures and internal controls which are considered prudent, given the size of the organization and the complexity of investments. The internal controls will be reviewed with the independent auditor. The controls shall be designed to prevent employee error, misrepresentations by third parties, or imprudent actions by employees or officers of the District.

#### **3020.7** Qualified Financial Institutions and Broker/Dealers

The District shall transact investment business only with banks, savings and loans, and registered securities dealers. All broker/dealers should be dealers regularly reporting to the Federal Reserve Bank and shall maintain an office in the State of California. The District will solicit multiple bids and offers on investment transactions from the District's approved broker/dealers. If an investment adviser is used, they may use their own list of approved broker/dealers and financial institutions for investment purposes. All financial institutions and broker/dealers who desire to become bidders for investment transactions must provide the District with the following:

- Audited financial statements
- Three local government references, preferably California special districts
- Proof of National Association of Securities Dealers' certification
- Proof of California registration
- Certification of having read and agreeing to abide by the District Investment Policy

A periodic review of the financial condition and registrations of approved financial institutions and broker/dealers shall be conducted, including recertification of having read and agreeing to abide by the District's investment policy.

#### 3020.8 Investments

California Government Code Section 53601 governs the investments permitted for purchase by the District. Within the investments permitted by Code, the District seeks to further restrict eligible investment to the investments listed under Authorized Instruments below. Percentage limitations, where indicated, apply at the time of purchase. Rating requirements where indicated, apply at the time of purchase. In the event a security held by the District is subject to a rating change that brings it below the minimum specified rating requirement, the Business Services Director shall notify the General Manager and the Board of the change. The course of action to be followed will then be decided on a case-by-case basis, considering such factors as the reason for the rate drop, prognosis for recovery or further rate drops, and the market price of the security.

#### **Authorized Instruments**

- **3020.8.1** U.S. Treasuries. Government obligations for which the full faith and credit of the United States are pledged for the payment of principal and interest.
- **3020.8.2** Federal Agency securities. Federal agency or United States government-sponsored enterprise obligations, participations, or other instruments, including those issued by or fully guaranteed as to principal and interest by federal agencies or United States government-sponsored enterprises.
- 3020.8.3 State of California or any local agency within the State. Obligations of the State of California or any local agency within the state, including bonds payable solely out of revenues from a revenue-producing property owned, controlled or operated by the state or any local agency or by a department, board, agency or authority of the state or any local agency; provided that the obligations are rated in one of the two highest categories by one or more nationally-recognized statistical rating organization (NRSRO).
- 3020.8.4 Bankers' Acceptances. Bankers' acceptances issued by domestic or foreign banks, which are eligible for purchase by the Federal Reserve System. Purchases of bankers' acceptances may not exceed 180 days maturity. Eligible banker's acceptances are restricted to issuing financial institutions with short-term paper rated in the highest category by one or more NRSROs. Investments in banker's acceptances are further limited to 40 percent of the District's investment portfolio with no more than 30 percent invested in the bankers' acceptances of any one commercial bank.

- 3020.8.5 Commercial Paper. Commercial paper rated in the highest category by one or more NRSROs. The entity that issues the commercial paper shall meet all of the following conditions in either paragraph (1) or paragraph (2):
  - 3020.8.5.1 The entity meets the following criteria: (A) Is organized and operating in the United States as a general corporation, (B) Has total assets in excess of five hundred million dollars (\$500,000,000), and (C) Has debt other than commercial paper, if any, that is rated in a rating category of "A" or its equivalent or higher by a NRSRO.
  - 3020.8.5.2 The entity meets the following criteria: (A) Is organized within the United States as a special purpose corporation, trust, or limited liability company, (B) Has program wide credit enhancements including, but not limited to, over collateralization, letters of credit, or surety bond, and (C) Has commercial paper that is rated A-1" and/or "P-1" or its equivalent or higher by a NRSRO.

Purchases of eligible commercial paper may not exceed 270 days maturity nor represent more than 10 percent of the outstanding paper of an issuing corporation. Investments in commercial paper are limited to a maximum of 25 percent of the District's investment portfolio.

3020.8.6 U.S. Corporate Debt. Medium-term corporate notes issued by corporations organized and operating within the United States or by depository institutions licensed by the U.S. or any state and operating within the U.S. Medium-term corporate notes shall be rated in a rating category "A" or its equivalent or better by an NRSRO.

Purchase of medium-term corporate notes may not exceed 30 percent of the District's investment portfolio.

3020.8.7 Negotiable Certificates of Deposit. As authorized in Government Code Section 53601(i), no more than 30 percent of the District's investment portfolio may be invested in negotiable certificates of deposit issued by a nationally or state-chartered bank, a state or federal savings association, a state or federal credit union, or by a state-licensed branch of a foreign bank. The District may not invest in certificates of deposit issued by a state or federal credit union if any member of the District Board, General Manager, or any other employee with investment decision-making authority also serves on the Board of directors, or any committee appointed by the Board of directors, or the credit committee or the supervisory committee of the state or federal credit union issuing the certificate of deposit.

- Purchase of negotiable certificates of deposit may not exceed 30 percent of the District's investment portfolio and are limited to a maximum maturity of five years.
- 3020.8.8 Supranationals. The District may invest in United States dollar denominated senior unsecured unsubordinated obligations issued or unconditionally guaranteed by the International Bank for Reconstruction and Development, International Finance Corporation, or Inter-American Development Bank, with a maximum remaining maturity of five years or less, and eligible for purchase and sale within the United States. Investments under this subdivision shall be rated in a rating category of "AA" or its equivalent or better by an NRSRO.
  - Purchases of supranationals shall not exceed 30 percent of the agency's monies that may be invested pursuant to this section.
- **3020.8.9** State of California's Local Agency Investment Fund (LAIF). The District may invest in LAIF. Investment in each LAIF account may not exceed the current approved maximum deposit allowed by LAIF.
- 3020.8.10 Local Government Investment Pools (LGIP). Upon approval of the Board of Directors by adoption of a Resolution the District may participate in other public agency investment pools, which serve to invest public agency funds in conformance with applicable California law and are rated "AAA" by one or more NRSROs. Participation in such a pool shall be consistent with the objectives stated as part of this policy.
- 3020.8.11 Shares of beneficial interest issued by a joint powers authority (JPA). Organized pursuant to Section 6509.7 that invests in the securities and obligations authorized by subdivisions (a) to (q) of California Government Code Section 53601, inclusive. Each share shall represent an equal proportional interest in the underlying pool of securities owned by the JPA. To be eligible under this section, the JPA issuing the shares shall have retained an investment adviser that meets all of the following criteria:
  - 3020.8.11.1 The entity meets the following criteria: (A) The adviser is registered or exempt from registration with the Securities and Exchange Commission. (B) The adviser has not less than five years of experience investing in the securities and obligations authorized in subdivisions (a) to (q) of California Government Code 53601, inclusive. (C) The adviser has assets under management in excess of five hundred million dollars (\$500,000,000).
- **3020.8.12** Insured savings account or money market account. All savings account or money market accounts must be collateralized in accordance with California Government Code Section 53561. The District, at its discretion, may waive

the collateralization requirements for any portion of the deposit that is covered by federal insurance.

3020.8.13 Money Market Mutual Funds. Shares of beneficial interest issued by diversified management companies that are money market funds registered with the Securities and Exchange Commission under the Investment Company Act of 1940 (15 U.S.C. §. 80a-1, et seq.)

The District may invest in shares of beneficial interest issued by company shall have met either of the following criteria: (1) Attained the highest ranking or the highest letter and numerical rating provided by not less than two NRSROs. (2) Retained an investment adviser registered or exempt from registration with the securities and exchange commission with not less than five years' experience managing money market mutual funds with assets under management in excess of five hundred million dollars (\$500,000,000).

The purchase price of shares of beneficial interest purchased pursuant to this subdivision shall not include any commission that the companies may charge. Investments in Money Market Mutual Funds are further limited to 15 percent of surplus funds.

3020.8.14 Mortgage-backed and Asset-backed Securities: Mortgage pass-through securities; collateralized mortgage obligations; mortgage- backed or other pay-through bonds; equipment lease-backed certificates; consumer receivable pass-through certificates; or consumer receivable-backed bonds rated "AA" or its equivalent or better by an NRSRO and with a remaining maturity of five years or less. The combined base value of this instrument is not to exceed 20 percent of the agency's surplus monies.

### **3020.9** Maximum Maturity

Selection of investment maturities in conformance with the Government Code restrictions shall be based on a review of cash flow forecasts. Maturities will be scheduled to permit the District to meet all projected obligations.

Unless otherwise specified in this section, no investment shall be made in any security, other than a security underlying a repurchase, reverse repurchase, or investment agreement as authorized by this section that at the time of the investment has a term remaining to maturity in excess of five years.

### **3020.10.** Sales Prior to Maturity

Securities shall not be purchased directly by Staff for the specific purpose of trading. However, sales prior to maturity are permitted under the following circumstances: (1) to meet an unanticipated disbursement; or (2) earn a higher overall rate of return by selling a security and reinvesting the proceeds. Certain investment opportunities may involve the

recognition of value losses. Book value trading losses are permitted. Any trading loss greater than 1 percent of principal value of any investment holding requires the following: (1) explanation of source of loss, (2) rationale for transactions resulting in recognition of loss, and (3) estimation of time necessary to recoup the loss.

## **3020.11** Reporting Requirements

Quarterly, District staff shall present the Board with a report which conforms with the requirements of Government Code Section 53646(b). The quarterly report also shall (i) state compliance of the portfolio to the statement of investment policy, or manner in which the portfolio is not in compliance, (ii) include a description of any of the District funds, investments, or programs that are under the management of contracted parties, including lending programs, and (iii) include a statement denoting the ability of the District to meet its expenditure requirements for the next six months, or provide an explanation as to why sufficient money shall, or may not, be available. The quarterly report shall be submitted by the second regularly scheduled meeting of the Board of Directors following the end of the quarter.

## **3020.12** Safekeeping and Custody

All securities purchased by or on behalf of the agency, whether negotiable, bearer, registered, or non-registered, shall be delivered, either by book entry or physical delivery, to the District's third-party custodian, and held in the District's name. The third-party custodian shall be independent from the company or firm which sold the security and from its investment adviser if it chooses one.

The only exceptions to the foregoing are LAIF, LGIPs, Certificates of Deposit, and money market funds since the purchased securities are not deliverable. In all cases, purchased securities shall be held in the District's name.

#### **3020.13** Investment Policy Review

Annually, District staff may present the Board with a statement of investment policy, which the Board must consider at a public meeting. Any changes to the policy shall also be considered by the Board at a public meeting.

**3020.14** Glossary

**AGENCIES:** Federal agency securities and/or Government-sponsored enterprises.

**ASKED:** The price at which securities are offered.

**BANKERS' ACCEPTANCE (BA)**: A draft or bill or exchange accepted by a bank or trust company. The accepting institution guarantees payment of the bill, as well as the issuer.

**BENCHMARK:** A comparative base for measuring the performance or risk tolerance of the investment portfolio. A benchmark should represent a close correlation to the level of risk and the average duration of the portfolio's investments.

**BID:** The price offered by a buyer of securities. (When you are selling securities, you ask for a bid.) See Offer.

**BROKER:** A broker brings buyers and sellers together for a commission.

CAMP (the California Asset Management Program): A California Joint Powers Authority (CAJPA) established in 1989 to provide California public agencies, together with any bond trustee acting on behalf of such public agency, assistance with the investment of and accounting for bond proceeds and surplus funds. For bond proceeds, the objective of CAMP is to invest and account of such proceeds in compliance with arbitrage management and rebate requirements of the Internal Revenue Service. The program includes the California Asset Management Trust, a California common law trust organized in 1989. The Trust currently offers a professionally managed money market investment portfolio, the Cash Reserve Portfolio, to provide public agencies with a convenient method of pooling funds for temporary investment pending their expenditure. The Trust also provides recordkeeping, custodial and arbitrage rebate calculation services for bond proceeds. As part of the program, public agencies may also establish individual, professionally managed investment accounts.

The pool seeks to attain as high a level of current income as is consistent with the preservation of principal. The Pool purchases only investments of the type in which public agencies are permitted by statute to invest surplus funds and proceeds of their own bonds.

**CERTIFICATE OF DEPOSIT (CD):** A time deposit with a specific maturity evidenced by a Certificate. Large-denomination CD's are typically negotiable.

**COLLATERAL:** Securities, evidence of deposit or other property, which a borrower pledges to secure repayment of a loan. Also refers to securities pledged by a bank to secure deposits of public monies.

**COMPREHENSIVE ANNUAL FINANCIAL REPORT (CAFR):** The official annual report of the (entity). It includes five combined statements for each individual fund and account group prepared in conformity with GAAP. It also includes supporting schedules necessary to demonstrate compliance with finance-related legal and contractual provisions, extensive introductory material, and a detailed Statistical Section.

**DEALER:** A dealer, as opposed to a broker, acts as a principal in all transactions, buying and selling for his own account.

**DIVERSIFICATION:** Dividing investment funds among a variety of securities offering independent returns.

**FEDERAL CREDIT AGENCIES:** Agencies of the Federal government set up to supply credit to various classes of institutions and individuals, e.g., S&L's, small business firms, students, farmers, farm cooperatives, and exporters.

**FEDERAL DEPOSIT INSURANCE CORPORATION (FDIC):** A federal agency that insures bank deposits, currently up to \$250,000 per entity.

**FEDERAL RESERVE SYSTEM:** The central bank of the United States created by Congress and consisting of a seven-member Board of Governors in Washington, D.C., 12 regional banks and about 5,700 commercial banks that are members of the system.

**JOINT POWERS AUTHORITY POOLS:** JPA Pools are local government investment pools comprised of at least two entities and accredited by the CAJPA. Each share shall represent an equal proportional interest in the underlying pool of securities owned by the JPA. To be eligible, the JPA issuing the shares shall have retained an investment adviser that meets all of the following criteria: (1) the adviser is registered or exempt from registration with the Securities and Exchange Commission, (2) the adviser has not less than five years of experience investing in the securities and obligations in Section 53601, subdivisions (a) to (n), and (3) the adviser has assets under management in excess of five hundred million dollars (\$500,000,000).

**LIQUIDITY:** A liquid asset is one that can be converted easily and rapidly into cash without a substantial loss of value. In the money market, a security is said to be liquid if the spread between bid and asked prices is narrow and reasonable size can be done at those quotes.

**LOCAL GOVERNMENT INVESTMENT POOL (LGIP):** The aggregate of all funds from political subdivisions that are placed in the custody of the State Treasurer for investment and reinvestment.

**MARKET VALUE:** The price at which a security is trading and could presumably be purchased or sold.

**MATURITY:** The date upon which the principal or stated value of an investment becomes due and payable.

**MONEY MARKET**: The market in which short-term debt instruments (bills, commercial paper, bankers' acceptances, etc.) are issued and traded.

**OFFER**: The price asked by a seller of securities. (When you are buying securities, you ask for an offer.) See Asked and Bid.

PORTFOLIO: Collection of securities held by an investor.

**PRUDENT PERSON RULE:** An investment standard. In some states the law requires that a fiduciary, such as a trustee, may invest money only in a list of securities selected by the custody state—the so-called legal list. In other states the trustee may invest in a security if it

is one which would be bought by a prudent person of discretion and intelligence who is seeking a reasonable income and preservation of capital.

**RATE OF RETURN:** The yield obtainable on a security based on its purchase price or its current market price. This may be the amortized yield to maturity on a bond the current income return.

**REPURCHASE AGREEMENT (REPO):** A holder of securities sells these securities to an investor with an agreement to repurchase them at a fixed price on a fixed date. The security "buyer" in effect lends the "seller" money for the period of the agreement, and the terms of the agreement are structured to compensate him for this.

**REVERSE REPURCHASE AGREEMENT (REVERSE REPO)**: A reverse-repurchase agreement (reverse repo) involves an investor borrowing cash from a financial institution in exchange for securities. The investor agrees to repurchase the securities at a specified date for the same cash value plus an agreed upon interest rate. Although the transaction is similar to a repo, the purpose of entering into a reverse repo is quite different. While a repo is a straightforward investment of public funds, the reverse repo is a borrowing.

**SAFEKEEPING:** A service to customers rendered by banks for a fee whereby securities and valuables of all types and descriptions are held in the bank's vaults for protection.

**SECURITIES & EXCHANGE COMMISSION:** Agency created by Congress to protect investors in securities transactions by administering securities legislation.

**TREASURY BILLS:** A non-interest-bearing discount security issued by the U.S. Treasury to finance the national debt. Most bills are issued to mature in three months, six months, or one year.

**TREASURY BONDS:** Long-term coupon-bearing U.S. Treasury securities issued as direct obligations of the U.S. Government and having initial maturities of more than 10 years.

**TREASURY NOTES:** Medium-term coupon-bearing U.S. Treasury securities issued as direct obligations of the U.S. Government and having initial maturities from two to 10 years.

**YIELD:** The rate of annual income return on an investment, expressed as a percentage. (a) INCOME YIELD is obtained by dividing the current dollar income by the current market price for the security. (b) NET YIELD or YIELD TO MATURITY is the current income yield minus any premium above par or plus any discount from par in purchase price, with the adjustment spread over the period from the date of purchase to the date of maturity of the bond.

POLICY TITLE: Other Post-Employment Benefits Trust Funding

POLICY NUMBER: 3025 PROCEDURE: N/A

DATE ADOPTED: February 10, 2010

**3025.1 Purpose:** It is the intent of the District to fund its Other Post Employment Benefit (OPEB) Trust Fund within 30 years with minimal impacts on District rate payers. Such funding will be based on the actuarially calculated OPEB liability, which shall be updated at least bi-annually.

**3025.2 Budgeted Retiree Medical Premiums:** Following the adoption of each fiscal year's operating budget, District staff shall transfer all funds budgeted for retiree medical premiums to be paid that year to the District's OPEB Trust Fund.

**3025.3 Annual Additional Funding:** Following the acceptance of each fiscal year's audited financial statements for the District, the Board will make a determination as to how much of that year's remaining annual required contribution (ARC) will be funded by the District and deposited to the OPEB trust fund from all or part of the following sources in the order listed below:

- 1. Unanticipated revenue streams (either one-time or ongoing)
- 2. Sewer Service Charge revenues exceeding planned levels for the prior fiscal year
- 3. Unused wastewater operating contingency funds from the prior fiscal year
- 4. Wastewater operating budget savings from the prior fiscal year
- 5. Ad valorem tax revenues
- The wastewater general fund

This approach gives the Board the discretion to make OPEB funding decisions annually, taking into account then current economic conditions and other factors.

**3025.4 Employee Contributions to the OPEB Trust:** Any future provision for employee's funding part of the OPEB obligation would be established through an amendment to each bargaining unit's Memorandum of Understanding, and would require that all bargaining units participate under the same terms and conditions.

POLICY TITLE: Pension Benefits Trust Funding

POLICY NUMBER: 3030 PROCEDURE: N/A

DATE ADOPTED: July 13, 2016

**3030.1 Purpose:** It is the intent of the District to make its full actuarially determined contributions into the California Public Employees' Retirement System (CalPERS) and Contra Costa County Employees' Retirement Association (CCCERA) pension trust funds. In addition, the District desires to set aside additional funds in a separate qualified trust fund, the Public Agencies Post-Employment Benefits Trust (PAPEBT) with the Public Agency Retirement Services (PARS), which may in the future be directed into either the CalPERS and/or CCCERA pension trust funds.

**3030.2** Existing and Budgeted Contributed Benefit Savings Funds: Upon establishment of the District's PAPEBT, all funds then residing in the District's Contributed Benefit Savings reserve shall be transferred to the PAPEBT, along with any additional funds set-aside for that purpose prior to adoption of the next fiscal year's operating budget. Following the adoption of each fiscal year's operating budget, District staff shall transfer all funds budgeted for Contributed Benefit Savings set-aside that year into the District's PAPEBT. This provides the greatest potential for enhanced returns on investment for such funds.

**3030.3** Future Additional Funding: Once the District's Other Post-Employment Benefits (OPEB) Trust Fund is fully funded pursuant to the Board's approved Administrative Policy No. 3025 – *Other Post-Employment Benefits Trust Funding*, additional funding, primarily unanticipated revenue streams (either one-time or ongoing), as described in Section 3025.3 of that policy shall be redirected to the PAPEBT as long as the OPEB Trust Fund remains fully funded.

**3030.4 Investment of Funds:** Funds invested with PARS shall be placed in the Balanced HighMark Active Plus portfolio.

POLICY TITLE: Sewer Service Charge Refund/Adjustments

POLICY NUMBER: 3035 PROCEDURE: N/A

DATE ADOPTED: November 4, 2009

<u>PURPOSE</u>: To establish standard policy and for the issuance of refunds for previously levied sewer service charges for the annual sewer operations and maintenance charges. Typically, sewer service charges are calculated annually and the majority of the charges are collected by the Contra Costa County Tax Collector as part of the annual property tax bill.

## 3035.1 General Policy/Responsibility

It is the policy of Delta Diablo Sanitation District that all refunds shall be issued in accordance with this policy. The General Manager has the authority to issue and shall ensure that administrative procedures are in place to implement this policy.

#### 3035.2 Claim Submittal

A written claim for refund must be filed at the District Offices at 2500 Pittsburg-Antioch Highway, Antioch, California, 94509. In order to be considered, the claim must be in writing and be dated and signed by the claimant. The claim shall identify the property for which the refund is requested and explain what the billing discrepancy is. In order to be considered for a refund, the claimant must have been the property owner and paid the sewer service charges for the period in question. Finance Staff shall investigate all claims received to determine their validity. All information submitted by the customer shall be considered.

In the event that the District Staff discovers billing errors before a claim is filed, the District may work directly with the property owner to initiate a refund based on proper documentation and without requiring the filing of a written claim.

## 3035.3 Statute of Limitations for Refunds and/or Billing Adjustments

All claims for refunds and/or adjustments to billed sewer service charges shall only be considered if the claim for an adjustment is filed within four years of the date the billing was issued.

#### 3035.4 Form of Refund

In the event that an adjustment is warranted, and payment of the disputed bill has been verified, and with approval by the General Manager or his designee, District Staff may issue a payment directly to the property owner in accordance with this policy. In the event that an adjustment is warranted, and the disputed bill has not been paid, a corrected billing shall be issued. Interest shall not be paid on any amount refunded or credited as the result of an adjustment of charges.

ADMINISTRATIVE POLICY HANDBOOK POLICY TITLE: Purchasing Policy

POLICY NUMBER: 3050 PROCEDURE: N/A

DATE ADOPTED: June 11, 2008

**3050.1 Purpose.** The purpose of this chapter is to set forth policy for the purchase of supplies, material, equipment and services and to clearly define the authority of the purchasing function. This chapter shall not apply to public works projects.

#### 3050.2 Definitions.

- "Professional services" means the services rendered by persons who are members of a recognized profession or who possess a special skill. Such services are generally acquired to obtain information, advice, training or direct assistance. "Professional services" includes any type of professional service that may be lawfully rendered but does not include work performed under a contract for a public works project.
- "Public works project" means the erection, construction, improvement, or alteration, excluding repair and maintenance, of (1) public buildings and other works; (2) streams, bays, waterfronts, embankments or other work for protection against overflow; (3) streets and related improvements, including lighting and signaling systems; (4) sewer and water systems; (5) parks, playgrounds, recreational and scenic areas.
- "Responsible bidder" means a person or entity that has the capability in all respects to perform fully the contract requirements.
- "Responsive bidder" means a person or entity who has submitted a bid which conforms in all material respects to the invitations for bids or requests for proposals.
- "Services" means any and all work performed and any and all services rendered by independent contractors, with or without the furnishing of material, excluding 1) professional services and 2) work performed under contracts for public works projects.
- "Supplies," "materials," and "equipment" mean any and all articles or things which shall be furnished to or used by any department of the District, including those items purchased by the District and furnished to contractors for use in public works projects.
- **3050.3** Establishment of centralized purchasing. In order to 1) implement efficient procedures for the purchase of supplies, material, equipment and services at the lowest possible cost, with appropriate fitness for purpose and quality needed, 2) exercise positive financial control over purchases, and 3) clearly define authority for the purchasing function, a centralized purchasing system is established.

- **3050.4 Purchasing organization.** There is created a centralized purchasing organization in which is vested authority to 1) purchase supplies, material, equipment and services, 2) create and maintain policies for the management of inventory, and 3) perform duties as assigned by ordinance or regulation.
- **3050.5** Exemptions from centralized purchasing. The Purchasing Manager may authorize, in writing, any department to purchase or contract for specified supplies, material, equipment and services, independently of the Purchasing Department, but shall require that such purchases or contracts be made in conformity with the policies established by this chapter and administrative procedures as approved by the General Manager. The Purchasing Manager may also rescind such authorization with written notice to the department concerned.

## 3050.6 Award authority.

- 3050.6.1 If the amount of any purchase or contract for operation and maintenance of the District's facilities exceeds \$100,000, the purchase or contract shall be awarded by the Board of Directors. If the amount of any purchase or contract for operation and maintenance of the District's facilities is less than \$100,000 and is included in the Board authorized annual budget, the purchase or contract shall be awarded by the General Manager or designee.
- **3050.6.2** Except as specifically provided in this chapter or by ordinance or resolution now or in the future, the District is not bound by any contract unless the same shall be in writing and signed by the General Manager, after Board approval, or by such other officer of the District as authorized by ordinance, resolution, or action of the Board.
- **3050.6.3** No purchase by any person other than the above shall be binding upon the District or constitute a lawful charge against any District funds.
- 3050.6.4 Modifications to contracts or purchase orders which represent no change in the scope or character of material or services provided in the original contract or purchase order may be approved by the General Manager or designee if the dollar value of the modification is within their award authority.

## 3050.7 Competitive procurement process.

- **3050.7.1** All purchases of and contracts for supplies, material, equipment and services, shall be based, wherever possible, on a competitive procurement process, as described in this chapter.
- **3050.7.2** It shall be the responsibility of the Purchasing Manager to evaluate each purchase and to initiate the appropriate method of purchase which will be most cost effective for the District.
- 3050.7.3 Emergency purchases and contracts for supplies, material, equipment or services may be made without using a competitive procurement process when the purchase or contract for the item or items is immediately necessary for the continued operation of a department or for the preservation of life and property, or when such purchase is required for the health, safety, and welfare of the people or for the protection of property, provided that there is a present, immediate, and existing emergency. Determination and declaration that such an emergency exists shall be made at the same level of authority as set forth in Section 3050.6 of this chapter.
- 3050.7.4 If limitations on the source of supply, necessary restrictions in specifications, necessary standardization, quality considerations, or other valid reasons for waiving a competitive procurement process appear, then purchases may be made without recourse to the competitive procurement process provisions of this chapter. Approval of waiver of a competitive procurement process shall be given by the General Manager or his designee.

### 3050.8 Standard purchase procedure.

All purchases for goods and services shall be made in accordance with the standard purchase procedures unless the General Manager or designee determines it is in the best interest of the District to use the formal purchase procedure. Award shall be made to the lowest responsive and responsible bidder through request for quotations, or to the offeror whose proposal is determined to be the most advantageous to the District through request for proposals following procedures promulgated by the Purchasing Manager and approved by the General Manager.

**3050.9 Formal purchase procedure**. Formal purchase procedures are competitive sealed bidding or competitive sealed proposals as provided for in purchasing procedures promulgated by the Purchasing Manager and approved by the General Manager.

**3050.10 Cooperative purchasing programs.** Where advantageous to the District and to the extent consistent with state law, purchases of supplies, material, equipment or services made under a cooperative purchasing program, utilizing purchasing agreements maintained by the state, county, or other public agencies are exempt from the requirements of this chapter. To the extent possible, cooperative purchases joined will be competitively awarded, and documentation as to the advantage of the cooperative purchase will be retained.

**3050.11 Professional services.** Contracts for professional services may be negotiated by the District based on the vendor's demonstrated competence and professional qualifications for the service required. Whenever possible, quotes should be obtained from at least three sources using the request for quote or the request for proposal process. Vendor selection, without obtaining three quotes, shall require justification to the Purchasing Manager, except in the case of contracts for specialized legal services.

### 3050.12 Authority to resolve protested solicitations and awards.

- **3050.12.1** Right to Protest. Any person or entity that submits a quote, proposal or bid for a contract or purchase order and who objects to the award of that contract or purchase order may protest to the Purchasing Manager within ten (10) business days of the award announcement.
- **3050.12.2** Authority to Resolve Protests. The Purchasing Manager shall have authority, prior to award, to settle and resolve a protest.
- 3050.12.3 Decision Process. If the protest is not resolved by mutual agreement, the Purchasing Manager shall issue a decision in writing, stating the decision and facts supporting the decision and informing the protestant of its right to appeal the decision first to the General Manager or designee, and if resolution is not reached, then to the Board of Directors in accordance with Administrative Handbook Policy No. 1030, *Public Complaints*, which provides that such an appeal must be filed within ten (10) business days of receiving the General Manager or designee's decision. A copy of the decision shall be mailed or otherwise furnished to the protesting bidder. Unless a timely appeal is filed, the Purchasing Manager's decision shall be final.

POLICY TITLE: Environmentally Preferable Purchasing

POLICY NUMBER: 3065 PROCEDURE: N/A

DATE ADOPTED: May 10, 2006

**Purpose**. The Delta Diablo Sanitation District (District) intends to serve as a model for environmental leadership by conserving resources such as water, raw materials, and energy. By incorporating environmental considerations into purchasing procedures, the District can reduce its burden on the environment while remaining fiscally responsible. Environmental factors that should be considered include, but are not limited to, toxicity, energy use, greenhouse gas impacts, disposal options, recycled content, and waste reduction.

**Definition**. Environmentally preferable means products or services that have a lesser or reduced effect on human health and the environment when compared with competing products or services that serve the same purpose.

**Policy**. The District's Environmentally Preferable Purchasing (EPP) Policy is based on the following guiding principles:

Environmental Excellence: The District shall consistently meet or exceed all regulatory standards and comply with environmental legislation.

Environmental Responsibility: The District shall contribute to long term preservation and enhancement of the environment.

Environmental Progress: The District shall continuously improve its environmental performance.

**Goal**. It is the goal of the District to move its operations toward environmental sustainability by minimizing waste and maximizing efficiency. The District's Purchasing Manager and/or his/her designee will:

Ensure that contracting procedures do not discriminate against reusable, recycled, or environmentally preferable products without justification

Evaluate environmentally preferable products to determine the extent to which they may be used by the District and its contractors

Review and revise contracting procedures to maximize the specification of designated environmentally preferable products where practicable

Facilitate data collection on purchases of designated environmentally preferable products by the agencies and its contractors

**Objectives**. The Delta Diablo Sanitation District Environmentally Preferable Purchasing Policy has the following objectives:

Ensure to the extent practicable, all printing and copy paper products shall consist of a minimum of 30% post-consumer recycled fiber.

Ensure that all contractors shall submit requested documents to the District on recycled paper. This shall include, but not be limited to, drafts, reports, bids, and training materials.

The District shall engage in the practice of two-sided copies for all memos and mailings.

All business cards, letterhead stationary, envelopes, business forms and documents shall be printed on recycled paper. If sufficient documentation and certification is available, reasonable efforts shall be undertaken to specifically indicate the percentage of recycled post-consumer content.

Any RFPs or bids for services request by the District will include a statement that the District prefers working with businesses that adhere to our environmental principles.

All departments shall ensure that they and their contractors/consultants use double sided copying.

Purchased or leased equipment, including photocopiers, computers, printers, lighting systems, HVAC, kitchen appliances, and energy management systems must meet US Environmental Protection Agency (EPA) or Department of Energy (DOE) energy efficiency standards. Where applicable, the energy efficiency function shall remain enabled on all energy efficient equipment.

**Reporting**. District staff shall prepare and deliver to the Board periodic reports on the progress of efforts related to the EPP Policy.

**Performance, Price, and Availability**. Nothing contained in this policy shall be construed as requiring a department or contractor to procure products that do not perform adequately for their intended use, exclude adequate competition, or are not available at a reasonable price in a reasonable period of time.

**Fiscal Impact**. It is currently estimated that the cost to implement this policy will be minimal and primarily include staff time to meet the goals and objectives the policy. Cost savings may be realized in the waste minimization and energy efficiency objectives of the policy.

POLICY TITLE: Surplus POLICY NUMBER: 3070 PROCEDURE: 2000-3

DATE ADOPTED: January 14, 2009

**3070.1** The purpose of this policy is to provide an auditable process for the disposal of surplus District personal property.

**3070.2** The General Manager, or his/her designee, is authorized to approve property items deemed unsuitable or unnecessary for District purposes as surplus. Such assets shall be disposed of in a manner which is in the best interest of the District, pursuant to procedures approved by the General Manager. The goal is to maximize surplus revenues net of staff time and other processing costs while disposing of surplus items in a manner that meets all statutes and regulations and reflects a high level of environmental stewardship.

**3070.3** An annual report will be provided to the Board of Directors listing all assets that were surpluses during the prior fiscal year, the method of disposal and the amount received (if any) for each item.

POLICY TITLE: DEBT MANAGEMENT AND CONTINUING DISCLOSURE

POLICY NUMBER: 3075 PROCEDURE: N/A

DATE APPROVED: November 13, 2019

**3075.1 Purposes and General Provisions.** The Government Finance Officers Association (GFOA) recommends that state and local governments adopt comprehensive written debt management policies as a best management practice to improve the quality of decisions, articulate policy goals, provide guidelines for the structure of debt issuance, and demonstrate a commitment to long-term capital financial planning. Additionally, Government Code Section 8855(i) requires public agency issuers of debt to adopt comprehensive written debt management policies. This Debt Management and Continuing Disclosure Policy (Debt Policy) is intended to comply with Government Code Section 8855(i). The purpose of this Debt Policy is to organize and formalize debt issuance and management related policies and procedures for Delta Diablo. This Debt Policy governs all debt issuances by the District and by the Delta Diablo Integrated Financing Corporation. Except where any provision of this Debt Policy refers separately to the IFC, each use of the term "District" in this Debt Policy means the District and the IFC.

State and federal laws and regulations govern the District's activities under this Debt Policy. In its implementation of this Debt Policy, the District must comply with all applicable state and federal laws and regulations, including but not limited to laws and regulations limiting the types of debt the District may issue and how that debt may be issued, and any applicable appropriations limits and debt limits. Those state and federal laws and regulations may limit the application of this Debt Policy. If any provision of this Debt Policy conflicts with any state or federal law or regulation, either (a) if feasible, the conflicting provision of this Debt Policy shall be modified to be compliant with the applicable conflicting state or federal law or regulation, or (b) if the conflicting provision of this Debt Policy cannot be so modified, it shall not be implemented by District staff.

- **3075.2 Objectives.** The primary objectives of the District's debt and financing related activities are the following:
  - **3075.2.1** Maintain cost-effective access to public and private capital markets through prudent fiscal management policies and practices;
  - **3075.2.2** Specify parameters related to the prudent use of debt in the context of the District's rates and financial planning;
  - **3075.2.3** Ensure debt proceeds are expenditures for permissible uses as defined in this policy, and in accordance with bond covenants and other applicable requirements;
  - **3075.2.4** Minimize debt service commitments through effective planning and cash management;

- **3075.2.5** Ensure the District is compliant with all applicable federal and state securities laws;
- **3075.2.6** Protect the District's creditworthiness and achieve the highest practical credit ratings; and,
- **3075.2.7** Maintain the District's sound financial position.
- **3075.3 Scope and Delegation of Authority.** This Debt Policy will govern the issuance and management of all debt issued by the District, including the selection and management of related financial and advisory services and products, and the investment of bond proceeds, all in accordance with state and federal laws and regulations.

The District's Board of Directors retains authority to modify, repeal, or replace this Debt Policy. Responsibility for implementation of the Debt Policy, and day-to-day responsibility for structuring, implementing, and managing the District's debt and finance program, will reside with the General Manager or his/her designee. The General Manager may develop procedures consistent with this Debt Policy to direct the implementation of this Debt Policy by District staff. The Board's adoption of the District's Annual Budget and Capital Improvement Program (CIP), or review of the financial plan, does not constitute authorization for debt issuance for any capital projects. This Debt Policy requires that the Board of Directors specifically authorize each debt financing in accordance with all applicable state and federal laws and regulations.

The Board of Directors recognizes that changes in the public and private capital markets, District programs, and other unforeseen circumstances may, from time to time, produce situations that are not covered by the Debt Policy and will require modifications or exceptions to achieve policy goals. In these cases, the Board of Directors may consider modifying this Debt Policy to provide District staff with flexibility to respond to changed circumstances, while ensuring this policy remains compliant with state and federal laws and regulations.

## 3075.4 Roles and Responsibilities

- **3075.4.1** General Manager or his/her designee Provides oversight of debt program and prepares recommendations on debt to the Board of Directors.
- **3075.4.2** Executive Director of the IFC Provides oversight of debt program and prepares recommendations on debt to the Board of Directors.
- **3075.4.3** Business Services Director Has primary responsibility for implementing the General Manager's direction on debt issuance recommendations, financing transaction execution, oversight of bond proceeds expenditures, and ongoing debt management.
- **3075.4.4** Board of Directors Sets debt policy and authorizes individual transactions.

- **3075.5 Ethics and Conflicts of Interest.** Members of the Board of Directors and District staff members who have roles and responsibilities under this Policy: (a) will not engage in any personal business activities that could conflict with proper and lawful execution of securing capital financing, (b) will comply with the District's Conflict of Interest Code, as may be updated from time to time; and (c) will comply with all other applicable state and federal conflict of interest laws and regulations.
- **3075.6 Integration with Other Financial Policies and Documents.** The District is committed to long-term capital and financial planning, maintaining appropriate reserve levels, and employing prudent practices in governance, management, and budget administration. Policies related to these topics are adopted separately but affect this Debt Policy. If debt service is a component of proposed new or increased fees or charges (e.g., Sewer Service Charges), at the time the Board of Directors is asked to approve those new or increased fees or charges, the Board of Directors will be presented with financial information in support of the proposed fees or charges, including but not limited to the District budget, any relevant provisions of the CIP, and the terms of any debt service repaid by the fees or charges.
- **3075.7 Standards for Use of Debt Financing.** In financial planning, the District will evaluate the use of various alternatives including, but not limited to, current year funding of capital projects through rates, various forms of debt financing, use of reserves, and inter-fund loans and transfers. The District will utilize the most advantageous financing alternative and balance the goals of long-term cost minimization, risk exposure, and compliance with generally accepted rate-setting principles. The District's debt management program will consider debt issuance where public policy, equity (including intergenerational equity), generally-accepted rate-setting principles, economic efficiency, and compliance with long-term financial planning parameters that favor financing over cash funding.
  - 3075.7.1 Use and Timing of Debt. The District will integrate its debt issuances with the goals of its CIP by timing the issuance of debt to ensure that projects are planned when needed in furtherance of the District's public purposes (as articulated in, inter alia, the District's mission, vision, and goals) and are consistent with the District's budget, any applicable debt or appropriations limits, and other financial information the General Manager or Business Services Director deems relevant. When the Board of Directors is asked to approve new or increased fees or charges (e.g., Sewer Service Charges), the Board of Directors will be provided all legally-required financial information in support of the new or increased fees or charges, and additional financial information the General Manager or Business Services Director deems relevant.
    - **3075.7.1.1** All capital projects in the CIP are eligible to use debt financing, so long as the minimum revenues are generated as described in Section 3075.7.1.

Debt financing will be used to finance eligible capital projects, including the acquisition, construction, or rehabilitation of capital facilities, when funding requirements cannot be met with current

revenues, cash reserves or interfund loans and/or transfers or the use of such funds would be contrary to rate-setting principles. The proceeds derived from long-term borrowing will not be considered appropriate for any recurring purpose such as current operating and maintenance expenditures.

With respect to debt repayment and amortization, the debt repayment period will be structured so that the weighted average maturity of the debt does not exceed 100% of the expected average useful life of the project being financed.

- 3075.7.2 Credit Quality. All District debt management activities for new debt issuances will be conducted in a manner conducive to receiving the highest credit ratings possible consistent with the District's debt management objectives and legal terms and covenants of outstanding debt obligations. As debt service coverage is a key ratings consideration, the District shall target a debt service coverage ratio of at least 1.75 for financial planning and rate-setting purposes.
- 3075.7.3 Ongoing Debt Administration and Internal Controls. The District will maintain all debt-related records according to the District's Retention Policy or debt financing documents, whichever retention timeline is longer. The District will maintain internal controls to ensure compliance with the Debt Policy (including use of bond proceeds for purposes specified in the applicable Bond Official Statements and in compliance with this debt policy), all debt covenants, and any applicable requirements of federal and state law, including but not limited to the following: initial bond disclosure, continuing disclosure, tax-exemption, post-issuance compliance, investment of bond proceeds (including, for example, any continuing disclosure obligations under Securities and Exchange Commission (SEC) Rule 15c2-12, and tax covenants, and related federal tax compliance requirements such as arbitrage restrictions and rebate requirements), and annual transparency reporting to California Debt and Investment Advisory Commission.
- 3075.7.4 Rebate Policy and System. The District will develop a system of reporting interest earnings that relates to and complies with Internal Revenue Code requirements relating to rebate, yield limits, and arbitrage. The District will accurately account for all interest earnings in debt-related funds to ensure that the District is compliant with all debt covenants and with state and federal laws. The District will invest funds in accordance with the investment parameters set forth in each respective bond indenture, and as permitted by the District's Investment of District Funds (Policy No. 3020).
- **3075.8 Financing Criteria.** When staff intends to recommend that the District incur indebtedness, or when requested by the Board of Directors, the General Manager will provide a report to the Board that, among other things:
  - **3075.8.1** Describes the intended use of the financing proceeds (i.e., funding for new projects or to refund existing bonds);

- **3075.8.2** Recommends a specific debt type to include duration, type, interest rate characteristics, call features, credit enhancement, or financial derivatives to be used in the transaction:
- **3075.8.3** Presents the impact of the bonds on the District's forecasted rates based on the anticipated maturity schedule; and,
- **3075.8.4** For refunding transactions, includes a comprehensive report on the debt to be redeemed, the replacement debt, and the anticipated benefits of the transaction shall be provided.
- **3075.9 Terms and Conditions of Debt.** The Board of Directors will approve all terms and conditions relating to the issuance of debt, and will approve the control, management, and investment all debt proceeds. The proposed debt terms, coupon structure, debt service structure, redemption features, any use of capitalized interest, and lien structure must be approved by the Board of Directors.
- **3075.10 Types of Debt.** Subject to the approval of the Board of Directors in accordance with applicable state and federal laws and regulations, the following types of debt are allowable under this Debt Policy:
  - State Revolving Fund loans
  - California Infrastructure and Economic Development Bank loans
  - Revenue bonds
  - Lease revenue bonds and certificates of participation
  - Commercial paper
  - General obligation bonds
  - Land-secured financings, such as special tax revenue bonds issued under the Mello-Roos Community Facilities Act of 1982, as amended, and limited obligation bonds issued under applicable assessment statutes
  - Refunding Obligations
  - Bond or grant anticipation notes
  - Tax and revenue anticipation notes
  - Federal loans
  - Lines of credit

**3075.11 Derivatives.** The District will not use municipal derivative products in connection with its borrowing needs.

**3075.12 Credit Enhancements**. The District may consider the use of credit enhancement on a case-by-case basis, evaluating the economic benefit versus cost for each case. Only when a clearly demonstrable savings or other measurable advantages can be shown will the Board of Directors consider authorizing the enhancement.

**3075.13 Refunding Outstanding Debt.** Refundings are important debt management strategies for the District. Refundings are commonly used to lower future debt service costs but can also be used to change existing legal terms/covenants or restructure debt service. The District will periodically evaluate outstanding bond issues for refunding opportunities and will bring to the attention of the Board those opportunities that are in the District's interest. Reports to the Board on potential refunding shall describe

anticipated savings and the structure of refunding and refunded debt, and any refunding transaction executed will be followed with a report on actual savings. Unless necessary or beneficial to do so, the District's refundings will not extend the final maturity of the debt being refunded.

There are two types of refundings: current refundings and advance refundings. These two refunding types differ by the timing in which they occur.

Current Refunding. A current refunding is one in which the refinancing is closed within 90 days of the date on which the refunded debt is redeemed. In most circumstances, the District's Board of Directors will set minimum Present Value (PV) Savings threshold of 3% of refunded par for a current refunding.

Advance Refunding. An advance refunding is one in which the refinancing is closed more than 90 days prior to the date on which the refunded debt is redeemed. In most circumstances, the District's Board of Directors will set a minimum PV Savings threshold of 5% of refunded par for an advanced refunding. Lower savings thresholds for both current and advance refundings may be justified in certain circumstances. In those situations, the Business Services Director, in consultation with the District's financial advisor, will recommend an appropriate action by the Board of Directors.

**3075.14 Methods of Issuance.** District bonds may be sold by way of a competitive sale, negotiated sale, or private placement. A recommendation regarding the proposed use method will be prepared by the Business Services Director and General Manager, or his/her designee, and provided to the Board of Directors at the time the Board of Directors is asked to consider approval a proposed bond issuance.

The District will consider the following factors when determining the appropriate method of sale:

**3075.14.1Competitive Sale.** In a competitive sale, the District's bonds will be awarded to the bidder providing the lowest true interest cost as long as the bid adheres to the requirements set forth in the official notice of sale. Conditions under which a competitive sale would be preferred are as follows:

- Bond prices are stable and/or demand is strong
- Market timing and interest rate sensitivity are not critical to the pricing
- There are no complex explanations required during marketing regarding the District's projects, media coverage, political structure, political support, funding, or credit quality
- The bond type and structure are conventional
- Manageable transaction size
- The bonds carry strong credit ratings
- Issuer is well known to investors

**3075.14.2Negotiated Sale.** The District recognizes that some securities are best sold through negotiation under the following conditions:

- Bond prices are volatile
- Demand is weak or supply of competing bonds is high
- Market timing is important, such as for refundings

- The bonds will carry lower credit ratings or are not rated
- Issuer is not well known to investors
- The bond type and/or structural features are unusual, such as for a forward delivery bond sale, issuance of variable rate bonds, or where there is the use of derivative products
- Bond insurance is not available
- Early structuring and market participation by underwriters are desired
- The par amount for the transaction is significantly larger than normal
- Demand for the bonds by retail investors is expected to be high
- 3075.14.3Private Placement. If authorized by law, the District may elect to privately place its debt under certain conditions. Such placement will only be considered where a cost savings can be achieved by the District relative to other methods of debt issuance, or to enable the financing to be completed within a shorter timeframe. Private placements will include not only direct placements with investors or lenders, but also state and federal loan programs.

#### 3075.15 Market Relationships

- **3075.15.1Rating Agencies and Investors.** The General Manager and Business Services Director will be responsible for maintaining the District's relationships with rating agencies, which will typically include two or more of the nationally-recognized statistical rating agencies.
- **3075.15.2Board Communication.** The General Manager will make available to the Board any ratings report or other relevant feedback provided from rating agencies and/or investors regarding the District's financial strengths and weaknesses and recommendations for addressing any weaknesses.
- 3075.15.3Continuing Disclosure. The District will remain in compliance with SEC Rule 15c2-12, which addresses continuing disclosure obligations. The District will also comply with state reporting requirements as specified in Senate Bill (SB) 1029, which requires initial and ongoing debt reporting requirements for California public agencies.
- **3075.15.4Rebate Reporting.** The use and investment of bond proceeds shall be monitored to ensure compliance with arbitrage restrictions.
- **3075.15.5Other Jurisdictions.** From time to time, the District may issue bonds to fund projects that provide a benefit to other public entities that the District serves. The District will conduct such analyses as deemed necessary to assure adequate cost recovery for such funding and mitigate risks to the District (including consideration of the use of limited bonding capacity).

#### 3075.16 Consultants

**3075.16.1Selection of Financing Team Members.** The Business Services Director will make recommendations for all financing team members, and the Board of Directors providing final approval. Financing team members may include a financial advisor, bond counsel, disclosure counsel (which may be the

- same firm as bond counsel), and underwriter. In the event of a competitive bond sale, the District's debt will be offered to the underwriter providing the most cost-advantageous proposal to the District, as determined by the Board of Directors.
- 3075.16.2Financial Advisor. The District may utilize a financial advisor to assist in its debt issuance and debt administration processes as is deemed prudent and necessary by the Board of Directors and in compliance with applicable Municipal Securities Rulemaking Board (MSRB) regulations. The District's financial advisor should be independent and not provide underwriting services to ensure they are free of real or perceived conflicts of interest.
- 3075.16.3Bond Counsel. District debt will include a written opinion by legal bond counsel affirming that the District is authorized to issue the proposed debt, and that the District has met all constitutional and statutory requirements necessary for issuance and a determination of the proposed debt's federal income tax status. The approving opinion and other documents relating to the issuance of debt will be prepared by bond counsel with extensive experience in public finance and tax issues. Bond counsel will be retained by the Board of Directors.
- **3075.16.4Disclosure Counsel.** The District may utilize a separate law firm to serve as disclosure counsel whenever the Board of Directors deems necessary. If cost effective, the Board of Directors may retain the same firm to serve both as bond counsel and as disclosure counsel.
- **3075.16.5Underwriter.** The District's Board of Directors will have the right to select a senior manager for a proposed negotiated sale, as well as co-managers and selling group members, as appropriate.
- 3075.16.6Conflict of Interest Disclosure by Financing Team Members. All financing team members will be required to provide full and complete disclosures relative to agreements with other financing team members and outside parties. The extent of each disclosure may vary depending on the nature of the transaction. However, in general terms, no agreements will be permitted that could compromise the firm's ability to provide independent advice that is solely in the District's interests (to the extent the firm's role involves a duty to do so) or which could reasonably be perceived as a conflict of interest.
- 3075.17 Initial and Continuing Disclosure Compliance
  - 3075.17.1Disclosure Coordinator and Overall Requirements for Initial and Continuing Disclosure

The Business Services Director or his/her designee will be the disclosure coordinator of the District (Disclosure Coordinator). The Disclosure Coordinator will perform the following functions:

**3075.17.1.1** Ensure that any Official Statement meets appropriate standards and is approved by the Board of Directors, as required.

- 3075.17.1.2 Ensure that initial and continuing disclosure obligations undertaken by the District related to each debt issuance are met, including State of California requirements, and MSRB requirements that the District commits to undertake in the Continuing Disclosure Certificate or Agreement over the life of the bonds to investors.
- **3075.17.1.2.1** Initial Disclosure requirements include preparation of the Bond Official statement and reports on the issuance to the California Debt and Investment Advisory Commission (CDIAC).
- **3075.17.1.2.2** Ongoing disclosure requirements include annual reports with the MSRB Electronic Municipal Market Access (EMMA) system and the CDIAC.
- **3075.18 Exceptions.** In the event there are any deviations or exceptions from the Debt Policy when a certain bond issue is structured, those exceptions will be discussed in the staff report at the time that the bond proposal is presented to the Board of Directors for its consideration.
- **3075.19 Policy Review.** Any proposed changes to this Debt Policy must be approved by the Board of Directors.

### Glossary

#### **Accrual Basis of Accounting**

The basis of accounting under which transactions are recognized when they occur, regardless of the timing of related cash flows. An example of accrual basis occurs when an invoice is sent out for services: a receivable is booked and revenue is recorded even though no cash has been received at the time the invoice is mailed to the customer. (See Cash Basis of Accounting and Modified Accrual Basis of Accounting.)

#### Ad Valorem Tax

Are Property Taxes collected on property tax bills and represent 1% of the assessed value of the property. The ad valorem property tax paid for a particular parcel is allocated to several agencies for a variety of purposes. As a special district, the district is allocated a portion of these taxes.

#### Adopted Budget

A balanced financial plan for a specific period authorized by the Board for expenditure or obligation.

#### **Amended Budget**

An adopted balanced financial plan reflecting budgetary transfers that occurred since adoption of the budget. The total budget amount must stay within the Board-approved appropriation limit.

#### Amortization

The action or process of gradually writing off the initial cost of an asset, the action or process of reducing or paying off a debt with regular payments, or a period in which debt is reduced or paid off by regular payments.

# Annual Comprehensive Financial Report (ACFR)

The ACFR is prepared at the close of each fiscal year to show the actual audited condition of Delta Diablo's funds and serves as the official public record of Delta Diablo's financial status and activities.

#### **Arbitrage**

Borrowing in one market (such as bonds) at one interest rate and investing in another market (such as certificates of deposit) at a higher interest rate. Such activities are highly restricted by the federal government, and any excess interest earned in this manner is not tax-exempt and is subject to rebate to the Federal Government.

**Asset** An economic resource owned by the entity that is

expected to benefit future operations. Examples of assets are cash, investments, receivables, and

capital or fixed assets.

Board of Directors The three public officials elected to represent Delta

Diablo's service area. Also known as the Board.

**Bonds** A written promise to pay a sum of money (principal

or face value) at a future date (maturity date) along with a periodic interest amount paid at a specified percentage of the principal (interest rate). Bonds are typically used to finance long-term capital improvements. Debt service payments are made to

repay the bond holders.

**Budget**A plan of financial operation, embodying an estimate of proposed expenditures for a given

period (typically a fiscal year) and the proposed means of financing them (revenue estimates)

means of financing them (revenue estimates).

Capacity Fee Also called CFCC, this is a charge paid at the time of connection to compensate Delta Diablo for

capital facilities that provide wastewater treatment (i.e., interceptors, primary and secondary treatment facilities) to new connections. A fee charged when new or additional Equivalents Residential Unit

(ERU) connect to the sewer to contribute their fair

share of service and facility costs.

Capital Assets Land, improvements to land, easements, furniture

& fixtures, buildings, building improvements, vehicles, machinery, equipment, infrastructure, and all other tangible or intangible assets that are used in operations and that have initial useful lives

extending beyond a single reporting period.

A financial plan for providing the purchase,

construction, or rehabilitation of fixed assets such as equipment, facilities, and systems. The capital budget is usually enacted as a part of the complete

budget is usually enacted as a part of the complete annual budget, which includes both operating and capital outlays. The capital budget should be based on a longer-term capital improvement program

(CIP).

Capital Budget

#### **Capital Expenditures**

Expenditures related to the purchase or construction of furniture & fixtures, buildings, machinery and equipment, building structures, that have a useful life greater than one year and a cost greater than \$5,000. All costs associated with purchase or construction should be considered, including ancillary charges, professional fees, and legal costs directly attributable to asset acquisition.

# Capital Improvement Program (CIP)

A plan for capital expenditures to be incurred each year over a fixed period of several future years setting forth each capital project, identifying the expected beginning and ending date for each project, the amount to be expended in each year, and the method of financing those expenditures.

#### Cash Reserves

Easily liquidated cash and investments available to meet operating, capital, self-insurance, and debt service obligations. Reserves may be restricted or unrestricted. The O&M and Capital Funds Available are unrestricted cash reserves, made up of cash and investments.

#### **Commercial Paper**

Commercial paper, in the global financial market, is an unsecured promissory note with a fixed maturity of rarely more than 270 days. In layperson terms, it is like an "IOU" but can be bought and sold because its buyers and sellers have some degree of confidence that it can be successfully redeemed later for cash, based on their assessment of the creditworthiness of the issuing company.

#### **Connection Fees**

See Capacity Fee

#### Contra Costa County Employees' Retirement Association

The retirement association for 16 local agencies in Contra Costa County, including the County itself. CCCERA's retirement benefit structure is based upon the County Employees Retirement Law (CERL) of 1937, commonly referred to as the "37 Act."

#### **Conveyance System**

Pipelines and pumping stations that convey wastewater from customers to the treatment Plant.

#### **Cost of Service Study**

Equitably assigns cost responsibility to customers through rates and charges developed as part of the study.

Credit Rating A rating assigned by a nationally recognized

statistical rating agency, providing an indication to creditors of the ability of Delta Diablo to meet its financial obligations when due. Delta Diablo currently has a credit rating from Standard & Poor's. This good credit rating allows Delta Diablo to borrow at a lower cost than a less favorable

credit rating.

**Debt Policy** A policy adopted by the Board that discusses when

and how bonds and other forms of indebtedness

may be used by Delta Diablo.

**Debt Service** Expenditures for interest and principal repayment

on bonds or other debt.

**Debt Service Coverage** The ratio of net revenues to debt service

requirements, calculated in accordance with bond documents. Delta Diablo's debt policy specifies that Delta Diablo will target a debt service coverage ratio of at least 1.75 for financial planning and rate-

setting purposes.

**Debt-Funded** Expenditures for capital projects which are funded

by bonds, state loans, or other debt.

**Deficit** The excess of expenditures or expenses over

revenues during a single accounting period.

Delta Household Hazardous Waste Collection Facility

(DHHWCF)

The service and facility operated by Delta Diablo providing for the safe disposal of items that, in the absence of this service, could be inappropriately disposed of through the sewer system, risking

pollution of the Bay.

**Department** A major organizational unit with overall managerial

responsibility for functional programs.

**Depreciation** A reduction in the value of an asset with the

passage of time, due in particular to wear and tear.

**District Code** A system of rules, which are compiled and

arranged by a municipal corporation, and are adopted and used to regulate the conduct of its

inhabitants and government.

**Division** A major organizational unit of a department. Most

departments have several divisions, each providing

different services.

**Encumbrance** 

The obligated and unspent portion of a contingent liability established through a purchase order that is chargeable to an account. It ceases to be an encumbrance when it is paid by the recording of an invoice or a reduction of the purchase order's outstanding balance occurs.

**Enterprise Funds** 

In governmental accounting, these are used to account for self-sustaining activities that derive the major portion of their revenue from user fees. Enterprise Fund Accounting is used operations financed and operated in a manner similar to business enterprises, and for which preparation of an income statement is desirable. Delta Diablo uses six enterprise funds to account for separate business-type activities.

Equivalent Residential Unit (ERU)

A measure of sewage volume and strength equivalent to a typical residential household.

**Expenditure** The payment of an obligation from Delta Diablo's

cash amounts.

Fiscal Year The 12-month period that begins on July 1 and

ends on June 30 of the following year.

**Full-Time Equivalent (FTE)** An employee who works full time counts as 1 FTE.

Fund An independent fiscal and accounting entity with a

self-balancing set of accounts, recording cash and/or resources together with all related liabilities, obligations, reserves, and equities which are segregated for the purpose of carrying on specific activities or attaining certain objectives. One type of government fund is an enterprise fund and is the only type of government fund used by Delta Diablo.

Fund Balance (Net Assets)

Assets minus liabilities (also called net assets).

**Funded Position** Authorized position for which the Board has

appropriated funding in a fiscal year.

GASB 45 An accounting requirement published in 2004 by

the Governmental Accounting Standards Board (GASB) that addresses how the accounting and financial reporting for post- employment benefits

other than pensions (OPEB) should be performed. This Statement establishes standards for the measurement, recognition, and display of OPEB expense/expenditures and related liabilities (assets), note disclosures, and, if applicable, required supplementary information (RSI) in the financial reports of state and local governmental employers.

#### **GASB 68**

An accounting requirement of the Governmental Accounting Standards Board effective in 2014 that addresses Accounting and Financial Reporting for Pensions, which revises and establishes new financial reporting requirements for most state and local governments that provide their employees with pension benefits.

#### **General Manager**

The Chief Executive Officer of Delta Diablo, hired by the Board.

### General Obligations (GO) Bonds

When a government pledges its full faith and credit to the repayment of the bonds it issues, those bonds are general obligation (GO) bonds. Sometimes, the term is also used to refer to bonds which are to be repaid from taxes and other general revenues.

# Generally Accepted Accounting Principles (GAAP)

Generally Accepted Accounting Principles are the accounting rules that are required to be followed by organizations in the U.S. These Principles are established by two organizations: The Financial Accounting Standards Board for commercial and not-for-profit entities, and the Governmental Accounting Standards Board for governmental entities in the United States.

#### Goal

The long-term continuing mission of a department, division, or program. Goals define the strategic results to be achieved and therefore indicate the relevance, permanence, scope, and effectiveness of that outcome.

# Government Finance Officers Association (GFOA)

Government Finance Officers Association represents public finance officials throughout the U.S. and Canada; it provides best practice guidance, consulting, networking opportunities, publications, training programs, and recognition programs to its members.

### Governmental Accounting Standards Board (GASB)

Governmental Accounting Standards Board is the body that specifies the accounting rules for governmental agencies in the U.S. The Board issues GASB statements that can require significant changes to an agency's financial reporting.

#### Infrastructure

The tangible physical components that ensure delivery of reliable, high-quality wastewater service now and in the future. Typical components are reservoirs, pumping plants, pipelines, and anaerobic digesters.

#### **Internal Control**

The plan of organization and all other coordinated methods and procedures adopted to safeguard assets; check the operations data; promote operational efficiency, economy, and effectiveness; and encourage adherence to prescribed managerial policies that will accomplish the objectives of the organization.

### Key Performance Indicators (KPI)

Indicators with specific targets that measure how well Delta Diablo is progressing in achieving its goals under the Key Metrics of the Strategic Plan.

#### Liability

A debt of the business; an amount owed to creditors, employees, government bodies, and others; a claim against assets.

## Modified Accrual Basis of Accounting

The accrual basis of accounting adapted to the government fund type under which revenues are recognized when they become both "measurable" and "available to finance expenditures of the current period." Expenditures are generally recognized when the related fund liability is incurred.

#### **Modified Cash Flow Basis**

Income and expense accounting method that records revenue when cash is received and records expenses when cash is paid.

#### **Net Assets**

See Fund Balance.

#### One-Time Revenue

A revenue that cannot reasonably be expected to continue, such as a single-purpose federal grant, an interfund transfer, or use of a reserve. Continual use of one-time revenues to balance the annual budget can indicate that the revenue base is not strong enough to support current service levels.

Operating Appropriation Board-approved funding for operating expenses.

Unspent appropriations do not rollover to the next

fiscal year.

Operating Budget A financial plan to fund ongoing operations costs

incurred to operate Delta Diablo, excluding the building of capital assets, which are included in the

capital budget.

Operating Deficit When current expenditures exceed current

revenues.

**Operating Departments** The units of Delta Diablo that carry out the mission

of the agency: Administration, Business Services, Engineering, and Resource Recovery Services.

Operating Labor The portion of Delta Diablo's labor costs supporting

day-to-day operations.

Other Post- Employment

Benefits (OPEB)

In addition to pensions, many state and local governmental employers provide other postemployment benefits (OPEB) as part of the total compensation offered to attract and retain the services of qualified employees. OPEB includes post-employment healthcare, as well as other forms of post-employment benefits (e.g., life insurance) when provided separately from a

pension plan.

Pay as You Go A term used to describe paying expenses as they

are incurred, as opposed to pre-paying, prefunding, or setting money aside for future

expenses. Used primarily to refer to the strategy of

paying for capital projects.

Performance Measures Specific quantitative measures of work performed

within an activity or program (e.g., total miles of pipes cleaned). Also, a specific quantitative measure of results obtained through a program or activity (e.g., reduced incidence of vandalism due

to a new street lighting program).

**Program** Broadly defined group of related reference projects

combined to facilitate planning and decision

making.

**Project** Project level identified in the CIP comprised of a

set of tasks that can be carried out independently but require coordination with other projects to

ensure overall program success.

Proposed Budget The recommended balanced financial plan for a

specific period of time submitted for consideration to the Board prior to the start of the Proposition 218

notification process.

**Proprietary Fund** Proprietary funds are used to account for a

government's ongoing organizations and activities that are similar to businesses found in the private sector. These funds are considered self-supporting in that the services rendered by them are generally

financed through user charges or on a cost

reimbursement basis.

Public Employees' Pension Reform Act (PEPRA)

California's Public Employees' Pension Reform Act established a new less costly retirement tier for employees newly hired or which did not have prior service with a reciprocal retirement system prior to

January 1, 2013.

Rate (or Cash) Funded

**Expenditures** 

Annual operations and maintenance expenses as well as the portion of the capital program that are

funded from current revenues.

Rates Charges for services to customers that cover the

costs of such services while allowing Delta Diablo

to remain reserve neutral.

**Regular Position** Full-time, civil service position.

**Reserve Policy** A document outlining minimum reserve thresholds,

identifying current and potential reserves, and explaining what reserves are, or will be used for.

**Reserves** See Cash Reserves.

**Restricted Reserves**Monies that, by action of the Board, State Law, or

Bond Covenants, are required to be spent on specific programs or held for specified purposes.

**Restricted Revenue**Monies that are legally earmarked for a specific

use, as may be required by state law, bond covenants, or grant requirements. For instance, capacity fees must be used within the Sewer Construction Fund; the revenue cannot be

transferred to O&M.

**Revenue** Monies received from rates, charges, and other

sources. Revenues are used to pay for

expenditures.

**Revenue Bonds**Bonds (instruments and indebtedness) issued by

the public sector to finance a facility or equipment purchase, which, unlike general obligation bonds, are not backed by the full faith and credit of the government. Instead, their revenues are generated from the facility or equipment that they finance. Because they are state or local government bonds, their interest earnings are typically tax-exempt

under the Internal Revenue Code.

**Revenue-Funded Capital** Expenditures on capital projects which are funded

by revenues of Delta Diablo rather than by debt,

grants, or other funds.

**Service Area** The cities and areas served by Delta Diablo.

including Antioch, Pittsburg and Bay point in Contra

Costa County.

Statement of Net Assets (Balance Sheet prior to GASB

34)

A statement reporting the present financial position of an entity by disclosing the value of its assets, liabilities, and equities as of a specified date.

Assets minus liabilities equal fund balance (also

called Net Assets).

Strategic Plan The document that provides a blueprint for how

Delta Diablo will respond to future challenges and changing priorities. It outlines specific goals, strategies, and objectives to guide Delta Diablo and

establishes criteria to measure progress.

**Strategy** Highest level of capital improvement activities,

generally a grouping of related programs.

Represents key capital objectives as defined in the Mission Statement, Strategic Plan, and Board

policies and directives.

Unfunded Actuarial Accrued

Liability (UAAL)

The difference between the actuarial accrued liability and the actuarial value of assets accumulated to finance that obligation. This is a term used in connection with pension plans or commitments to provide other post-employment

benefits (OPEB) to employees.

### **Unfunded Liability**

Liability that has been incurred during the current or a prior year, that does not have to be paid until a future year, and for which reserves have not been set aside. This is similar to a long-term debt in that it represents a legal commitment to pay at some time in the future.

### **Working Capital**

The capital of a business which is used in its dayto-day trading operations, calculated as the current assets minus the current liabilities.

### **List of Acronyms**

**ADC** Actuarial Determined Contribution

**AMP** Asset Management Program

AT Advanced Treatment

**BACC** Bay Area Chemical Consortium

**CA** Capital Asset

**CAR** Capital Asset Replacement Fund

**CBS** Contributed Benefit Savings

**CCCERA** Contra Costa County Retirees' Association

**CFCC** Capital Facilities Capacity Charges

**CIP** Capital Improvement Program

**ECBP** East County Bioenergy Project

**ERP** Enterprise Resource Planning

**ERU** Equivalent Residential Unit

**HHW** Household Hazardous Waste

**IFC** Delta Diablo Integrated Finance Corporation

MGD Million Gallons per Day

NPDES National Pollution Discharge Elimination System

**OPEB** Other Post-Employment Benefits

PARS Public Agency Retirement Services

**PEMHCA** Public Employees Medical & Hospital Care Act

**RRFMP** Resource Recovery Facility Master Plan

**RWF** Recycled Water Facility

**SCADA** Supervisory Control and Data Acquisition

**SSC** Sewer Service Charge

**SWRCB** State Water Resources Control Board

**WWTP** Wastewater Treatment Plant